

Report for Distribution dated Sep 16, 2022



Global Corporate Trust http://pivot.usbank.com/





September 2022

Canterbury Finance No.4 PLC

Analyst	Ryan Thrussell ryan.thrussell@usbank.com 44.207.330.2108	U.S. Bank Global Corporate Trust Address	5th Floo 125 Old Broad Stree London, EC2N 1AF
Distribution Date	16-Sep-22	U.S. Bank Global Corporate Trust Website	https://pivot.usbank.com
General Information	1	Content	
Interest Payment Date:	16-Sep-22	Deal Summary Deal Performance Summary - Last 4 IPD	2 3
Prior Interest Payment Date:	16-Aug-22	Collateral Performance Graphs Delinquencies Graphs	4 5
Next Interest Payment Date:	17-Oct-22	Deal Counterparties Note Distribution Detail	6 7
Distribution Count:	14	Note Interest Reconciliation - Accrual Note Interest Reconciliation - Deferred	8 9
Closing Date:	6-Jul-21	Note Principal Reconciliation Residual Certificates	10 11
Final Maturity Date:	16-May-58	Ratings Information Cash Reconciliation	12 13
Interest Determination Date:	16-Sep-22	Other Required Information Mortgage Principal Analysis	14 15
Next Interest Determination Date:	17-Oct-22	Principal Deficiency Ledger Reserve Fund Ledger	16 17
Index:	Compounded Daily SONIA	Reserve Funds and Principal Allocation Swap Transaction Details	18 19
Currency:	GBP (£)	Triggers Portfolio Performance Collateral Report	20-21 22-23 24-25 26
		Prepayment Rate (CPR) Priority of Payments Portfolio Analysis	27-33 34-43





Monthly Investor Report

September 2022

					Deal Summary					
Notes	Original Principal Balance	Credit Enhancement on Closing		RS Initial ings	Outstanding Principal Balance	Pool Factor	Current Credit Enhancement		S Current ngs	Fitch/DBRS Watch
Class A1 Notes	896,359,000.00	17.75%	AAA	AAA	591,878,980.07	0.660315	21.37%		AAA	
Class A2 Notes	533,546,000.00	17.75%	AAA	AAA	533,546,000.00	1.000000	21.37%	AAA	AAA	
Class B Notes	68,294,000.00	13.75%	AA	AA	68,294,000.00	1.000000	16.50%	AAA	AA	
Class C Notes	72,562,000.00	9.50%	А	A(low)	72,562,000.00	1.000000	11.33%	A+	A(low)	
Class D Notes	46,953,000.00	6.75%	BBB+	BBB	46,953,000.00	1.000000	7.98%	A+	BBB	
Class E Notes	42,684,000.00	4.25%	BB+	BB	42,684,000.00	1.000000	4.94%	BBB+	BB	
Class F Notes	46,953,000.00	1.50%	BB+	BB	46,953,000.00	1.000000	1.60%	BB+	BB	
Class X Notes	68,294,000.00	0.00%	BB+	В	19,762,263.43	0.289370	0.00%	BB+	В	

Total

1,775,645,000.00

1,422,633,243.50





Monthly Investor Report

	De	al Performance Summa	ary - Last 4 IPD		
	Cut off	IPD 11	IPD 12	IPD 13	IPD 14
Delinquencies					
1-2 Months in Arrears		0.80%	0.94%	0.84%	0.77%
2-3 Months in Arrears		0.31%	0.23%	0.23%	0.28%
3-4 Months in Arrears		0.04%	0.10%	0.02%	0.08%
4+ Months in Arrears		0.12%	0.13%	0.21%	0.17%
Excess Spread					
Amount during Period		0.00	0.00	0.00	0.0
Percentage of Pool (Annualised)		0.00%	0.00%	0.00%	0.009
Constant Prepayment Rate (CPR)					
Period		12.96%	15.50%	21.76%	27.87
Since Cut off		11.62%	12.50%	13.93%	15.399
Principal Payment Rate (PPR)					
Total Principal Payments in Period		18,664,020.72	30,703,652.20	42,792,130.90	46,187,797.3
Principal Cut off Balance	1,706,914,687.51	1,522,429,852.89	1,491,726,200.69	1,448,934,069.79	1,402,746,272.4
Percentage of Cut off Balance (%)		1.23%	2.06%	2.95%	3.29
Payment Rate					
Percentage of Interest Due (%)		100.00%	100.00%	100.00%	100.009
Cumulative Losses					
Percentage of Initial Principal Balance (%)		0.00%	0.00%	0.00%	0.00

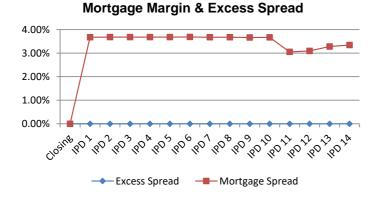


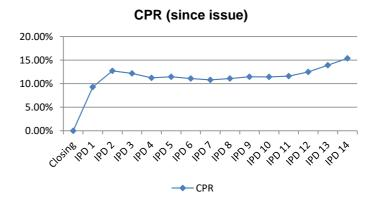


Monthly Investor Report

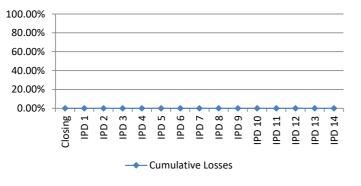
September 2022

Collateral Performance Graphs

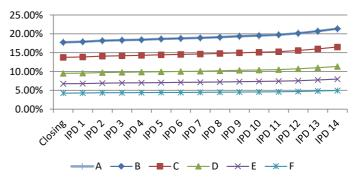














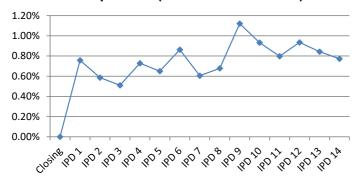


Monthly Investor Report

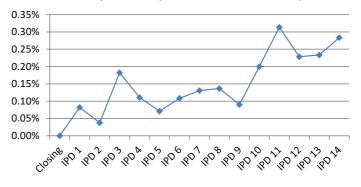
September 2022

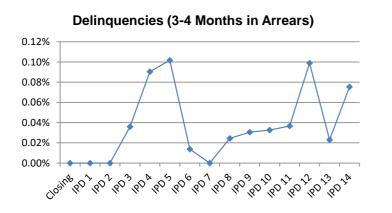
Delinquencies Graphs

Delinguencies (1-2 Months in Arrears)



Delinquencies (2-3 Months in Arrears)





Delinquencies (4+ Months in Arrears)







Monthly Investor Report

September 2022

		DBRS						
Role	Counterparty	Long- Term	Short- Term	Rating Trigger	Long- Term	Short- Term	Rating Trigger	comments
ssuer	Canterbury Finance No.4 PLC							
Holdings	Canterbury Finance Holdings No.4 Limited							
Servicer	OneSavings Bank PLC							
Seller	OneSavings Bank PLC							
Cash Manager	U.S. Bank Global Corporate Trust Limited							
Swap Provider	Lloyds Bank Corporate Markets plc	AA(low)	R-1(m)	A	A+	F1	A/F1	
ssuer Account Bank	Elavon Financial Services DAC, UK Branch			A	AA-	F1+	A/F1	
Security Trustee	U.S. Bank Trustees Limited							
Note Trustee	U.S. Bank Trustees Limited							
Principal Paying Agent	Elavon Financial Services DAC, UK Branch							
gent Bank	Elavon Financial Services DAC, UK Branch							
Registrar	Elavon Financial Services DAC, UK Branch							
Corporate Services Provider	CSC Capital Markets UK Limited							
ack-up Servicer Facilitator	CSC Capital Markets UK Limited							
Share Trustee	CSC Corporate Services (UK) Limited							
Arranger	Lloyds Bank Corporate Markets plc							

Pursuant to the Subscription Agreement, OSB, (in its capacity as originator for the purposes of (i) the UK Securitisation Regulation and (ii) under the Transaction Documents in connection with the EU Securitisation Regulation) will undertake to the Lead Manager and the Arranger that it will (i) retain on an ongoing basis the Retained Interest in accordance with (i) the UK Retention Requirement and (ii) the EU Retention Requirement (subject to the Retained Interest), (ii) comply with the disclosure obligations under Article 7(I)(e)(iii) of the UK Securitisation Regulation by confirming the risk retention of the Seller as contemplated by Articles 6(1) and 6.3(a) of the UK Securitisation Regulation, (iii) not sell, hedge or otherwise mitigate (and shall procure that none of its affiliates shall sell, hedge or otherwise mitigate) the credit risk under or associated with the Retained Interest except to the extent permitted under the UK Securitisation Regulation or as would be permitted as determined in accordance with Article 6 of the EU Securitisation Regulation are quirement will be satisfied by OSB retaining no less than 5 per cent. of the nominal value of each Class of Notes sold to investors in accordance with Article 6(3)(a) of the EU Securitisation Regulation. Any change to the manner in which such interest is held will be notified to the Noteholders.





Monthly Investor Report

Notes	ISIN / Common Code	Original Principal Balance	No. Of Notes	Beginning Principal Balance	Total Principal Distribution	Ending Principal Balance	Total Interest Distribution	Note Placement
Class A1 Notes	XS2347610995 / 234761099	896,359,000.00	8,964	638,066,777.41	46,187,797.34	591,878,980.07	1,268,856.27	Public
Class A2 Notes	XS2347611704 / 234761170	533,546,000.00	5,335	533,546,000.00	0.00	533,546,000.00	1,151,636.52	Public
Class B Notes	XS2347611969 / 234761196	68,294,000.00	683	68,294,000.00	0.00	68,294,000.00	161,910.49	Public
Class C Notes	XS2347612009 / 234761200	72,562,000.00	726	72,562,000.00	0.00	72,562,000.00	190,517.41	Public
Class D Notes	XS2347613155 / 234761315	46,953,000.00	470	46,953,000.00	0.00	46,953,000.00	139,230.06	Public
Class E Notes	XS2347615010 / 234761501	42,684,000.00	427	42,684,000.00	0.00	42,684,000.00	179,136.80	Public
Class F Notes	XS2347615101 / 234761510	46,953,000.00	470	46,953,000.00	0.00	46,953,000.00	31,902.31	Public
Class X Notes	XS2347615283 / 234761528	68,294,000.00	683	23,211,427.72	3,449,164.28	19,762,263.43	126,984.76	Public
Total		1,775,645,000.00	17,756	1,472,270,205.13	49,636,961.62	1,422,633,243.50	3,250,174.62	





Monthly Investor Report

September 2022

Note Interest Reconciliation - Accrual Beginning Principal Total Interest

Notes	ISIN / Common Code	Method	Days	Beginning Principal Balance	Rate of Interest	Total Interest Accrued	Other Interest	Total Interest Distribution
Class A1 Notes	XS2347610995 / 234761099	Actual/365 (Fixed)	31	638,066,777.41	2.34141%	1,268,856.27	0.00	1,268,856.27
Class A2 Notes	XS2347611704 / 234761170	Actual/365 (Fixed)	31	533,546,000.00	2.54141%	1,151,636.52	0.00	1,151,636.52
Class B Notes	XS2347611969 / 234761196	Actual/365 (Fixed)	31	68,294,000.00	2.79141%	161,910.49	0.00	161,910.49
Class C Notes	XS2347612009 / 234761200	Actual/365 (Fixed)	31	72,562,000.00	3.09141%	190,517.41	0.00	190,517.41
Class D Notes	XS2347613155 / 234761315	Actual/365 (Fixed)	31	46,953,000.00	3.49141%	139,230.06	0.00	139,230.06
Class E Notes	XS2347615010 / 234761501	Actual/365 (Fixed)	31	42,684,000.00	4.94141%	179,136.80	0.00	179,136.80
Class F Notes	XS2347615101 / 234761510	Actual/365 (Fixed)	31	46,953,000.00	0.80000%	31,902.31	0.00	31,902.31
Class X Notes	XS2347615283 / 234761528	Actual/365 (Fixed)	31	23,211,427.72	6.44141%	126,984.76	0.00	126,984.76
Total				1,472,270,205.13		3,250,174.62	0.00	3,250,174.62





Monthly Investor Report

	Note Interest Reconciliation - Deferred						
Notes	ISIN / Common Code	Beginning Deferred Interest	Interest Accrued on Deferred Interest	Current Period Deferred Interest	Deferred Interest Payments	Ending Deferred Interest	
Class A1 Notes	XS2347610995 / 234761099	0.00	0.00	0.00	0.00	0.00	
Class A2 Notes	XS2347611704 / 234761170	0.00	0.00	0.00	0.00	0.00	
Class B Notes	XS2347611969 / 234761196	0.00	0.00	0.00	0.00	0.00	
Class C Notes	XS2347612009 / 234761200	0.00	0.00	0.00	0.00	0.00	
Class D Notes	XS2347613155 / 234761315	0.00	0.00	0.00	0.00	0.00	
Class E Notes	XS2347615010 / 234761501	0.00	0.00	0.00	0.00	0.00	
Class F Notes	XS2347615101 / 234761510	0.00	0.00	0.00	0.00	0.00	
Class X Notes	XS2347615283 / 234761528	0.00	0.00	0.00	0.00	0.00	
Total		0.00	0.00	0.00	0.00	0.00	





Monthly Investor Report

September 2022

		Note Principal Reconcil	ation		
Notes	Beginning Principal Balance	Total Principal Distribution	Ending Principal Balance	Credit S Original (1)	Support Current (2)
Class A1 Notes	638,066,777.41	46,187,797.34	591,878,980.07	17.75%	21.37%
Class A2 Notes	533,546,000.00	0.00	533,546,000.00	17.75%	21.37%
Class B Notes	68,294,000.00	0.00	68,294,000.00	13.75%	16.50%
Class C Notes	72,562,000.00	0.00	72,562,000.00	9.50%	11.33%
Class D Notes	46,953,000.00	0.00	46,953,000.00	6.75%	7.98%
Class E Notes	42,684,000.00	0.00	42,684,000.00	4.25%	4.94%
Class F Notes	46,953,000.00	0.00	46,953,000.00	1.50%	1.60%
Class X Notes	23,211,427.72	3,449,164.28	19,762,263.43	0.00%	0.00%
otal	1,472,270,205.13	49,636,961.62	1,422,633,243.50		

(1) Determined as follows: Original Principal Balance of all subordinate classes plus Class A and B Liquidity Reserve Fund and General Reserve Fund/Total Original Principal Balance (2) Determined as follows: Ending Principal Balance of all subordinate classes plus Class A and B Liquidity Reserve Fund and General Reserve Fund/Total Ending Principal Balance





Monthly Investor Report

	Residual Certif	cates
Notes	ISIN / Common Code	Total Amount Distribution
RC1 Residual Certificates	XS2349411947 / 234941194	0.00
RC2 Residual Certificates	XS2349412671 / 234941267	0.00
ERC Certificates	XS2349412911 / 234941291	193,664.70
Total		193,664.70





Monthly Investor Report

September 2022

		R	atings Inform	nation		
Notes	ISIN / Common Code	Original Rat Fitch	ings DBRS	F	Ratings Change /	/ Change Date ¹ DBRS
Class A1 Notes	XS2347610995 / 234761099	AAA	AAA			
Class A2 Notes	XS2347611704 / 234761170	AAA	AAA			
Class B Notes	XS2347611969 / 234761196	AA	AA	AAA	04-Jul-22	
Class C Notes	XS2347612009 / 234761200	А	A(low)	A+	04-Jul-22	
Class D Notes	XS2347613155 / 234761315	BBB+	BBB	A+	04-Jul-22	
Class E Notes	XS2347615010 / 234761501	BB+	BB	BBB+	04-Jul-22	
Class F Notes	XS2347615101 / 234761510	BB+	BB			
Class X Notes	XS2347615283 / 234761528	BB+	В			

¹ Changed ratings provided on this report are based on information provided by the applicable rating agency via electronic transmission. It shall be understood that this transmission will generally have been provided to U.S. Bank Trustees Limited within 30 days of the payment date listed on this statement. Because ratings may have changed during the 30 day window, or may not be being provided by the rating agency in an electronic format and therefore not being updated on this report, U.S. Bank Trustees Limited recommends that investors obtain current rating information directly from the rating agency.





Monthly Investor Report

Cash Reconciliation

Available Collections	
Available Revenue Receipts (a) Revenue Receipts (excluding ERC Income)	4 705 400 04
ERC Income	4,705,463.61
(b) Interest accrued on the Issuer Accounts	193,664.70
	88,860.77
(c) Swap Amounts	1,918,010.48
 (d) On the Final Redemption Date only, the General Reserve Fund (e) General Reserve Fund Excess Amount 	0.00
	641,881.96
(f) Reconciliation Amounts	0.00
(g) Deposit Account	0.00
(h) Optional Purchase Price	0.00
(i) Other net income of the Issuer	0.00
(j) Item (j) of the Pre-Enforcement Redemption PoP less:	0.00
(k) Payment of certain monies which belong to third parties	0.00
(I) Tax payments	0.00
(m) Third Party Amounts	0.00
(n) Early Repayment Charges	193,664.70
Available Revenue Receipts	7,354,216.82
vailable Redemption Receipts	
(a) Redemption Receipts	46,187,797.34
(b) Principal Deficiency Ledger	0.00
(c) Enhanced Amortisation Amounts	0.00
(d) Class A and Class B Liquidity Reserve Fund Excess Amount	0.00
(e) On the Class B Redemption Date only, the Class A and Class B	
Liquidity Reserve Fund	0.00
(f) Reconciliation Amounts	0.00
(g) The amount paid into the Deposit Account on the Closing Date	0.00
Available Redemption Receipts	46,187,797.34
lass A and Class B Liquidity Reserve Fund Release Amount	0.00
General Reserve Fund Liquidity Release Amount	0.00
otal Available Collections	53,542,014.16

Distributions	
Amounts Distributed by the Issuer	
(see Other Required Information page for further detail)	
Amounts Distributed by the Issuer	654,777.92
Distributions to Noteholders	
Interest Distribution	3,250,174.62
Principal Distribution	49,636,961.62
Distributions to Noteholders	52,887,136.24
Other Distributions	
Issuer Profit Amount	100.00
Credit to Class A and Class B Liquidity Reserve Fund Ledger	0.00
Credit to the PDL	0.00
Credit to General Reserve Fund Ledger	0.00
Surplus to credit to the Deposit Account	0.00
Residual Certificates	0.00
Principal Addition Amounts	0.00
Surplus applied as Available Revenue Funds	0.00
Other Distributions	100.00

Total Distributions

53,542,014.16





Monthly Investor Report

	Other Required Information
Amounts Distributed by the Issuer	
Note Trustee	0.00
Security Trustee	0.00
Agent Bank, Registrar and Paying Agent	0.00
Cash Manager	0.00
Servicer	245,978.83
Back-Up Servicer Facilitator	0.00
Corporate Services Provider	0.00
Issuer Account Bank	0.00
Securitisation Repository	0.00
Third Parties	0.00
Transfer Costs	0.00
Swap Provider	408,799.09
Hedge Subordinated Amounts	0.00
Amounts Distributed by the Issuer	654,777.92

Revenue Receipts	
Total interest receipts	4,693,732.32
Total fees	9,265.20
Total expenses	2,466.09
Total ERC	193,664.70
Total Revenue Recoveries	0.00
	4,899,128.31





Monthly Investor Report

	Mortgage Principal Analysis	
	Current Period	Since Issue
Opening mortgage principal balance - close		1,706,914,687.51
Opening mortgage principal balance - current	1,448,934,069.79	
Total opening mortgage principal balance	1,448,934,069.79	1,706,914,687.51
Unscheduled payments (Redemptions)	46,044,329.69	301,756,271.27
Scheduled payments	143,467.65	2,412,143.79
Principal Losses	0.00	0.00
Principal Recoveries	0.00	0.00
Closing mortgage principal balance	1,402,746,272.45	1,402,746,272.45





Monthly Investor Report

September 2022

Principal Deficiency Ledger

Current Period Principal Deficiency				
	Beginning PDL Balance	Deficiency Allocation	PDL Repayment	Ending PDL Balance
Class F Notes PDL	0.00	0.00	0.00	0.00
Class E Notes PDL	0.00	0.00	0.00	0.00
Class D Notes PDL	0.00	0.00	0.00	0.00
Class C Notes PDL	0.00	0.00	0.00	0.00
Class B Notes PDL	0.00	0.00	0.00	0.00
Class A Notes PDL	0.00	0.00	0.00	0.00
Total	0.00	0.00	0.00	0.00

U S Bank Global Corporate Trust http://pivot.usbank.com/





Monthly Investor Report

Reserv	e Fund Ledger		
		Credits	Debits
Class A and Class B Liquidity Reserve			
Original Class A and Class B Liquidity Reserve Amount	0.00		
Class A and Class B Liquidity Reserve Amount as at Close / Previous IPD	0.00		
Class A and Class B Liquidity Reserve Required Amount per Current IPD	0.00		
Top ups on IPD		0.00	
Drawings			0.00
Closing Balance	0.00		
General Reserve Fund			
Original General Reserve Fund Amount	25,610,265.00		
General Reserve Fund Amount as at Close / Previous IPD	22,377,763.62		
General Reserve Fund Required Amount per Current IPD	21,735,881.66		
Top ups on IPD		0.00	
Drawings			641,881.9





General Reserve Fund		Class A and Class B Liquidity Reserve Fund Required Amount	
(a) on any Interest Payment Date up to (but excluding) the Final Redemption Date: (i) if a General Reserve Fund Amortising Trigger Event has not occurred prior to the Calculation Date immediately preceding such Interest Payment Date, an amount equal to 1.5 per cent. of the then aggregate current Principal Amount Outstanding of the Class A Notes to the Class F Notes on that Interest Payment Date before the application of the Pre- Enforcement Redemption Priority of Payments; and	21,735,881.66	 (a) on any Interest Payment Date falling prior to the Class B Redemption Date: (i) if a Reserve Fund Amortising Trigger Event has not occurred prior to the Calculation Date immediately preceding such Interest Payment Date, an amount equal to 1.5 per cent. of the aggregate current Principal Amount Outstanding of the Class A and Class B Notes prior to the application of Available Redemption Receipts on such Interest Payment Date; and 	0.00
(ii) if a General Reserve Fund Amortising Trigger Event has occurred prior to the Calculation Date immediately preceding the Interest Payment Date, an amount equal to 1.5 per cent. of the then aggregate current Principal Amount Outstanding of the Class A Notes to the Class F Notes on the Interest Payment immediately preceding the occurrence of a General Reserve Fund Amortising Trigger Event occurring; and	0.00	(ii) if a Reserve Fund Amortising Trigger Event has occurred prior to the Calculation Date immediately preceding such Interest Payment Date, an amount equal to 1.5 per cent. of the aggregate current Principal Amount Outstanding of the Class A and Class B Notes on the Interest Payment Date immediately preceding the date on which the Reserve Fund Amortising Trigger Event occurred (following to the application of Available Redemption Receipts on such Interest Payment Date); and	0.00
(b) on each Interest Payment Date on and following the Final Redemption Date, zero;	0.00	(iii) on any Interest Payment Date falling on or after the Class B Redemption Date, zero;	0.00
Principal Addition Amount			
Available Revenue Receipts & Liquidity Release Amount Amounts due on the Revenue Waterfall from item [(a)] to [(f)] and [(h)] Senior Expenses Deficit		6,712,334.86 3,237,281.20 0.00	
Principal Addition Amount		0.00	





Monthly Investor Report

action Dotail

1.69141%

1,335,167,710.00

1,918,010.48

-1,509,211.39

September 2022

Swap Transact	
Fixed Rate Issuer to Swap Counterparty	
Period Start Date (included)	16-Aug-22
Period End date (excluded)	16-Sep-22
Day Count Fraction	0.085
Fixed Rate	0.36050%
Swap Notional Amount	1,335,167,710.00
Total Swap Payment by Issuer to Swap Counterparty	408,799.09
Floating Rate Swap Counterparty to Issuer	
Period Start Date (included)	16-Aug-22
Period End date (excluded)	16-Sep-22
Day Count Fraction	0.085

Floating Rate

Swap Notional Amount

Total Swap Payment by Swap Counterparty to Issuer

Net Payment Due (Issuer/Swap Counterparty)





		September 2022
	Triggers	
Event	of Default	Breach (Y/N)
(a)	subject to Condition 17 (Subordination by Deferral), if default is made in the payment of any principal or interest due in respect of the Notes and the default continues for: (i) a period of five Business Days in the case of principal, or (ii) three Business Days in the case of interest; or	No
(b)	if the Issuer fails to perform or observe any of its other obligations under these Conditions or any Transaction Document to which it is a party and the failure continues for a period of 15 days (or such longer period as the Note Trustee may permit) (except that in any case where the Note Trustee considers the failure to be incapable of remedy, then no continuation or notice as is aforementioned will be required) following the service by the Note Trustee on the Issuer of notice requiring the same to be remedied; or	No
(c)	if any representation or warranty made by the Issuer under any Transaction Document is incorrect when made and the matters giving rise to such misrepresentation are not remedied within a period of 15 days (or such longer period as the Note Trustee may permit) (except that in any case where the Note Trustee considers the matters giving rise to such misrepresentation to be incapable of remedy, then no continuation or notice as is hereinafter mentioned will be required) following the service by the Note Trustee on the Issuer of notice requiring the same to be remedied; or	No
(d)	if any order is made by any competent court or any resolution is passed for the winding up or dissolution of the Issuer, save for the purposes of reorganisation on terms approved in writing by the Note Trustee or by Extraordinary Resolution of the Noteholders; or	No
(e)	if (i) the Issuer ceases or threatens to cease to carry on the whole or a substantial part of its business, save for the purposes of reorganisation on terms approved in writing by the Note Trustee or by Extraordinary Resolution of the Noteholders, or (ii) the Issuer stops or threatens to stop payment of, or is unable to, or admits inability to, pay its debts (or any class of its debts) as they fall due or the value of its assets falls to less than the amount of its liabilities (taking into account its contingent and prospective liabilities) or (iii) the Issuer is deemed unable to pay its debts pursuant to or for the purposes of any applicable law or is adjudicated or found bankrupt or insolvent; or	No
(f)	if proceedings are initiated against the Issuer under any applicable liquidation, insolvency, composition, reorganisation or other similar laws or an application is made (or documents filed with a court) for the appointment of an administrative or other receiver, manager, administrator or other similar official, or an administrative or other receiver, manager, administrator or other similar official is appointed, in relation to the Issuer or, as the case may be, in relation to the whole or any part of the undertaking or assets of the Issuer, and in any such case (other than the appointment of an administrator or an administrative receiver appointed following presentation of a petition for an administration order), unless initiated by the Issuer, is not discharged within 30 days; or	No





September 2022

Canterbury Finance No.4 PLC

	Triggers		
	ates or consents to judicial proceedings relating to itself unde		No
5	onveyance or assignment for the benefit of, or enters into any		
	teps with a view to obtaining a moratorium in respect of any o its creditors generally (or any class of its creditors).	t its indebtedness or any meeting is convened to consider a	
proposation an analigement of composition with	its creators generally (or any class of its creators).		
datory Redemption of the Notes			
datory Redemption of the Notes			
datory Redemption of the Notes 8.3 (a) Optional Purchase Price received		Νο	
datory Redemption of the Notes 8.3 (a) Optional Purchase Price received 8.3 (b) Ten Per cent clean up call		No No	
8.3 (a) Optional Purchase Price received			
8.3 (a) Optional Purchase Price received	Current Trigger		
8.3 (a) Optional Purchase Price received	Current Trigger 1.402,746.272.45 170,735,100.00		





Monthly Investor Report

			Portfolio Perfo	rmance					
As at: 31/08/2022		This Period				Last Period			
	No.	Balance	Arrears	%	No.	Balance	Arrears	%	
Total									
No. of Loans Paying => Monthly CMS	5,001	1,233,101,581.48	27,717.19	87.91%	5,188	1,275,669,911.70	58,098.76	88.04%	
No. of Loans Paying => 75% Monthly CMS	597	126,526,773.13	16,393.71	9.02%	617	129,127,766.75	6,462.27	8.91%	
No. of Loans Paying < 75% Monthly CMS	140	27,384,090.09	6,222.21	1.95%	135	29,280,927.01	5,550.48	2.02%	
No. of Loans That Made No Payment	61	15,733,827.75	123,734.12	1.12%	70	14,855,464.33	103,603.89	1.03%	
Total	5,799	1,402,746,272.45	174,067.23	100.00%	6,010	1,448,934,069.79	173,715.40	100.00%	
% Original Principal Balance				72.24%				74.74%	
% Outstanding Principal Balance				87.91%				88.04%	
1 to 2 Months									
No. of Loans Paying => Monthly CMS	16	4,559,359.52	15,728.30	0.33%	18	4,740,239.98	16,549.35	0.33%	
No. of Loans Paying => 75% Monthly CMS	0	0.00	0.00	0.00%	0	0.00	0.00	0.00%	
No. of Loans Paying < 75% Monthly CMS	1	233,732.46	964.04	0.02%	0	0.00	0.00	0.00%	
No. of Loans That Made No Payment	22	6,046,109.69	23,946.18	0.43%	32	7,469,610.62	28,491.25	0.52%	
Total	39	10,839,201.67	40,638.52	0.77%	50	12,209,850.60	45,040.60	0.84%	
% Original Principal Balance				0.64%				0.72%	
% Outstanding Principal Balance				0.77%				0.84%	
2 to 3 Months									
No. of Loans Paying => Monthly CMS	3	883,395.16	7,618.01	0.06%	6	2,218,979.01	19,109.57	0.15%	
No. of Loans Paying => 75% Monthly CMS	1	245,442.16	3,872.59	0.02%	1	226,615.35	3,177.36	0.02%	
No. of Loans Paying < 75% Monthly CMS	0	0.00	0.00	0.00%	1	380,543.86	3,394.03	0.03%	
No. of Loans That Made No Payment	16	2,850,207.93	18,957.32	0.20%	4	556,859.89	3,938.94	0.04%	
Fotal	20	3,979,045.25	30,447.92	0.28%	12	3,382,998.11	29,619.90	0.23%	
% Original Principal Balance				0.23%				0.20%	
% Outstanding Principal Balance				0.28%				0.23%	





Monthly Investor Report

September 2022

			Portfolio Perfo	rmance				
As at: 31/08/2022								
		This P	Period				Last Period	
	No.	Balance	Arrears	%	No.	Balance	Arrears	%
3 to 4 Months								
No. of Loans Paying => Monthly CMS	0	0.00	0.00	0.00%	0	0.00	0.00	0.00%
No. of Loans Paying => 75% Monthly CMS	0	0.00	0.00	0.00%	0	0.00	0.00	0.00%
No. of Loans Paying < 75% Monthly CMS	1	304,131.86	3,486.50	0.02%	0	0.00	0.00	0.00%
No. of Loans That Made No Payment	4	753,171.11	13,237.29	0.05%	1	332,878.27	6,582.36	0.02%
Total	5	1,057,302.97	16,723.79	0.08%	1	332,878.27	6,582.36	0.02%
% Original Principal Balance				0.06%				0.02%
% Outstanding Principal Balance				0.08%				0.02%
4+ Months								
No. of Loans Paying => Monthly CMS	0	0.00	0.00	0.00%	3	632,663.06	14,767.75	0.04%
No. of Loans Paying => 75% Monthly CMS	1	293,210.69	6,742.27	0.02%	1	50,732.72	693.70	0.00%
No. of Loans Paying < 75% Monthly CMS	0	0.00	0.00	0.00%	0	0.00	0.00	0.00%
No. of Loans That Made No Payment	7	2,021,834.67	60,195.81	0.14%	7	2,322,819.85	55,575.46	0.16%
Total	8	2,315,045.36	66,938.08	0.17%	11	3,006,215.63	71,036.91	0.21%
% Original Principal Balance				0.14%				0.18%
% Outstanding Principal Balance				0.17%				0.21%

NB: The Administrator does not report Days in Arrears but Month in Arrears as referred to by the deal documentation





Monthly Investor Report

Collateral Report

September 2022

As at: 31/08/2022

	At Close	This Period	Last Period
	4 700 044 007 54		
Original Principal Balance as at close	1,706,914,687.51		
Total Original Number of Loans	7,111		
Outstanding Principal Balance as at prior month end		1,402,746,272.45	1,448,934,069.79
Total Current Number of Loans		5,799	6,010
Total number of performing loans		5,727	5,936
Total value of performing loans		1,384,555,677.20	1,430,002,127.18
Total number of 3+ months		13	12
Total value of 3+ months		3,372,348.33	3,339,093.90
Percentage 3+ months on Original Balance		0.20%	0.20%
Percentage 3+ months on Outstanding Balance		0.24%	0.23%
Total Value of Arrears Cases		18,190,595.25	18,931,942.61
Total Number of Arrears Cases		72	74
% Original Principal Balance		1.07%	1.11%
% Outstanding Principal Balance		1.30%	1.31%





Monthly Investor Report

100/0000	Collateral Report	
/08/2022	This Period	Last Period
REPOSSESSIONS		
Number of Repossessions this Period	0	0
Repossessions Cured	0	0
Total Number of Properties Unsold	0	0
Principal Balance Unsold	0.00	0.00
Principal Balance Cured	0.00	0.00
% Original Principal Balance	0.00%	0.00%
%Outstanding Principal Balance	0.00%	0.00%

	This Period	Last Period
SALES OF REPOSSESSIONS		
	Current Balance	Current Balance
Total Number of Repossessions Sold since close	0	0
Total Value of Property Sold	0.00	0.00
Value of Properties Repossessed this period	0.00	0.00
Cumulative Value of Properties Repossessed since close	0.00	0.00
Number of Properties sold this period	0	0
Value of Properties sold this period	0.00	0.00
Cumulative Loss on Sale	0.00	0.00
Cumulative Loss on Sale % of Original Principal Balance	0.00%	0.00%
Cumulative Redemption Shortfalls incurred	0.00	0.00
Period Losses	0.00	0.00
Cumulative Losses	0.00	0.00





Average Constant Prepayment Rate (CPR) Since Issue with Calculation	This Period	Last Period
Average CPR speed is the amount expressed as an annualised percentage of principal prepaid in excess of scheduled repayments. The average CPR speed is calculated by first dividing the Current Residential Mortgage Loan Principal Balance (i.e. the actual balance) by the Scheduled Residential Mortgage Loan Principal Balance assuming no prepayments have been made (i.e. only scheduled repayments have been made). The quotient is then raised to a power whereby the exponent is the quantity twelve divided by the number of months since issue. Subtract this result from one then multiply it by one hundred (100) to determine the Average CPR speed.	15.38%	13.93%
The calculation is expressed as follows: $CPR_{Avg} = 100 \times \left[1 - \left(\frac{Current Residential Mortgage Loan Principal Balance}{Scheduled Residential Mortgage Loan Principal Balance} \right)^{\frac{12}{months since}} \right]$)]	
3 Month Periodical Constant Prepayment Rate (CPR) with Calculation (Annualised)		
Annualised Periodical CPR speed is the amount expressed as a periodical percentage of principal prepaid in excess of scheduled repayments. The Periodical CPR speed is calculated by first dividing the Current Residential Mortgage Loan Principal Balance (i.e. the actual balance) by the Scheduled Residential Mortgage Loan Principal Balance in the period assuming no prepayments have been made (i.e. only scheduled repayments have been made). This quotient is then raised to a power whereby the exponent is the quantity twelve divided by the number of months in the period. Subtract this result from the one then multiply it by one hundred (100) to determined the Periodical CPR speed.	27.84%	21.76%
The calculation is expressed as follows: Periodical CPR = $100 \times \left[1 - \left(\frac{Current Residential Mortgage Loan Principal Balance}{Scheduled Residential Mortgage Loan Principal Balance} \right)^{mont}$	$\left(\frac{12}{1hs in period}\right)$	
12 Month Periodical Constant Prepayment Rate (CPR) with Calculation (Annualised)		
Annualised Periodical CPR speed is the amount expressed as a periodical percentage of principal prepaid in excess of scheduled repayments. The Periodical CPR speed is calculated by first dividing the Current Residential Mortgage Loan Principal Balance (i.e. the actual balance) by the Scheduled Residential Mortgage Loan Principal Balance in the period assuming no prepayments have been made (i.e. only scheduled repayments have been made). This quotient is then raised to a power whereby the exponent is the quantity twelve divided by the number of	15.81%	14.31%
months in the period. Subtract this result from the one then multiply it by one hundred (100) to determined the Periodical CPR speed.		





Monthly Investor Report

vaila	ble Revenue Receipts	This IPD 7,354,216.82	Last IPD 6,663,929.21
(a)	first, in or towards satisfaction pro rata and pari passu according to the respective amounts thereof of:		
	(i) any fees, costs, charges, Liabilities, expenses and all other amounts then due to the Note Trustee and any Appointee under the provisions of the Trust Deed and the other Transaction Documents together with (if payable) VAT thereon as provided therein; and	0.00	0.00
	(ii) any fees, costs, charges, Liabilities, expenses and all other amounts then due to the Security Trustee and any Appointee under the provisions of the Deed of Charge and the other Transaction Documents together with (if payable) VAT thereon as provided therein;	0.00	0.00
(b)	second, in or towards satisfaction pro rata and pari passu according to the respective amounts thereof (in each case without double counting) of:		
	(i) any remuneration then due and payable to the Agent Bank, the Registrar and the Paying Agent and any fees, costs, charges, Liabilities and expenses then due to them under the provisions of the Agency Agreement, together with (if payable) VAT thereon as provided therein;	0.00	0.00
	(ii) any amounts then due and payable to the Cash Manager and any fees, costs, charges, Liabilities and expenses then due under the provisions of the Cash Management Agreement, together with VAT (if payable) thereon as provided therein;	0.00	0.00
	(iii) any amounts then due and payable to the Servicer and any fees (including the Servicer Fee), costs, charges, Liabilities and expenses then due under the provisions of the Servicing Agreement, together with VAT (if payable) thereon as provided therein;	245,978.83	253,438.49
	(iv) any amounts then due and payable to the Back-Up Servicer Facilitator and any fees, costs, charges, Liabilities and expenses then due under the provisions of the Servicing Agreement, together with (if payable) VAT thereon as provided therein;	0.00	0.00
	(v) any amounts then due and payable to the Corporate Services Provider and any fees, costs, charges, Liabilities and expenses then due under the provisions of the Corporate Services Agreement, together with (if payable) VAT thereon as provided therein;	0.00	0.00
	(vi) any amounts then due and payable to the Issuer Account Bank and any fees, costs, charges, Liabilities and expenses then due under the provisions of the Bank Account Agreement, together with (if applicable) VAT thereon as provided therein; and	0.00	0.00
	(vii) if applicable, the fees, costs, liabilities and expenses of the securitisation repository or any other third-party website provider;	0.00	0.00
(c)	third, in or towards satisfaction pro rata and pari passu according to the respective amounts thereof of:		
	(i) any amounts due and payable by the Issuer to third parties and incurred without breach by the Issuer of the Transaction Documents to which it is a party (and for which payment has not been provided for elsewhere) and any amounts required to pay or discharge any liability of the Issuer for corporation tax of the Issuer (but only to the extent not capable of being satisfied out of amounts retained by the Issuer under item (e) below); and	0.00	24,147.50
	(ii) any Transfer Costs which the Servicer has failed to pay pursuant to Clause 18.3 of the Servicing Agreement;	0.00	0.00





			September 2022
	Pre-Enforcement Revenue Priority of Payments		
(d)	fourth, to provide for amounts due on the relevant Swap Payment Date, to pay, in or towards satisfaction of any amounts due to the Swap Provider in respect of the Swap Agreement (including any termination payment due and payable by the Issuer to the extent it is not satisfied by the payment by the Issuer to the Swap Provider of any Replacement Swap Premium or from the Swap Collateral Account Priority of Payments but excluding, if applicable, any related Hedge Subordinated Amounts);	408,799.09	390,416.36
(e)	fifth, to pay the Issuer an amount equal to £100 to be retained by the Issuer as profit in respect of the business of the Issuer (the "Issuer Profit Amount");	100.00	100.00
(f)	sixth, to provide for amounts due on the relevant Interest Payment Date, to pay, pro rata and pari passu, interest due and payable on the Class A1 Notes and the Class A2 Notes;		
	Class A1 Notes Interest	1,268,856.27	1,042,693.44
	Class A2 Notes Interest	1,151,636.52	901,875.46
(g)	seventh, (so long as the Class A1 Notes or the Class A2 Notes remain outstanding following such Interest Payment Date), to credit the Class A Principal Deficiency Sub-Ledger in an amount sufficient to eliminate any debit thereon (such amounts to be applied in repayment of principal as Available Redemption Receipts);	0.00	0.00
(h)	eighth, to provide for amounts due on the relevant Interest Payment Date, to pay, pro rata and pari passu, interest due and payable on the Class B Notes;	161,910.49	129,005.49
(i)	ninth, (so long as the Class B Notes remain outstanding following such Interest Payment Date), to credit the Class B Principal Deficiency Sub- Ledger in an amount sufficient to eliminate any debit thereon (such amounts to be applied in repayment of principal as Available Redemption Receipts);	0.00	0.00
(j)	tenth, to provide for amounts due on the relevant Interest Payment Date, to pay, pro rata and pari passu, interest due and payable on the Class C Notes;	190,517.41	154,363.23
(k)	eleventh, (so long as the Class C Notes remain outstanding following such Interest Payment Date), to credit the Class C Principal Deficiency Sub- Ledger in an amount sufficient to eliminate any debit thereon (such amounts to be applied in repayment of principal as Available Redemption Receipts);	0.00	0.00
(I)	twelfth, to provide for amounts due on the relevant Interest Payment Date, to pay, pro rata and pari passu, interest due and payable on the Class D Notes;	139,230.06	114,806.51
(m)	thirteenth, (so long as the Class D Notes remain outstanding following such Interest Payment Date), to credit the Class D Principal Deficiency Sub- Ledger in an amount sufficient to eliminate any debit thereon (such amounts to be applied in repayment of principal as Available Redemption Receipts);	0.00	0.00
(n)	fourteenth, to provide for amounts due on the relevant Interest Payment Date, to pay, pro rata and pari passu, interest due and payable on the Class E Notes;	179,136.80	153,542.53





Canterbury Finance No.4 PLC

					September 2
		Pre-Enforcement Revenue Pr	iority of Payments		
(0)		otes remain outstanding following such Interest Payment Date), to creative any debit thereon (such amounts to be applied in repayment		0.00	0.00
(p)	sixteenth, to provide for amounts of Class F Notes;	lue on the relevant Interest Payment Date, to pay, pro rata and pari pa	assu, interest due and payable on the	31,902.31	31,902.31
(q)		F Notes remain outstanding following such Interest Payment Date), t to eliminate any debit thereon (such amounts to be applied in repayr	1 2	0.00	0.00
(r)	eighteenth, to credit the General R	eserve Fund Ledger up to the General Reserve Fund Required Amou	int;	0.00	0.00
(s)	Swap Provider in respect of any H	due on the relevant Interest Payment Date, to pay in accordance with edge Subordinated Amounts (to the extent not satisfied by payment to mium or from the Swap Collateral Account Priority of Payments);		0.00	0.00
(t)	lesser of: (i) all remaining amounts (inclusive) of the Pre-Enforcement	Date occurring on or after the Optional Redemption Date or the Fina (if any); and (ii) the amount required by the Issuer to pay in full all am Redemption Priority of Payments, less any Available Redemption Re Issuer, to be applied as Available Redemption Receipts;	ounts payable under items (a) to (i)	0.00	0.00
(u)	twenty-first, to provide for amounts Class X Notes;	due on the relevant Interest Payment Date, to pay, pro rata and pari	passu, interest due and payable on the	126,984.76	127,156.36
(v)		unts due on the relevant Interest Payment Date, to pay, pro rata and p al Amount Outstanding on the Class X Notes has been reduced to zer		3,449,164.28	3,340,481.53
(w)		ent Date falling within a Determination Period, all remaining amounts in ant Date as Available Revenue Receipts; and	to be credited to the Deposit Account to be	0.00	0.00
(x)		nent Date prior to (but excluding) the Optional Redemption Date any of e RC1 Residual Certificates and thereafter, any excess amounts pro- ertificates.			
	RC1 Payments			0.00	0.00
	RC2 Payments			0.00	0.00
			Total paid	7,354,216.82	6,663,929.21
YCAS	s Spread (%)	0.00%			
	Certificates	193.664.70			





Monthly Investor Report

		This IPD	Last IPD
vaila	ble Redemption Receipts	46,187,797.34	42,792,130.90
(a)	first, subject to the Class A and Class B Liquidity Reserve Fund Trigger Event having occurred, to credit the Class A and Class B Liquidity Reserve Fund Ledger up to the Class A and Class B Liquidity Reserve Fund Required Amount;	0.00	0.00
(b)	second, any Principal Addition Amounts to be applied to meet any Senior Expenses Deficit;	0.00	0.00
(c)	third, in or towards repayment, pro rata and pari passu, of principal amounts outstanding on the Class A1 Notes until the Principal Amount Outstanding on the Class A1 Notes has been reduced to zero;	46,187,797.34	42,792,130.90
(d)	fourth, in or towards repayment, pro rata and pari passu, of principal amounts outstanding on the Class A2 Notes until the Principal Amount Outstanding on the Class A2 Notes has been reduced to zero;	0.00	0.00
(e)	fifth, in or towards repayment, pro rata and pari passu, of principal amounts outstanding on the Class B Notes until the Principal Amount Outstanding on the Class B Notes has been reduced to zero;	0.00	0.00
(f)	sixth, in or towards repayment, pro rata and pari passu, of principal amounts outstanding on the Class C Notes until the Principal Amount Outstanding on the Class C Notes has been reduced to zero;	0.00	0.00
(g)	seventh, in or towards repayment, pro rata and pari passu, of principal amounts outstanding on the Class D Notes until the Principal Amount Outstanding on the Class D Notes has been reduced to zero;	0.00	0.00
(h)	eighth, in or towards repayment, pro rata and pari passu, of principal amounts outstanding on the Class E Notes until the Principal Amount Outstanding on the Class E Notes has been reduced to zero;	0.00	0.00
(i)	ninth, in or towards repayment, pro rata and pari passu, of principal amounts outstanding on the Class F Notes until the Principal Amount Outstanding on the Class F Notes has been reduced to zero;	0.00	0.00
(j)	tenth, any excess amounts as Available Revenue Receipts.	0.00	0.00
	Total paid	46.187.797.34	42.792.130.90





nts and securities standing to the credit of each Swap Collateral Account	This IPD 0.00	Last IP 0.00
to pay an amount equal to any Swap Tax Credits received by the Issuer to the relevant Swap Provider;	0.00	0.00
prior to the designation of an Early Termination Date (as defined in the Swap Agreement, the Early Termination Date) in respect of the Swap Agreement, solely in or towards payment or discharge of any Return Amounts (as defined in the Swap Credit Support Annex), Interest Amounts and Distributions (as defined in the Swap Credit Support Annex), on any day, directly to the Swap Provider;	0.00	0.00
following the designation of an Early Termination Date in respect of the Swap Agreement where (A) such Early Termination Date has been designated following a Swap Provider Default or Swap Provider Downgrade Event and (B) the Issuer enters into a Replacement Swap Agreement in respect of the Swap Agreement on or around the Early Termination Date of the Swap Agreement, on the later of the day on which such Replacement Swap Agreement is entered into, the day on which a termination payment (if any) payable to the Issuer has been received and the day on which a Replacement Swap Premium (if any) payable to the Issuer has been received, in the following order of priority:		
(i) first, in or towards payment of a Replacement Swap Premium (if any) payable by the Issuer to a replacement swap provider in order to enter into a Replacement Swap Agreement with the Issuer with respect to the Swap Agreement being terminated;	0.00	0.00
(ii) second, in or towards payment of any termination payment due to the outgoing Swap Provider; and	0.00	0.00
(iii) third, the surplus (if any) on such day to be transferred to the Deposit Account to be applied as Available Revenue Receipts;	0.00	0.00
following the designation of an Early Termination Date in respect of the Swap Agreement where: (A) such Early Termination Date has been designated otherwise than as a result of one of the events specified at item (c)(A) above , and (B) the Issuer enters into a Replacement Swap Agreement in respect of the Swap Agreement on or around the Early Termination Date of the Swap Agreement, on the later of the day on which such Replacement Swap Agreement is entered into, the day on which a termination payment (if any) payable to the Issuer has been received and the day on which a Replacement Swap Premium (if any) payable to the Issuer has been received, in the following order of priority:		
(i) first, in or towards payment of any termination payment due to the outgoing Swap Provider;	0.00	0.00
(ii) second, in or towards payment of a Replacement Swap Premium (if any) payable by the Issuer to a replacement swap provider in order to enter into a Replacement Swap Agreement with the Issuer with respect to the Swap Agreement being terminated; and	0.00	0.00
(iii) third, any surplus on such day to be transferred to the Deposit Account to be applied as Available Revenue Receipts;	0.00	0.00
following the designation of an Early Termination Date in respect of the Swap Agreement for any reason where the Issuer does not enter into a Replacement Swap Agreement in respect of the Swap Agreement on or around the Early Termination Date of the Swap Agreement and, on the date on which the relevant payment is due, in or towards payment of any termination payment due to the outgoing Swap Provider; and	0.00	0.00
	prior to the designation of an Early Termination Date (as defined in the Swap Agreement, the Early Termination Date) in respect of the Swap Agreement, solely in or towards payment or discharge of any Return Amounts (as defined in the Swap Credit Support Annex), Interest Amounts and Distributions (as defined in the Swap Credit Support Annex), on any day, directly to the Swap Provider; following the designation of an Early Termination Date in respect of the Swap Agreement where (A) such Early Termination Date has been designated following a Swap Provider Default or Swap Provider Downgrade Event and (B) the Issuer enters into a Replacement Swap Agreement in respect of the Swap Agreement on the Swap Agreement, on the later of the day on which such Replacement Swap Agreement is entered into, the day on which a termination payment (if any) payable to the Issuer has been received and the day on which a Replacement Swap Agreement Swap Premium (if any) payable to the Issuer has been received and the day on which a termination payment (if any) payable to the Issuer has been received and the day on which a Replacement Swap Agreement the Issuer with respect to the Swap Agreement being terminated; (i) first, in or towards payment of a Replacement Swap Premium (if any) payable by the Issuer to a replacement swap provider in order to enter into a Replacement Swap Agreement the Issuer with respect of the Swap Agreement where: (A) such Early Termination Date has been designated otherwise than as a result of one of the event specified at item (c)(A) above , and (B) the Issuer enters into a Replacement Swap Agreement on a raround the Early Termination Date of the Swap Agreement, on the later of the day on which such Replacement Swap Agreement on a round the Early Termination Date of the Swap Agreement, on the later of the day on which such Replacement Swap Agreement in cespect of the Swap Agreement on or around the Early Termination Date of the Swap Agreement, on the later of the day on which such Replacement Swap Agreement inc	to pay an amount equal to any Swap Tax Credits received by the Issuer to the relevant Swap Provider; 0.00 prior to the designation of an Early Termination Date (as defined in the Swap Agreement, the Early Termination Date) in respect of the Swap 0.00 Agreement, solely in or towards payment or discharge of any Return Amounts (as defined in the Swap Credit Support Annex), Interest Amounts 0.00 following the designation of an Early Termination Date in respect of the Swap Agreement where (A) such Early Termination Date has been 0.00 respect of the Swap Agreement on or around the Early Termination Date of the Swap Agreement, on the later of the day on which a termination payment (if any) payable to the Issuer has been received and the day on which a termination payment (if any) payable to the Issuer has been received and the day on which a Replacement Swap Agreement with respect to the Swap Agreement bing terminated; 0.00 (i) first, in or towards payment of a Replacement Swap Premium (if any) payable to the Issuer has been received, in the following order of priority: 0.00 (ii) second, in or towards payment of any termination payment due to the outgoing Swap Provider; and 0.00 (iii) second, in or towards payment on around the Early Termination Date in Respect of the Swap Agreement, on the later of the day on which such Respect of the Swap Agreement such as been received and the designation of an Early Termination Date in respect of the Swap Agreement such as been received and the day on which a termination payment (if any) payable to the Issuer has been received; 0.00 (ii) first, in or towards payment





Monthly Investor Report

		September 2022
Swap Collateral Account Priority of Payments		
(i) first, in or towards payment of a Replacement Swap Premium (if any) payable by the Issuer to a replacement swap provider in order to enter into a Replacement Swap Agreement with the Issuer with respect to the Swap Agreement; and	0.00	0.00
(ii) second, any surplus remaining after payment of such Replacement Swap Premium to be transferred to the Deposit Account to be applied as Available Revenue Receipts, provided that for so long as the Issuer does not enter into a Replacement Swap Agreement with respect to the Swap Agreement, on each Swap Payment Date, the Issuer (or the Cash Manager on its behalf) will be permitted to withdraw an amount from the Swap Collateral Account (which shall be debited to the Swap Collateral Ledger), equal to the excess of the Swap Provider Swap Amount over the Issuer Swap Amount which would have been paid by the Swap Provider to the Issuer on such Swap Payment Date but for the designation of an Early Termination Date under the Swap Agreement, such surplus to be transferred to the Deposit Account to be applied as Available Revenue Receipts; and provided further that for so long as the Issuer does not enter into a Replacement Swap Agreement with respect to the Swap Agreement on or prior to the earlier of: (A) the Calculation Date immediately before the Interest Payment Date on which the Principal Amount Outstanding of all Collateralised Notes would be reduced to zero (taking into account any Swap Collateral Account Surplus to be applied as Available Revenue Receipts on such Interest Payment Date); or (B) the day on which an Enforcement Notice is given pursuant to Condition 11 (Events of Default); or (C) the date on which the Current Balance of the Fixed Rate Loans (excluding any Enforced Loans) is reduced to zero, then the amount standing to the credit of such Swap Collateral Account on such day shall be transferred to the Deposit Account to be applied as Available Revenue Receipts as soon as reasonably practicable thereafter.	0.00	0.00

Total paid 0.00

0.00





Monthly Investor Report

ll an	ounts received or recovered	This IPD 0.00	Last IPD 0.00
(a)	first, in or towards satisfaction, pro rata and pari passu, according to the respective amounts thereof of:		
	(i) any fees, costs, charges, Liabilities, expenses and all other amounts then due and payable to the Note Trustee, Receiver and any Appointee under the provisions of the Trust Deed and the other Transaction Documents, together with (if payable) VAT thereon as provided therein; and	0.00	0.00
	(ii) any fees, costs, charges, Liabilities, expenses and all other amounts then due and payable to the Security Trustee, Receiver and any Appointee under the provisions of the Deed of Charge and the other Transaction Documents, together with (if payable) VAT thereon as provided therein;	0.00	0.00
(b)	second, in or towards satisfaction, pro rata and pari passu, according to the respective amounts thereof of:		
	(i) any remuneration then due and payable to the Agent Bank, the Registrar and the Paying Agents and any costs, charges, Liabilities and expenses then due and payable to them under the provisions of the Agency Agreement, together with (if payable) VAT thereon as provided therein;	0.00	0.00
	(ii) any amounts then due and payable to the Cash Manager and any fees, costs, charges, Liabilities and expenses then due under the provisions of the Cash Management Agreement, together with VAT (if payable) thereon as provided therein;	0.00	0.00
	(iii) any amounts then due and payable to the Servicer and any fees (including the Servicer Fee), costs, charges, Liabilities and expenses then due under the provisions of the Servicing Agreement, together with VAT (if payable) as provided therein;	0.00	0.00
	(iv) any amounts then due and payable to the Back-Up Servicer Facilitator and any fees, costs, charges, Liabilities and expenses then due under the provisions of the Servicing Agreement, together with (if payable) VAT thereon as provided therein;	0.00	0.00
	(v) any amounts then due and payable to the Corporate Services Provider and any fees, costs, charges, Liabilities and expenses then due and payable to the Corporate Services Provider under the provisions of the Corporate Services Agreement together with (if payable) VAT thereon as provided therein;	0.00	0.00
	(vi) any amounts then due and payable to the Issuer Account Bank and any fees, costs, charges, Liabilities and expenses then due and payable to the Issuer Account Bank under the provisions of the Bank Account Agreement, together with (if payable) VAT thereon as provided therein; and	0.00	0.00
	(vii) if applicable, the fees, costs, liabilities and expenses of the securitisation repository or any other third-party website provider;	0.00	0.00
(c)	third, to pay in or towards satisfaction of any amounts due to the Swap Provider in respect of the Swap Agreement (including any termination payment due and payable by the Issuer to the extent it is not satisfied by any payments by the Issuer to the Swap Provider under the Swap	0.00	0.00





Monthly Investor Report

(d)	fourth, to pay, pro rata and pari passu, according to the respective outstanding amounts thereof interest and principal due and payable on the Class A1 Notes and the Class A2 Notes until the Principal Amount Outstanding on the Class A1 Notes and the Class A2 Notes has been reduced to zero;		
	Class A1 Notes Interest	0.00	0.00
	Class A2 Notes Interest	0.00	0.00
	Class A1 Notes Principal	0.00	0.00
	Class A2 Notes Principal	0.00	0.00
(e)	fifth, to pay, pro rata and pari passu, according to the respective outstanding amounts thereof, interest and principal due and payable on the Class B Notes until the Principal Amount Outstanding on the Class B Notes has been reduced to zero;		
	Class B Notes Interest	0.00	0.00
	Class B Notes Principal	0.00	0.00
(f)	sixth, to pay, pro rata and pari passu, according to the respective outstanding amounts thereof, interest and principal due and payable on the Class C Notes until the Principal Amount Outstanding on the Class C Notes has been reduced to zero;		
	Class C Notes Interest	0.00	0.00
	Class C Notes Principal	0.00	0.00
(g)	seventh, to pay, pro rata and pari passu, according to the respective outstanding amounts thereof, interest and principal due and payable on the Class D Notes until the Principal Amount Outstanding on the Class D Notes has been reduced to zero;		
	Class D Notes Interest	0.00	0.00
	Class D Notes Principal	0.00	0.00
(h)	eighth, to pay, pro rata and pari passu, according to the respective outstanding amounts thereof, interest and principal due and payable on the Class E Notes until the Principal Amount Outstanding on the Class E Notes has been reduced to zero;		
	Class E Notes Interest	0.00	0.00
	Class E Notes Principal	0.00	0.00
(i)	ninth, to pay, pro rata and pari passu, according to the respective outstanding amounts thereof, interest and principal due and payable on the Class F Notes until the Principal Amount Outstanding on the Class F Notes has been reduced to zero;		
	Class F Notes Interest	0.00	0.00
	Class F Notes Principal	0.00	0.00
(j)	tenth, to pay in accordance with the terms of the Swap Agreement to the Swap Provider in respect of any Hedge Subordinated Amounts (to the extent not satisfied by payment to the Swap Provider by the Issuer of any applicable amount under the Swap Collateral Account Priority of Payments);	0.00	0.00
(k)	eleventh, to pay, pro rata and pari passu, according to the respective outstanding amounts thereof, interest and principal due and payable on the Class X Notes until the Principal Amount Outstanding on the Class X Notes has been reduced to zero;		
	Class X Notes Interest	0.00	0.00





				September 202
	Post-Enforcement Priority of Payments			
	Class X Notes Principal		0.00	0.00
(I)	twelfth, to pay the Issuer Profit Amount; and		0.00	0.00
(m)	thirteenth, on any Interest Payment Date prior to (but excluding) the Optional Redemption Date to pay any excess amounts, pro rata and passu as RC1 Payments to the holders of the RC1 Residual Certificates and thereafter to pay any excess amounts, pro rata and pari pass such Interest Payment Date, as RC2 Payments to the holders of the RC2 Residual Certificates.			
	RC1 Payments		0.00	0.00
	RC2 Payments		0.00	0.00
	т	otal paid	0.00	0.00





Monthly Investor Report

		Pontolio	Analysis	
Current Balance	Current Balance	Current Balance (%)	Number of Accounts	Number of Accounts (%)
0 <=x< 75,000	24,222,200.18	1.73%	379	6.54%
75,000 <=x< 100,000	58,440,327.02	4.17%	669	11.54%
100,000 <=x< 125,000	63,489,521.64	4.53%	566	9.76%
125,000 <=x< 150,000	67,396,517.18	4.81%	493	8.50%
150,000 <=x< 175,000	65,150,886.72	4.65%	402	6.93%
175,000 <=x< 200,000	75,867,992.76	5.41%	406	7.00%
200,000 <=x< 225,000	84,309,189.02	6.01%	398	6.86%
225,000 <=x< 250,000	82,321,267.51	5.87%	348	6.00%
250,000 <=x< 275,000	80,103,531.08	5.71%	305	5.26%
275,000 <=x< 300,000	82,165,213.06	5.86%	286	4.93%
300,000 <=x< 325,000	81,618,845.99	5.82%	262	4.52%
325,000 <=x< 350,000	82,271,905.04	5.87%	244	4.21%
350,000 <=x< 375,000	68,775,405.45	4.90%	190	3.28%
375,000 <=x	486,246,197.24	34.67%	851	14.67%
Total	1,402,378,999.89	100.00%	5,799	100.00%

Original Balance	Current Balance	Current Balance (%)	Number of Accounts	Number of Accounts (%)
0 <=x< 75,000	21,973,634.38	1.57%	339	5.85%
75,000 <=x< 100,000	57,763,009.38	4.12%	670	11.55%
100,000 <=x< 125,000	63,075,147.23	4.50%	568	9.79%
125,000 <=x< 150,000	67,757,300.55	4.83%	501	8.64%
150,000 <=x< 175,000	65,798,137.44	4.69%	409	7.05%
175,000 <=x< 200,000	75,536,489.64	5.39%	406	7.00%
200,000 <=x< 225,000	85,727,045.83	6.11%	407	7.02%
225,000 <=x< 250,000	80,867,036.94	5.77%	345	5.95%
250,000 <=x< 275,000	79,919,703.36	5.70%	305	5.26%
275,000 <=x< 300,000	83,433,198.31	5.95%	292	5.04%
300,000 <=x< 325,000	82,944,861.96	5.91%	269	4.64%
325,000 <=x< 350,000	83,144,708.79	5.93%	247	4.26%
350,000 <=x< 375,000	67,890,546.68	4.84%	188	3.24%
375,000 <=x	486,548,179.40	34.69%	853	14.71%
Total	1,402,378,999.89	100.00%	5,799	100.00%





Canterbury Finance No.4 PLC Monthly Investor Report

		Portfolio	Analysis	
Original LTV	Current Balance	Current Balance (%)	Number of Accounts	Number of Accounts (%
0 <=x< 60%	99,705,920.93	7.11%	409	7.05%
60% <=x< 65%	70,896,680.68	5.06%	237	4.09%
65% <=x< 70%	111,062,895.38	7.92%	366	6.31%
70% <=x< 75%	195,473,516.04	13.94%	667	11.50%
75% <=x< 80%	827,463,806.94	59.00%	3,682	63.49%
80% <=x<85%	80,024,372.07	5.71%	348	6.00%
85% <=x< 100%	17,751,807.85	1.27%	90	1.55%
Total	1,402,378,999.89	100.00%	5,799	100.00%
Current LTV	Current Balance	Current Balance (%)	Number of Accounts	Number of Accounts (%
0 <=x< 60%	146,833,385.95	10.47%	608	10.48%
60% <=x< 65%	112,750,161.81	8.04%	406	7.00%
65% <=x< 70%	273,019,361.88	19.47%	1,127	19.43%
70% <=x< 75%	543,464,091.48	38.75%	2,243	38.68%
75% <=x< 80%	300,734,013.01	21.44%	1,317	22.71%
80% <=x<85%	22,490,242.55	1.60%	88	1.52%
85% <=x< 90%	2,707,225.16	0.19%	9	0.16%
90% <=x< 95%	380,518.05	0.03%	1	0.02%
95% <=x	0.00	0.00%	0	0.00%
Total	1,402,378,999.89	100.00%	5,799	100.00%
Origination Year	Current Balance	Current Balance (%)	Number of Accounts	Number of Accounts (%
<=2017	0.00	0.00%	0	0.00%
2017	58,951,374.97	4.20%	232	4.00%
2018	434,673,497.61	31.00%	1,630	28.11%
2019	163,230,074.97	11.64%	564	9.73%
2020	407,829,981.93	29.08%	1,772	30.56%
2021	337,694,070.41	24.08%	1,601	27.61%
Total	1,402,378,999.89	100.00%	5,799	100.00%





Monthly Investor Report

		Portfolio	Analysis	
Original Term (years)	Current Balance	Current Balance (%)	Number of Accounts	Number of Accounts (%)
0 <=x< 15	110,341,708.83	7.87%	449	7.74%
15 <=x< 17	83,769,896.46	5.97%	359	6.19%
17 <=x< 19	37,376,839.95	2.67%	151	2.60%
19 <=x< 21	217,466,547.30	15.51%	844	14.55%
21 <=x< 23	29,520,999.46	2.11%	120	2.07%
23 <=x< 25	34,943,189.08	2.49%	130	2.24%
25 <=x< 27	717,252,293.49	51.15%	2,979	51.37%
27 <=x< 29	8,968,278.13	0.64%	37	0.64%
29 <=x	162,739,247.19	11.60%	730	12.59%
Total	1,402,378,999.89	100.00%	5,799	100.00%
Remaining Term (years)	Current Balance	Current Balance (%)	Number of Accounts	Number of Accounts (%)
0 <=x< 5	19,247,349.96	1.37%	71	1.22%
5 <=x< 8	34,258,432.39	2.44%	120	2.07%
8 <=x< 11	58,490,236.99	4.17%	261	4.50%
11 <=x< 14	89,524,635.15	6.38%	391	6.74%
14 <=x< 17	132,179,768.35	9.43%	479	8.26%
17 <=x< 20	161,446,841.47	11.51%	652	11.24%
20 <=x< 23	403,618,647.60	28.78%	1,536	26.49%
23 <=x< 26	350,842,153.94	25.02%	1,609	27.75%
26 <=x	152,770,934.04	10.89%	680	11.73%
Total	1,402,378,999.89	100.00%	5,799	100.00%
Repayment Type	Current Balance	Current Balance (%)	Number of Accounts	Number of Accounts (%)
Repayment	57,032,179.50	4.07%	367	6.33%
Interest Only	1,344,724,188.32	95.89%	5,426	93.57%
Part & Part	622,632.07	0.04%	6	0.10%
Total	1,402,378,999.89	100.00%	5,799	100.00%





Monthly Investor Report

A 11 1 1	A (B)	A (B) (#)	N 1 7 4 1	
Current Interest	Current Balance	Current Balance (%)	Number of Accounts	Number of Accounts (%)
0.00% <=x< 2.50%	0.00	0.00%	0	0.00%
2.50% <=x< 3.00%	0.00	0.00%	0	0.00%
3.00% <=x< 3.25%	40,677,383.39	2.90%	301	5.19%
3.25% <=x< 3.50%	29,009,333.96	2.07%	168	2.90%
3.50% <=x< 3.75%	297,453,931.20	21.21%	1,346	23.21%
3.75% <=x< 4.00%	778,354,131.45	55.50%	2,831	48.82%
4.00% <=x< 4.25%	39,986,236.00	2.85%	142	2.45%
4.25% <=x< 4.50%	66,836,820.82	4.77%	254	4.38%
4.50% <=x< 4.75%	35,831,451.39	2.56%	186	3.21%
4.75% <=x< 5.00%	28,233,143.83	2.01%	122	2.10%
5.00% <=x	85,996,567.85	6.13%	449	7.74%
Total	1,402,378,999.89	100.00%	5,799	100.00%
Current Margin Over Rel	Current Balance	Current Balance (%)	Number of Accounts	Number of Accounts (%)
0.00% <=x< 2.50%	111,911,837.26	7.98%	520	8.97%
2.50% <=x< 3.00%	0.00	0.00%	0	0.00%
3.00% <=x< 3.25%	40,677,383.39	2.90%	301	5.19%
3.25% <=x< 3.50%	29,009,333.96	2.07%	168	2.90%
3.50% <=x< 3.75%	297,453,931.20	21.21%	1,346	23.21%
3.75% <=x< 4.00%	778,354,131.45	55.50%	2,831	48.82%
4.00% <=x< 4.25%	39,986,236.00	2.85%	142	2.45%
4.25% <=x< 4.50%	45,963,981.99	3.28%	182	3.14%
4.50% <=x< 4.75%	7,558,343.45	0.54%	38	0.66%
4.75% <=x< 5.00%	0.00	0.00%	0	0.00%
5.00% <=x	51,463,821.19	3.67%	271	4.67%
Total	1,402,378,999.89	100.00%	5,799	100.00%
Interest Rate Index	Current Balance	Current Balance (%)	Number of Accounts	Number of Accounts (%)
SVR	111,911,837.26	7.98%	520	8.97%
Fixed	1,290,467,162.63	92.02%	5,279	91.03%
Total	1,402,378,999.89	100.00%	5,799	100.00%





Monthly Investor Report

		Portfolio	Analysis	
Loan Purpose	Current Balance	Current Balance (%)	Number of Accounts	Number of Accounts (%)
Purchase	583,805,424.06	41.63%	2,541	43.82%
Re-Mortgage	818,573,575.83	58.37%	3,258	56.18%
Total	1,402,378,999.89	100.00%	5,799	100.00%
Buy-To-Let	Current Balance	Current Balance (%)	Number of Accounts	Number of Accounts (%)
Yes	1,402,378,999.89	100.00%	5,799	100.00%
No	0.00	0.00%	0	0.00%
Total	1,402,378,999.89	100.00%	5,799	100.00%
Arrears Multiple	Current Balance	Current Balance (%)	Number of Accounts	Number of Accounts (%)
x <=0	1,378,729,847.18	98.31%	5,704	98.36%
0 <x< 1<="" td=""><td>5,299,041.94</td><td>0.38%</td><td>23</td><td>0.40%</td></x<>	5,299,041.94	0.38%	23	0.40%
1 <=x< 2	10,876,268.76	0.78%	39	0.67%
2 <=x<3	4,010,310.01	0.29%	20	0.34%
3 <=x	3,463,532.00	0.25%	13	0.22%
Total	1,402,378,999.89	100.00%	5,799	100.00%
Self-Certified Product	Current Balance	Current Balance (%)	Number of Accounts	Number of Accounts (%)
Yes	0.00	0.00%	0	0.00%
No	1,402,378,999.89	100.00%	5,799	100.00%
No Data	0.00	0.00%	0	0.00%
Total	1,402,378,999.89	100.00%	5,799	100.00%
Valuation Type	Current Balance	Current Balance (%)	Number of Accounts	Number of Accounts (%)
Full, Internal and External	1,396,667,619.27	99.59%	5,763	99.38%
Desktop	5,711,380.62	0.41%	36	0.62%
Total	1,402,378,999.89	100.00%	5,799	100.00%





Monthly Investor Report

		Portfolio	Analysis	
Region	Current Balance	Current Balance (%)	Number of Accounts	Number of Accounts (%)
East	121,060,832.25	8.63%	541	9.33%
East Midlands	56,539,817.51	4.03%	376	6.48%
London	744,119,085.55	53.06%	2,015	34.75%
North East	12,772,011.53	0.91%	129	2.22%
North West	84,845,882.04	6.05%	670	11.55%
Scotland	0.00	0.00%	0	0.00%
South East	168,930,706.97	12.05%	683	11.78%
South West	76,732,396.97	5.47%	372	6.41%
Wales	29,907,147.41	2.13%	243	4.19%
West Midlands	74,120,598.77	5.29%	496	8.55%
Yorkshire and the Humber	33,350,520.89	2.38%	274	4.72%
Total	1,402,378,999.89	100.00%	5,799	100.00%
Seasoning (years)	Current Balance	Current Balance (%)	Number of Accounts	Number of Accounts (%)
0 <=x< 1	0.00	0.00%	0	0.00%
1 <=x< 2	583,819,104.49	41.63%	2,696	46.49%
2 <=x< 3	175,267,082.68	12.50%	712	12.28%
4 <=x	643,292,812.72	45.87%	2,391	41.23%
Total	1,402,378,999.89	100.00%	5,799	100.00%
Employment Type	Current Balance	Current Balance (%)	Number of Accounts	Number of Accounts (%)
Self Employed	376,340,850.16	26.84%	1,395	24.06%
Employed	211,423,624.67	15.08%	889	15.33%
Other	814,614,525.06	58.09%	3,515	60.61%
Total	1,402,378,999.89	100.00%	5,799	100.00%





Monthly Investor Report

First-time Buyer	Current Balance	Current Balance (%)	Number of Accounts	Number of Accounts (%)	
Yes	0.00	0.00%	0	0.00%	
No	1,402,378,999.89	100.00%	5,799	100.00%	
Total	1,402,378,999.89	100.00%	5,799	100.00%	-
Date Current Balance		31/08/2022	Weighted Average Seaso		2.82
Current Balance		1,402,378,999.89	Weighted Average Remai		20.31
			• •		20.31 1,402,378,999.89
Current Balance Number of Accounts	9	1,402,378,999.89 5,799	Weighted Average Remai Buy To Let	ning Maturity (yrs)	





DISCLAIMER

U.S. Bank Global Corporate Trust is a trading name of U.S. Bank Global Corporate Trust Limited and Elavon Financial Services DAC (each a U.S. Bancorp group company). U.S. Bank Global Corporate Trust Limited is a limited company registered in England and Wales having the registration number 05521133 and a registered address of 125 Old Broad Street, Fifth Floor, London, EC2N 1AR. U.S. Bank Global Corporate Trust Limited, Dublin Branch is registered in Ireland with the Companies Registration Office under Reg. No. 909340 with its registered office at Building 8, Cherrywood Business Park, Loughlinstown, Dublin 18, Ireland D18 W319. Elavon Financial Services DAC (a U.S. Bancorp Company), trading as U.S. Bank Global Corporate Trust, is regulated by the Central Bank of Ireland. Registered in Ireland with the Companies Registration Office, Reg. No. 418442. The liability of the member is limited. Registered Office: Building 8, Cherrywood Business Park, Loughlinstown, Dublin 18, Ireland D18 W319. Directors: A list of names and personal details of every director of the company is available for inspection to the public at the company's registered office for a nominal fee.

In the UK, Elavon Financial Services DAC trades as U.S. Bank Global Corporate Trust through its UK Branch from its establishment at 125 Old Broad Street, Fifth Floor, London, EC2N 1AR (registered with the Registrar of Companies for England and Wales under Registration No. BR020005). Authorised and regulated by the Central Bank of Ireland. Authorised by the Prudential Regulation Authority and with deemed variation of permission. Subject to regulation by the Financial Conduct Authority and limited regulation by the Prudential Regulation Authority. Details of the Temporary Permissions Regime, which allows EEA-based firms to operate in the UK for a limited period while seeking full authorisation, are available on the Financial Conduct Authority's website. All banking services are provided through Elavon Financial Services DAC. U.S. Bank Global Corporate Trust Limited is a Trust Corporation and not banking institutions and is not authorised to carry on banking business in the United Kingdom, Ireland or any other jurisdiction.