

Report for Distribution dated Mar 18, 2024







Monthly Investor Report

March 2024

Analyst Eunice Odunlami eunice.odunlami@usbank.com

44.207.330.2384

U.S. Bank Global Corporate Trust Address

5th Floor 125 Old Broad Street London, EC2N 1AR

Distribution Date 18-Mar-24 U.S. Bank Global Corporate Trust Website

https://pivot.usbank.com

General Information	
Interest Payment Date:	18-Mar-24
Prior Interest Payment Date:	n.a.
Next Interest Payment Date:	16-Apr-24
Distribution Count:	1
Closing Date:	1-Feb-24
Final Maturity Date:	16-Jul-60
Interest Determination Date:	11-Mar-24
Next Interest Determination Date:	9-Apr-24
Index:	Compounded Daily SONIA
Currency:	GBP (£)

Content	
Deal Summary	2
Deal Performance Summary - Last 4 IPD	3
Collateral Performance Graphs	4
Delinquencies Graphs	5
Deal Counterparties	6
Note Distribution Detail	7
Note Interest Reconciliation - Accrual	8
Note Interest Reconciliation - Deferred	9
Note Principal Reconciliation	10
Ratings Information	11
Cash Reconciliation	12
Other Required Information	13
Mortgage Principal Analysis	14
Principal Deficiency Ledger	15
Reserve Fund Ledger	16
Triggers	17
Portfolio Performance	18-19
Collateral Report	20-21
Prepayment Rate (CPR)	22
Pre-Enforcement Revenue Priority of Payments	23-24
Pre-Enforcement Redemption Priority of Payments	25
Post-Enforcement Priority of Payments	26-27
Swap Collateral Account Priority of Payments	28-29
Portfolio Analysis	30-31





Monthly Investor Report

March 2024

	Deal Summary									
Notes	Original Principal Balance	Credit Enhancement on Closing	Fitch/Moody' Rating		Outstanding Principal Balance	Pool Factor	Current Credit Enhancement		loody's Ratings	Fitch/Moody's Watch
Class A	447,130,000.00	13.25%	AAA	Aaa	445,888,613.36	0.997224	13.28%	AAA	Aaa	
Class Z	60,967,000.00	1.25%	NR	NR	60,967,000.00	1.000000	1.25%	NR	NR	
Class X	38,226,000.00	0.00%	NR	NR	25,257,641.30	0.660745	0.00%	NR	NR	
										<u> </u>

Total 546,323,000.00 532,113,254.66

Page 2 of 38 3/15/2024 9:49 AM





Monthly Investor Report

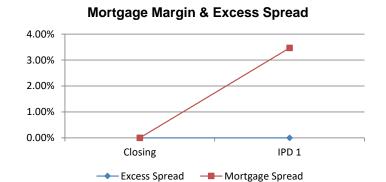
	Dea	l Performance Summary -	Last 4 IPD		
Delinguage	Cut off	IPD 1	IPD 2	IPD 3	IPD 4
Delinquencies 1-2 Months in Arrears		0.19%			
2-3 Months in Arrears		0.00%			
3-4 Months in Arrears		0.00%			
4+ Months in Arrears		0.00%			
Excess Spread					
Amount during Period		0.00			
Percentage of Pool (Annualised)		0.00%			
Constant Prepayment Rate (CPR)					
Period		2.50%			
Since Cut off		2.50%			
Principal Payment Rate (PPR)					
Total Principal Payments in Period		1,241,386.64			
Principal Cut off Balance	508,100,519.70	506,859,133.06			
Percentage of Cut off Balance (%)		0.24%			
Payment Rate					
Percentage of Interest Due (%)		100.00%			
Cumulative Losses					
Percentage of Initial Principal Balance (%)		0.00%			

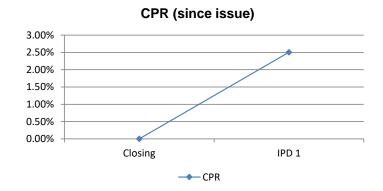


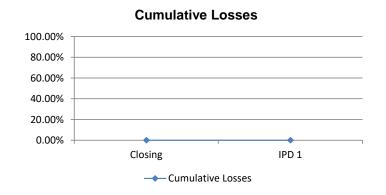


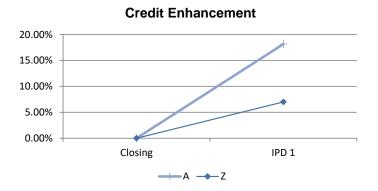
March 2024

Collateral Performance Graphs









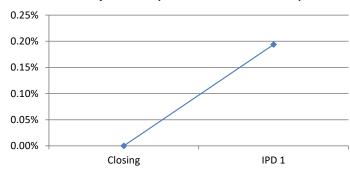




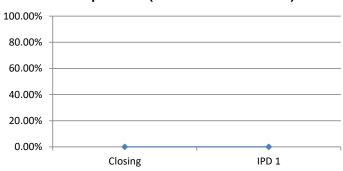
March 2024

Delinquencies Graphs

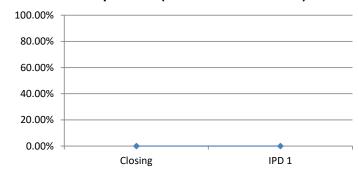
Delinquencies (1-2 Months in Arrears)



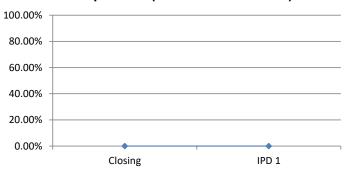
Delinquencies (2-3 Months in Arrears)



Delinquencies (3-4 Months in Arrears)



Delinquencies (4+ Months in Arrears)







Monthly Investor Report

		eal Counterpar	Moody's		Fitch			
		Long-	Short-	Rating	Long-	Short-	Rating	
Role	Counterparty	Term	Term	Trigger	Term	Term	Trigger	comments
Issuer	PMF 2024-1 PLC							
Holdings	PMF Holdings 2024-1 Limited							
Servicer	Charter Court Financial Services Limited							
Seller	Charter Court Financial Services Limited							
Cash Manager	U.S. Bank Global Corporate Trust Limited							
Swap Provider	Royal Bank of Canada	Aa1	P-1	A3	AA	F1+		
Issuer Account Bank	Elavon Financial Services DAC, UK Branch	A2	P-1	A3/P-1	A+	F1	A/F1	
Collection Account Bank	Barclays Bank PLC							
Security Trustee	U.S. Bank Trustees Limited							
Note Trustee	U.S. Bank Trustees Limited							
Principal Paying Agent	Elavon Financial Services DAC, UK Branch							
Agent Bank	Elavon Financial Services DAC, UK Branch							
Registrar	Elavon Financial Services DAC, UK Branch							
Corporate Services Provider	CSC Capital Markets UK Limited							
Back-Up Servicer Facilitator	CSC Capital Markets UK Limited							
Share Trustee	CSC Corporate Services (UK) Limited							
Arranger	Merrill Lynch International							
Joint Lead Manager	Merrill Lynch International							
Joint Lead Manager	Barclays Bank PLC							
Joint Lead Manager	Banco Santander, S.A.							





Monthly Investor Report

	Note Distribution Detail								
Notes	ISIN / Common Code	Original Principal Balance	No. Of Notes	Beginning Principal Balance	Total Principal Distribution	Ending Principal Balance	Total Interest Distribution		
Class A	XS2701158029 / 270115802	447,130,000.00	4,471	447,130,000.00	1,241,386.64	445,888,613.36	3,485,061.07		
Class Z	XS2701158375 / 270115837	60,967,000.00	610	60,967,000.00	0.00	60,967,000.00	0.00		
Class X	XS2701158615 / 270115861	38,226,000.00	382	38,226,000.00	12,968,358.70	25,257,641.30	0.00		
Total		546,323,000.00	5,463	546,323,000.00	14,209,745.34	532,113,254.66	3,485,061.07		





Monthly Investor Report

	Note Interest Reconciliation - Accrual								
				Note interest Neconc	mation - Accidai				
Notes	ISIN / Common Code	Method	Days	Beginning Principal Balance	Rate of Interest	Total Interest Accrued	Other Interest	Total Interest Distribution	
Class A	XS2701158029 / 270115802	Actual/365 (Fixed)	46	447,130,000.00	6.18460%	3,485,061.07	0.00	3,485,061.07	
Class Z	XS2701158375 / 270115837	Actual/365 (Fixed)	46	60,967,000.00	0.00000%	0.00	0.00	0.00	
Class X	XS2701158615 / 270115861	Actual/365 (Fixed)	46	38,226,000.00	0.00000%	0.00	0.00	0.00	
Γotal				546,323,000.00		3,485,061.07	0.00	3,485,061.07	





Monthly Investor Report

March 2024

Note Interest Reconciliation - Deferred

Notes	ISIN / Common Code	Beginning Deferred Interest	Interest Accrued on Deferred Interest	Current Period Deferred Interest	Deferred Interest Payments	Ending Deferred Interest
Class A	XS2701158029 / 270115802	0.00	0.00	0.00	0.00	0.00
Class Z	XS2701158375 / 270115837	0.00	0.00	0.00	0.00	0.00
Class X	XS2701158615 / 270115861	0.00	0.00	0.00	0.00	0.00
Total		0.00	0.00	0.00	0.00	0.00





Monthly Investor Report

	Note Principal Reconciliation								
Notes	Beginning Principal Balance	Total Principal Distribution	Ending Principal Balance	Credit S Original (1)	Support Current (2)				
Class A	447,130,000.00	1,241,386.64	445,888,613.36	13.25%	13.28%				
Class Z	60,967,000.00	0.00	60,967,000.00	1.25%	1.25%				
Class X	38,226,000.00	12,968,358.70	25,257,641.30	0.00%	0.00%				
Total	546,323,000.00	14,209,745.34	532,113,254.66						

⁽¹⁾ Determined as follows: Original Principal Balance of all subordinate classes/Total Original Principal Balance

⁽²⁾ Determined as follows: Ending Principal Balance of all subordinate classes/Total Ending Principal Balance





Monthly Investor Report

	Ratings Information								
Notes	ISIN / Common Code	Original R Fitch	atings Moody's	Ratings Change / Fitch	Change Date ¹ Moody's				
Class A	XS2701158029 / 270115802	AAA	Aaa						
Class Z	XS2701158375 / 270115837	NR	NR						
Class X	XS2701158615 / 270115861	NR	NR		_				

¹ Changed ratings provided on this report are based on information provided by the applicable rating agency via electronic transmission. It shall be understood that this transmission will generally have been provided to U.S. Bank Trustees Limited within 30 days of the payment date listed on this statement. Because ratings may have changed during the 30 day window, or may not be being provided by the rating agency in an electronic format and therefore not being updated on this report, U.S. Bank Trustees Limited recommends that investors obtain current rating information directly from the rating agency.





Monthly Investor Report

March 2024

	Cash Rec	onciliation	
Available Collections		Distributions	
Available Revenue Receipts		Amounts Distributed by the Issuer	
(a) Revenue Receipts	3,219,033.39	(see Other Required Information page for further detail)	
(b) Interest accrued on the Issuer Accounts	82,797.77	Amounts Distributed by the Issuer	1,757,917.4
(c) Amounts received under the Swap Agreement	3,318,001.57		
(d) Debit from the General Reserve Fund Required Amount ¹	0.00	Distributions to Noteholders	
(e) General Reserve Fund Excess Amount	0.00	Interest Distribution	3,485,061.0
(f) Reconciliation Amounts deemed to be Available Revenue Receipts	0.00	Principal Distribution	14,209,745.34
(g) Item (o) of the Pre-Enforcement Revenue Priority of Payments	0.00	Distributions to Noteholders	17,694,806.4
(h) Optional Purchase Price	0.00		
(i) Other net income excluding Redemption Receipts	0.00	Other Distributions	
(j) Item (d) of the Pre-Enforcement Redemption Priority of Payments	0.00	Amount to the Issuer Profit Ledger	100.00
(k) Subscription proceeds of the Class X Notes on the Closing Date	11,591,814.50	Amount to the General Reserve Fund	0.00
Less		Amount to the Principal Deficiency Ledger	0.00
(I) Third Party Amounts	210.00	Item (I) of the Pre-Enforcement Revenue Priority of Payments	0.00
(m) Tax Payments not funded from Issuer Profit Ledger	0.00	Item (o) of the Pre-Enforcement Revenue Priority of Payments	0.00
(n) To remedy any overdraft in relation to Collection Accounts	0.00	Deferred Consideration	0.00
Available Revenue Receipts	18,211,437.23	Item (d) of the Pre-Enforcement Redemption Priority of Payments	0.00
		Other Distributions	100.00
vailable Redemption Receipts			
(a) Redemption Receipts	1,241,386.64		
(b) Principal Deficiency Ledger	0.00		
(c) Enhanced Amortisation Amounts	0.00		
(d) Reconciliation Amounts deemed to be Available Redemption Receip	0.00		
(e) Amount paid into the Desposit Account	0.00		
Available Redemption Receipts	1,241,386.64		
General Reserve Fund Release Amounts to cover a Revenue Deficit	0.00		
Principal Addition Amounts to cover a Senior Expenses Deficit	0.00		
¹ on the Final Redemption Date			
Total Available Collections	19,452,823.87	Total Distributions	19,452,823.8

U S Bank Global Corporate Trust http://pivot.usbank.com/

Page 12 of 38





Monthly Investor Report

	Other Required Information
Amounts Distributed by the Issuer	
Note Trustee Fee	1,800.00
Security Trustee Fee	1,800.00
Agent Bank, Registrar and Paying Agent Fee	3,000.00
Cash Manager Fee	14,500.00
Servicer Fee	101,214.28
Back-Up Servicer Facilitator Fee	0.00
Corporate Services Provider Fee	0.00
Issuer Account Bank Fee	0.00
Collection Account Bank Fee	0.00
Repository Fee	0.00
Third Party Fee	41,820.00
Transfer Costs	0.00
Amount to the Swap Provider	1,593,783.18
Amounts Distributed by the Issuer	1,757,917.46





			Maich 2024
	Mortgage Principal Analysis		
	Current Period	Since Issue	
Opening mortgage principal balance - close	508,100,519.70	508,100,519.70	
Opening mortgage principal balance - current	508,100,519.70		
Total opening mortgage principal balance	508,100,519.70	508,100,519.70	
Unscheduled payments (Redemptions)	1,072,579.85	1,072,579.85	
Scheduled payments	168,806.79	168,806.79	
Principal Losses	0.00	0.00	
Principal Recoveries	0.00	0.00	
Closing mortgage principal balance	506,859,133.06	506,859,133.06	





Monthly Investor Report

March 2024

Principal Deficiency Ledger

Page 15 of 38

Current Period Principal Deficiency

	Beginning PDL Balance	Deficiency Allocation	PDL Repayment	Ending PDL Balance	
Class Z PDL	0.00	0.00	0.00	0.00	
Class A PDL	0.00	0.00	0.00	0.00	
Total	0.00	0.00	0.00	0.00	





Monthly Investor Report

R	eserve Fund Ledger		
		Credits	Debits
Issuer Profit Ledger			
Original Issuer Profit Ledger	0.00		
Issuer Profit Ledger as at Close / Previous IPD	0.00		
Issuer Profit Amount per Current IPD	100.00		
Top ups on IPD		100.00	
Drawings			0.00
Closing Balance	100.00		
General Reserve Fund			
Original General Reserve Fund Amount	6,351,212.50		
General Reserve Fund Amount as at Close / Previous IPD	6,351,212.50		
General Reserve Fund Required Amount per Current IPD	6,351,212.50		
Top ups on IPD		0.00	
Drawings			0.00
Closing Balance	6,351,212.50		





Monthly Investor Report

	Triggers	
Event	of Default	Breach (Y/N)
(a)	subject to Condition 17 (Subordination by Deferral), if default is made in the payment of any principal or interest due in respect of the Notes and the default continues for: (i) a period of five Business Days in the case of principal, or (ii) three Business Days in the case of interest; or	No
(b)	if the Issuer fails to perform or observe any of its other obligations under these Conditions or any Transaction Document to which it is a party and the failure continues for a period of 15 days (or such longer period as the Note Trustee may permit) (except that in any case where the Note Trustee considers the failure to be incapable of remedy, then no continuation or notice as is aforementioned will be required) following the service by the Note Trustee on the Issuer of notice requiring the same to be remedied; or	No
(c)	if any representation or warranty made by the Issuer under any Transaction Document is incorrect when made and the matters giving rise to such misrepresentation are not remedied within a period of 15 days (or such longer period as the Note Trustee may permit) (except that in any case where the Note Trustee considers the matters giving rise to such misrepresentation to be incapable of remedy, then no continuation or notice as is hereinafter mentioned will be required) following the service by the Note Trustee on the Issuer of notice requiring the same to be remedied; or	No
(d)	if any order is made by any competent court or any resolution is passed for the winding up or dissolution of the Issuer, save for the purposes of reorganisation on terms approved in writing by the Note Trustee or by Extraordinary Resolution of the Noteholders; or	No
(e)	if (i) the Issuer ceases or threatens to cease to carry on the whole or a substantial part of its business, save for the purposes of reorganisation on terms approved in writing by the Note Trustee or by Extraordinary Resolution of the Noteholders, or (ii) the Issuer stops or threatens to stop payment of, or is unable to, or admits inability to, pay its debts (or any class of its debts) as they fall due or the value of its assets falls to less than the amount of its liabilities (taking into account its contingent and prospective liabilities) or (iii) the Issuer is deemed unable to pay its debts pursuant to or for the purposes of any applicable law or is adjudicated or found bankrupt or insolvent; or	No
(f)	if proceedings are initiated against the Issuer under any applicable liquidation, insolvency, composition, reorganisation or other similar laws or an application is made (or documents filed with a court) for the appointment of an administrative or other receiver, manager, administrator or other similar official, or an administrative or other receiver, manager, administrator or other similar official is appointed, in relation to the Issuer or, as the case may be, in relation to the whole or any part of the undertaking or assets of the Issuer, and in any such case (other than the appointment of an administrator or an administrative receiver appointed following presentation of a petition for an administration order), unless initiated by the Issuer, is not discharged within 30 days; or	No
(g)	if the Issuer (or its directors or shareholders) initiates or consents to judicial proceedings relating to itself under any applicable liquidation, insolvency, composition, reorganisation or other similar laws or makes a conveyance or assignment for the benefit of, or enters into any composition or other arrangement with, its creditors generally (or any class of its creditors) or takes steps with a view to obtaining a moratorium in respect of any of its indebtedness or any meeting is convened to consider a proposal for an arrangement or composition with its creditors generally (or any class of its creditors).	No





			Portfolio Perfo	rmance				
As at: 29/02/2024		T. . D						
	No.	This Period			Last Period No. Balance Arrears			0/
Total	NO.	Balance	Arrears	<u></u> %	NO.	Dalatice	Arrears	%
No. of Loans Paying => Monthly CMS	2,667	505,373,682.90	1,375.25	99.71%	n.a.	n.a.	n.a.	n.a.
No. of Loans Paying => 75% Monthly CMS	0	0.00	0.00	0.00%	n.a.	n.a.	n.a.	n.a.
No. of Loans Paying < 75% Monthly CMS	0	0.00	0.00	0.00%	n.a.	n.a.	n.a.	n.a.
No. of Loans That Made No Payment	5	1,485,450.16	3,111.48	0.29%	n.a.	n.a.	n.a.	n.a.
Total	2,672	506,859,133.06	4,486.73	100.00%	n.a.	n.a.	n.a.	n.a.
rotai	2,012	300,039,133.00	4,400.73	100.00 /6	ii.a.	ıı.a.	II.a.	II.a.
% Original Principal Balance				99.46%				n.a.
% Outstanding Principal Balance				99.71%				n.a.
to 2 Months								
No. of Loans Paying => Monthly CMS	2	501,635.83	1,375.25	0.10%	n.a.	n.a.	n.a.	n.a.
No. of Loans Paying => 75% Monthly CMS	0	0.00	0.00	0.00%	n.a.	n.a.	n.a.	n.a.
No. of Loans Paying < 75% Monthly CMS	0	0.00	0.00	0.00%	n.a.	n.a.	n.a.	n.a.
No. of Loans That Made No Payment	2	480,452.44	1,912.86	0.09%	n.a.	n.a.	n.a.	n.a.
Total	4	982,088.27	3,288.11	0.19%	n.a.	n.a.	n.a.	n.a.
% Original Principal Balance				0.19%				n.a.
% Outstanding Principal Balance				0.19%				n.a.
2 to 3 Months								
No. of Loans Paying => Monthly CMS	0	0.00	0.00	0.00%	n 0	2.0	n 0	n.a.
No. of Loans Paying => Monthly CMS	0	0.00	0.00	0.00%	n.a. n.a.	n.a. n.a.	n.a. n.a.	n.a.
No. of Loans Paying = 75% Monthly CMS	0	0.00	0.00	0.00%	n.a.	n.a.	n.a.	n.a.
No. of Loans Paying < 75% Monthly Civis No. of Loans That Made No Payment	0	0.00	0.00	0.00%	n.a.	n.a.	n.a.	n.a.
Total	0	0.00 0.00	0.00	0.00%		n.a. n.a.		
otai	U	0.00	0.00	U.UU 70	n.a.	II.d.	n.a.	n.a.
% Original Principal Balance				0.00%				n.a.
% Outstanding Principal Balance				0.00%				n.a.





March 2024

			Portfolio Perfo	rmance				
As at: 29/02/2024								
	No		Period	9/	No.		Period	0/
3 to 4 Months	No.	Balance	Arrears	<u>%</u>	No.	Balance	Arrears	<u></u> %
No. of Loans Paying => Monthly CMS	0	0.00	0.00	0.00%	2.0	2.0	2.0	
					n.a.	n.a.	n.a.	n.a.
No. of Loans Paying => 75% Monthly CMS	0	0.00	0.00	0.00%	n.a.	n.a.	n.a.	n.a.
No. of Loans Paying < 75% Monthly CMS	0	0.00	0.00	0.00%	n.a.	n.a.	n.a.	n.a.
No. of Loans That Made No Payment	0	0.00	0.00	0.00%	n.a.	n.a.	n.a.	n.a.
Total	0	0.00	0.00	0.00%	n.a.	n.a.	n.a.	n.a.
% Original Principal Balance				0.00%				n.a.
% Outstanding Principal Balance				0.00%				n.a.
4+ Months								
No. of Loans Paying => Monthly CMS	0	0.00	0.00	0.00%	n.a.	n.a.	n.a.	n.a.
No. of Loans Paying => 75% Monthly CMS	0	0.00	0.00	0.00%	n.a.	n.a.	n.a.	n.a.
No. of Loans Paying < 75% Monthly CMS	0	0.00	0.00	0.00%	n.a.	n.a.	n.a.	n.a.
No. of Loans That Made No Payment	0	0.00	0.00	0.00%	n.a.	n.a.	n.a.	n.a.
Total	0	0.00	0.00	0.00%	n.a.	n.a.	n.a.	n.a.
% Original Principal Balance				0.00%				n.a.
% Outstanding Principal Balance				0.00%				n.a.

NB: The Administrator does not report Days in Arrears but Month in Arrears as referred to by the deal documentation





March 2024

Collateral Report

As at: 29/02/2024

	At Close	This Period	Last Period
Original Principal Balance as at close	508,100,519.70		
Total Original Number of Loans	2,674		
Outstanding Principal Balance as at prior month end		506,859,133.06	n.a.
Total Current Number of Loans		2,672	n.a.
Total number of performing loans		2,668	n.a.
Total value of performing loans		505,877,044.79	n.a.
Total number of 3+ months		0	n.a.
Total value of 3+ months		0.00	n.a.
Percentage 3+ months on Original Balance		0.00%	n.a.
Percentage 3+ months on Outstanding Balance		0.00%	n.a.
Total Value of Arrears Cases		982,088.27	n.a.
Total Number of Arrears Cases		4	n.a.
% Original Principal Balance		0.19%	n.a.
% Outstanding Principal Balance		0.19%	n.a.





March 2024

	Collateral Report		
02/2024	Collateral Report		
022021	This Period	Last Period	
REPOSSESSIONS			
Number of Repossessions this Period	0	n.a.	
Repossessions Cured	0	n.a.	
Total Number of Properties Unsold	0	n.a.	
Principal Balance Unsold	0.00	n.a.	
Principal Balance Cured	0.00	n.a.	
% Original Principal Balance	0.00%	n.a.	
%Outstanding Principal Balance	0.00%	n.a.	
SALES OF REPOSSESSIONS	This Period		Last Period
SALES OF REPOSSESSIONS	Current Balance		Current Balance
Total Number of Repossessions Sold since close	0		n.a.
Total Value of Property Sold	0.00		n.a.
Value of Properties Repossessed this period	0.00		n.a.
Cumulative Value of Properties Repossessed since close	0.00		n.a.
Number of Properties sold this period	0		n.a.
Value of Properties sold this period	0.00		n.a.
Cumulative Loss on Sale	0.00		n.a.
Cumulative Loss on Sale % of Original Principal Balance	0.00%		n.a.
Cumulative Redemption Shortfalls incurred	0.00		n.a.
Period Losses	0.00		n.a.
Cumulative Losses	0.00		n.a.

Page 21 of 38 3/15/2024 9:49 AM





Monthly Investor Report

Prepayment Rate (CPR)		
	This Period	Last Period
Average Constant Prepayment Rate (CPR) Since Issue with Calculation		
Average CPR speed is the amount expressed as an annualised percentage of principal prepaid in excess of scheduled repayments. The average CPR speed is calculated by first dividing the Current Residential Mortgage Loan Principal Balance (i.e. the actual balance) by the Scheduled Residential Mortgage Loan Principal Balance assuming no prepayments have been made (i.e. only scheduled repayments have been made). The quotient is then raised to a power whereby the exponent is the quantity twelve divided by the number of months since issue. Subtract this result from one then multiply it by one hundred (100) to determine the Average CPR speed.	2.50%	n.a.
The calculation is expressed as follows: $ CPR_{Avg} = 100 \times \left[1 - \left(\frac{Current\ Residential\ Mortgage\ Loan\ Principal\ Balance}{Scheduled\ Residential\ Mortgage\ Loan\ Principal\ Balance}} \right)^{\frac{12}{months\ since}} \right) \right] $		
1 Month Periodical Constant Prepayment Rate (CPR) with Calculation (Annualised)		
Annualised Periodical CPR speed is the amount expressed as a periodical percentage of principal prepaid in excess of scheduled repayments. The Periodical CPR speed is calculated by first dividing the Current Residential Mortgage Loan Principal Balance (i.e. the actual balance) by the Scheduled Residential Mortgage Loan Principal Balance in the period assuming no prepayments have been made (i.e. only scheduled repayments have been made). This quotient is then raised to a power whereby the exponent is the quantity twelve divided by the number of months in the period. Subtract this result from the one then multiply it by one hundred (100) to determined the Periodical CPR speed.	2.50%	n.a.
The calculation is expressed as follows: Periodical CPR = $100 \times \left[1 - \left(\frac{Current\ Residential\ Mortgage\ Loan\ Principal\ Balance}{Scheduled\ Residential\ Mortgage\ Loan\ Principal\ Balance}\right)^{\frac{12}{months\ in\ period}}\right]$)]	
12 Month Periodical Constant Prepayment Rate (CPR) with Calculation (Annualised)		
Annualised Periodical CPR speed is the amount expressed as a periodical percentage of principal prepaid in excess of scheduled repayments. The Periodical CPR speed is calculated by first dividing the Current Residential Mortgage Loan Principal Balance (i.e. the actual balance) by the Scheduled Residential Mortgage Loan Principal Balance in the period assuming no prepayments have been made (i.e. only scheduled repayments have been made). This quotient is then raised to a power whereby the exponent is the quantity twelve divided by the number of months in the period. Subtract this result from the one then multiply it by one hundred (100) to determined the Periodical CPR speed.	n.a.	n.a.
The calculation is expressed as follows: $Periodical \ CPR = 100 \times \left[1 - \left(\frac{Current \ Residential \ Mortgage \ Loan \ Principal \ Balance}{Scheduled \ Residential \ Mortgage \ Loan \ Principal \ Balance}\right)^{\frac{12}{months \ in \ periodical}}\right]$	i)]	





Monthly Investor Report

	This IPD	Last IPD
ilable Revenue Receipts	18,211,437.23	n.a.
) first, in or towards satisfaction, pro rata and pari passu, according to the respective amounts thereof of:		
(i) any fees, costs, charges, Liabilities, expenses and all other amounts then due to the Note Trustee and any Appointee under the provisions of the Trust Deed and the other Transaction Documents, together with (if payable) VAT thereon as provided therein; and	1,800.00	n.a.
(ii) any fees, costs, charges, Liabilities, expenses and all other amounts then due to the Security Trustee and any Appointee under the provisions of the Deed of Charge and the other Transaction Documents, together with (if payable) VAT thereon as provided therein;	1,800.00	n.a.
second, in or towards satisfaction, pro rata and pari passu, according to the respective amounts thereof (in each case without double counting) of:		
(i) any remuneration then due and payable to the Agent Bank, the Registrar and the Paying Agents and any fees, costs, charges, Liabilities and expenses then due to them under the provisions of the Agency Agreement, together with (if payable) VAT thereon as provided therein;	3,000.00	n.a.
(ii) any amounts then due and payable to the Cash Manager and any fees, costs, charges, Liabilities and expenses then due under the provisions of the Cash Management Agreement, together with VAT (if payable) thereon as provided therein;	14,500.00	n.a.
(iii) any amounts then due and payable to the Servicer and any fees (including the Servicer Fee), costs, charges, Liabilities and expenses then due under the provisions of the Servicing Agreement, together with VAT (if payable) thereon as provided therein;	101,214.28	n.a.
(iv) any amounts then due and payable to the Back-Up Servicer Facilitator and any fees, costs, charges, Liabilities and expenses then due under the provisions of the Servicing Agreement, together with (if payable) VAT thereon as provided therein;	0.00	n.a.
(v) any amounts then due and payable to the Corporate Services Provider and any fees, costs, charges, Liabilities and expenses then due under the provisions of the Corporate Services Agreement, together with (if payable) VAT thereon as provided therein;	0.00	n.a.
(vi) any amounts then due and payable to the Issuer Account Bank and any fees, costs, charges, Liabilities and expenses then due under the provisions of the Bank Account Agreement, together with (if applicable) VAT thereon as provided therein;	0.00	n.a.
(vii) any amounts then due and payable to the Collection Account Bank and any fees, costs, charges, Liabilities and expenses then due under the provisions of the Collection Account Agreement, together with (if applicable) VAT thereon as provided therein; and	0.00	n.a.
(viii) if applicable, the fees, costs, liabilities and expenses of the securitisation repository or any other third party website provider; third, in or towards satisfaction, pro rata and pari passu, according to the respective amounts thereof of:	0.00	n.a.
(i) any amounts due and payable by the Issuer to third parties and incurred without breach by the Issuer of the Transaction Documents to which it is a party (and for which payment has not been provided for elsewhere) and any amounts required to pay or discharge any liability of the Issuer for corporation tax of the Issuer (but only to the extent not capable of being satisfied out of amounts retained by the Issuer under item (e) below); and	41,820.00	n.a.
(ii) any Transfer Costs which the Servicer has failed to pay pursuant to clause 21.6 (Transfer of Servicing) of the Servicing Agreement;	0.00	n.a.





Monthly Investor Report

	Pre-Enforcement Revenue Priority of Payments		
(d)	fourth, to provide for amounts due on the relevant Swap Payment Date, to pay, in or towards satisfaction of any amounts due to the Swap Provider in respect of the Swap Agreement (including any termination payment due and payable by the Issuer to the extent it is not satisfied by the payment by the Issuer to the Swap Provider of any Replacement Swap Premium or from the Swap Collateral Account Priority of Payments but excluding, if applicable, any related Hedge Subordinated Amounts);	1,593,783.18	n.a.
(e)	fifth, to pay the Issuer an amount equal to £100 to be retained by the Issuer as profit in respect of the business of the Issuer (the Issuer Profit Amount);	100.00	n.a.
(f)	sixth, to provide for amounts due on the relevant Interest Payment Date, to pay, pro rata and pari passu, interest due and payable on the Class A Notes;	3,485,061.07	n.a.
(g)	seventh, (so long as the Class A Notes remain outstanding following such Interest Payment Date), to credit the Class A Principal Deficiency Sub-Ledger in an amount sufficient to eliminate any debit thereon (such amounts to be applied in repayment of principal as Available Redemption Receipts);	0.00	n.a.
(h)	eighth, to credit the General Reserve Fund Ledger up to the General Reserve Fund Required Amount;	0.00	n.a.
(i)	ninth, (so long as the Class Z Notes remain outstanding following such Interest Payment Date), to credit the Class Z Principal Deficiency Sub- Ledger in an amount sufficient to eliminate any debit thereon (such amounts to be applied in repayment of principal as Available Redemption Receipts);	0.00	n.a.
(j)	tenth, to provide for amounts due on the relevant Interest Payment Date, to pay, pro rata and pari passu, interest due and payable on the Class Z Notes;	0.00	n.a.
(k)	eleventh, to provide for amounts due on the relevant Interest Payment Date, to pay in accordance with the terms of the Swap Agreement to the Swap Provider in respect of any Hedge Subordinated Amounts (to the extent not satisfied by payment to the Swap Provider by the Issuer of any applicable Replacement Swap Premium or from the Swap Collateral Account Priority of Payments);	0.00	n.a.
(1)	twelfth, on any Interest Payment Date occurring on or after the Optional Redemption Date or on or after the Final Redemption Date an amount equal to the lesser of: (i) all remaining amounts (if any); and (ii) the amount required by the Issuer to pay in full all amounts payable under items (a) to (c) (inclusive) of the Pre-Enforcement Redemption Priority of Payments, less any Available Redemption Receipts (other than item (c) of the definition thereof) otherwise available to the Issuer, to be applied as Available Redemption Receipts;	0.00	n.a.
(m)	thirteenth, to provide for amounts due on the relevant Interest Payment Date, to pay, pro rata and pari passu, interest due and payable on the Class X Notes;	0.00	n.a.
(n)	fourteenth, to provide for amounts due on the relevant Interest Payment Date, to pay, pro rata and pari passu, principal due and payable on the Class X Notes until the Principal Amount Outstanding on the Class X Notes has been reduced to zero;	12,968,358.70	n.a.
(o)	fifteenth, on any Interest Payment Date falling within a Determination Period, all remaining amounts to be credited to the Deposit Account to be applied on the next Interest Payment Date as Available Revenue Receipts; and	0.00	n.a.
(p)	sixteenth, to pay Deferred Consideration to the Seller.	0.00	n.a.
	Total paid	18,211,437.23	n.a.





Monthly Investor Report

	This IPD	Last IPD
railable Redemption Receipts		n.a.
(a) first, any Principal Addition Amounts to be applied to meet any Senior Expenses Deficit;	0.00	n.a.
 second, in or towards repayment, pro rata and pari passu, of principal amounts outstanding on the Class A Notes until the Principal Amount Outstanding on the Class A Notes has been reduced to zero; 	1,241,386.64	n.a.
(c) third, in or towards repayment, pro rata and pari passu, of principal amounts outstanding on the Class Z Notes until the Principal Amount Outstanding on the Class Z Notes has been reduced to zero; and	0.00	n.a.
(d) fourth, any excess amounts as Available Revenue Receipts.	0.00	n.a.
Total paid	1,241,386.64	n.a.





Monthly Investor Report

ilabla	e Funds	This IPD 0.00	Last IPD
IdDIE	<u>s ruius</u>	0.00	n.a.
fir	rst, in or towards satisfaction, pro rata and pari passu, according to the respective amounts thereof of:		
	(i) any fees, costs, charges, Liabilities, expenses and all other amounts then due and payable to the Note Trustee, the Receiver and any Appointee under the provisions of the Trust Deed and the other Transaction Documents, together with (if payable) VAT thereon as provided therein; and	0.00	n.a.
	(ii) any fees, costs, charges, Liabilities, expenses and all other amounts then due and payable to the Security Trustee, the Receiver and any Appointee under the provisions of the Deed of Charge and the other Transaction Documents, together with (if payable) VAT thereon as provided therein;	0.00	n.a.
) se	econd, in or towards satisfaction, pro rata and pari passu, according to the respective amounts thereof of:		
	(i) any remuneration then due and payable to the Agent Bank, the Registrar and the Paying Agents and any costs, charges, Liabilities and expenses then due and payable to them under the provisions of the Agency Agreement, together with (if payable) VAT thereon as provided therein;	0.00	n.a.
	(ii) any amounts then due and payable to the Cash Manager and any fees, costs, charges, Liabilities and expenses then due under the provisions of the Cash Management Agreement, together with VAT (if payable) thereon as provided therein;	0.00	n.a.
	(iii) any amounts then due and payable to the Servicer and any fees (including the Servicer Fee), costs, charges, Liabilities and expenses then due under the provisions of the Servicing Agreement, together with VAT (if payable) as provided therein;	0.00	n.a.
	(iv) any amounts then due and payable to the Back-Up Servicer Facilitator and any fees, costs, charges, Liabilities and expenses then due under the provisions of the Servicing Agreement, together with (if payable) VAT thereon as provided therein;	0.00	n.a.
	(v) any amounts then due and payable to the Corporate Services Provider and any fees, costs, charges, Liabilities and expenses then due and payable to the Corporate Services Provider under the provisions of the Corporate Services Agreement, together with (if payable) VAT thereon as provided therein;	0.00	n.a.
	(vi) any amounts then due and payable to the Issuer Account Bank and any fees, costs, charges, Liabilities and expenses then due and payable to the Issuer Account Bank under the provisions of the Bank Account Agreement, together with (if payable) VAT thereon as provided therein;	0.00	n.a.
	(vii) any amounts then due and payable to the Collection Account Bank and any fees, costs, charges, Liabilities and expenses then due and payable to the Collection Account Bank under the provisions of the Collection Account Agreement, together with (if payable) VAT thereon as provided therein; and	0.00	n.a.
	(viii) if applicable, the fees, costs, liabilities and expenses of the securitisation repository or any other third party website provider;	0.00	n.a.
pa	ird, to pay in or towards satisfaction of any amounts due to the Swap Provider in respect of the Swap Agreement (including any termination ayment due and payable by the Issuer to the extent it is not satisfied by any payments by the Issuer to the Swap Provider under the Swap ollateral Account Priority of Payments but excluding, if applicable, any related Hedge Subordinated Amounts):	0.00	n.a.





Monthly Investor Report

	Post-Enforcement Priority of Payments		
(d)	fourth, to pay, pro rata and pari passu, according to the respective outstanding amounts thereof, interest and principal due and payable on the Class A Notes until the Principal Amount Outstanding on the Class A Notes has been reduced to zero;		
	Class A Interest	0.00	n.a.
	Class A Principal	0.00	n.a.
(e)	fifth, to pay in accordance with the terms of the Swap Agreement to the Swap Provider in respect of any Hedge Subordinated Amounts (to the extent not satisfied by payment to the Swap Provider by the Issuer of any applicable amount under the Swap Collateral Account Priority of Payments);	0.00	n.a.
(f)	sixth, to pay, pro rata and pari passu, according to the respective outstanding amounts thereof, interest and principal due and payable on the Class X Notes until the Principal Amount Outstanding on the Class X Notes has been reduced to zero;		
	Class X Interest	0.00	n.a.
	Class X Principal	0.00	n.a.
(g)	seventh, to pay, pro rata and pari passu, according to the respective outstanding amounts thereof, interest and principal due and payable on the Class Z Notes until the Principal Amount Outstanding on the Class Z Notes has been reduced to zero;		
	Class Z Interest	0.00	n.a.
	Class Z Principal	0.00	n.a.
(h)	eighth, to pay the Issuer Profit Amount; and	0.00	n.a.
(i)	ninth, to pay Deferred Consideration to the Seller.	0.00	n.a.
	Total paid	0.00	n.a.





Monthly Investor Report

ou	nts and securities standing to the credit of each Swap Collateral Account	This IPD 0.00	Last IPD n.a.
a)	to pay an amount equal to any Swap Tax Credits received by the Issuer to the relevant Swap Provider;	0.00	n.a.
o)	prior to the designation of an Early Termination Date (as defined in the Swap Agreement, the "Early Termination Date") in respect of the Swap Agreement, solely in or towards payment or discharge of any Return Amounts (as defined in the Swap Credit Support Annex), Interest Amounts and Distributions (as defined in the Swap Credit Support Annex), on any day, directly to the Swap Provider;	0.00	n.a.
c)	following the designation of an Early Termination Date in respect of the Swap Agreement where (A) such Early Termination Date has been designated following a Swap Provider Default or Swap Provider Downgrade Event and (B) the Issuer enters into a Replacement Swap Agreement in respect of the Swap Agreement on or around the Early Termination Date of the Swap Agreement, on the later of the day on which such Replacement Swap Agreement is entered into, the day on which a termination payment (if any) payable to the Issuer has been received and the day on which a Replacement Swap Premium (if any) payable to the Issuer has been received, in the following order of priority:		
	(i) first, in or towards payment of a Replacement Swap Premium (if any) payable by the Issuer to a replacement swap provider in order to enter into a Replacement Swap Agreement with the Issuer with respect to the Swap Agreement being terminated;	0.00	n.a.
	(ii) second, in or towards payment of any termination payment due to the outgoing Swap Provider; and	0.00	n.a.
d)	(iii) third, the surplus (if any) on such day to be transferred to the Deposit Account to be applied as Available Revenue Receipts; following the designation of an Early Termination Date in respect of the Swap Agreement where: (A) such Early Termination Date has been designated otherwise than as a result of one of the events specified at sub-paragraph (A) of paragraph (C) above, and (B) the Issuer enters into a Replacement Swap Agreement in respect of the Swap Agreement on or around the Early Termination Date of the Swap Agreement, on the later of the day on which such Replacement Swap Agreement is entered into, the day on which a termination payment (if any) payable to the Issuer has been received and the day on which a Replacement Swap Premium (if any) payable to the Issuer has been received, in the following order of priority:	0.00	n.a.
	(i) first, in or towards payment of any termination payment due to the outgoing Swap Provider;	0.00	n.a.
	(ii) second, in or towards payment of a Replacement Swap Premium (if any) payable by the Issuer to a replacement swap provider in order to enter into a Replacement Swap Agreement with the Issuer with respect to the Swap Agreement being terminated; and	0.00	n.a.
	(iii) third, any surplus on such day to be transferred to the Deposit Account to be applied as Available Revenue Receipts;	0.00	n.a.
e)	following the designation of an Early Termination Date in respect of the Swap Agreement for any reason where the Issuer does not enter into a Replacement Swap Agreement in respect of the Swap Agreement on or around the Early Termination Date of the Swap Agreement and, on the date on which the relevant payment is due, in or towards payment of any termination payment due to the outgoing Swap Provider; and	0.00	n.a.





Monthly Investor Report

	Swap Collateral Account Priority of Payments		
(f)	following payments of amounts due pursuant to paragraph (e) above, if amounts remain standing to the credit of a Swap Collateral Account, such amounts may be applied only in accordance with the following provisions:		
	(i) first, in or towards payment of a Replacement Swap Premium (if any) payable by the Issuer to a replacement swap provider in order to enter into a Replacement Swap Agreement with the Issuer with respect to the Swap Agreement; and	0.00	n.a.
	(ii) second, any surplus remaining after payment of such Replacement Swap Premium to be transferred to the Deposit Account to be applied as Available Revenue Receipts,	0.00	n.a.
	Total paid	0.00	n.a.





Portfolio Analysis

231

2672

March 2024

			•	
Current Balance	Current Balance	Current Balance (%)	Number of Accounts	Number of Accounts (%)
0 <=x< 75,000	17,372,733.27	3.42%	275	10.29%
75,000 <=x< 100,000	33,540,718.89	6.61%	384	14.37%
100,000 <=x< 125,000	35,829,521.30	7.06%	317	11.86%
125,000 <=x< 150,000	37,922,261.63	7.47%	276	10.33%
150,000 <=x< 175,000	38,094,743.89	7.51%	236	8.83%
175,000 <=x< 200,000	41,044,670.53	8.09%	219	8.20%
200,000 <=x< 225,000	33,742,172.95	6.65%	160	5.99%
225,000 <=x< 250,000	36,770,757.20	7.25%	155	5.80%
250,000 <=x< 275,000	27,651,735.74	5.45%	105	3.93%
275,000 <=x< 300,000	20,365,888.90	4.01%	71	2.66%
300,000 <=x< 325,000	33,121,451.93	6.53%	106	3.97%
325,000 <=x< 350,000	25,277,623.50	4.98%	75	2.81%
350,000 <=x< 375,000	22,350,172.61	4.40%	62	2.32%

20.57%

100.00%

104,411,061.13

507,495,513.47

375,000 <=x

Total

Original Balance	Current Balance	Current Balance (%)	Number of Accounts	Number of Accounts (%)
0 <=x< 75,000	16,762,653.16	3.30%	264	9.88%
75,000 <=x< 100,000	33,421,671.94	6.59%	386	14.45%
100,000 <=x< 125,000	35,847,871.99	7.06%	319	11.94%
125,000 <=x< 150,000	37,239,639.79	7.34%	272	10.18%
150,000 <=x< 175,000	38,974,262.36	7.68%	242	9.06%
175,000 <=x< 200,000	41,368,690.30	8.15%	221	8.27%
200,000 <=x< 225,000	33,852,472.36	6.67%	161	6.03%
225,000 <=x< 250,000	36,391,529.52	7.17%	154	5.76%
250,000 <=x< 275,000	28,139,866.58	5.54%	107	4.00%
275,000 <=x< 300,000	20,072,511.94	3.96%	70	2.62%
300,000 <=x< 325,000	33,407,406.35	6.58%	107	4.00%
325,000 <=x< 350,000	24,979,039.50	4.92%	74	2.77%
350,000 <=x< 375,000	21,216,802.94	4.18%	59	2.21%
375,000 <=x	105,821,094.74	20.85%	236	8.83%
Total	507,495,513.47	100.00%	2672	100.00%

8.65%

100.00%





March 2024

Portfolio Analysis

Original LTV	Current Balance	Current Balance (%)	Number of Accounts	Number of Accounts (%)
0 <=x< 70%	78,100,064.83	0.15	425	15.91%
70% <=x< 75%	61,700,315.37	12.16%	281	10.52%
75% <=x< 80%	366,795,359.94	72.28%	1961	73.39%
80% <=x< 85%	899,773.33	0.18%	5	0.19%
85% <=x< 90%	0.00	0.00%	0	0.00%
90% <=x< 95%	0.00	0.00%	0	0.00%
95% <=x< 100%	0.00	0.00%	0	0.00%
100% <=x< 105%	0.00	0.00%	0	0.00%
105% <=x	0.00	0.00%	0	0.00%
Total	507,495,513.47	100.00%	2672	100.00%

Current LTV	Current Balance	Current Balance (%)	Number of Accounts	Number of Accounts (%)
0 <=x< 70%	80,860,057.79	0.16	448	16.77%
70% <=x< 75%	78,156,767.99	15.40%	396	14.82%
75% <=x< 80%	347,313,247.10	68.44%	1822	68.19%
80% <=x< 85%	1,165,440.59	0.23%	6	0.22%
85% <=x< 90%	0.00	0.00%	0	0.00%
90% <=x< 95%	0.00	0.00%	0	0.00%
95% <=x< 100%	0.00	0.00%	0	0.00%
100% <=x< 105%	0.00	0.00%	0	0.00%
105% <=x	0.00	0.00%	0	0.00%
Total	507,495,513.47	100.00%	2672	100.00%





March 2024

Portfolio Analysis

Origination Year	Current Balance	Current Balance (%)	Number of Accounts	Number of Accounts (%)
2016	387,191.94	0.00	1	0.04%
2017	6,197,001.75	1.22%	28	1.05%
2018	1,547,216.96	0.30%	7	0.26%
2019	4,854,042.04	0.96%	32	1.20%
2020	14,366,426.81	2.83%	66	2.47%
2021	42,439,080.49	8.36%	175	6.55%
2022	349,766,859.62	68.92%	1838	68.79%
2023	87,937,693.86	17.33%	525	19.65%
Total	507,495,513.47	100.00%	2672	100.00%

Original Term (years)	Current Balance	Current Balance (%)	Number of Accounts	Number of Accounts (%)
0 <=x< 15	18,344,367.66	0.04	95	3.56%
15 <=x< 17	19,259,268.32	3.79%	105	3.93%
17 <=x< 19	6,255,484.26	1.23%	35	1.31%
19 <=x< 21	75,515,557.07	14.88%	399	14.93%
21 <=x< 23	10,032,102.95	1.98%	58	2.17%
23 <=x< 25	8,327,301.26	1.64%	47	1.76%
25 <=x< 27	270,314,467.32	53.26%	1377	51.53%
27 <=x< 29	4,870,703.28	0.96%	26	0.97%
29 <=x	94,576,261.35	18.64%	530	19.84%
Total	507,495,513.47	100.00%	2672	100.00%





Davida	lia A	بامم	oio.
Portfo	но а	TE IN	1515

Remaining Term (years)	Current Balance	Current Balance (%)	Number of Accounts	Number of Accounts (%)
0 <=x< 5	1,667,971.07	0.00	5	0.19%
5 <=x< 8	2,110,431.62	0.42%	13	0.49%
8 <=x< 11	11,454,135.79	2.26%	61	2.28%
11 <=x< 14	19,580,738.59	3.86%	102	3.82%
14 <=x< 17	12,948,261.27	2.55%	69	2.58%
17 <=x< 20	81,937,157.22	16.15%	435	16.28%
20 <=x< 23	61,663,408.94	12.15%	302	11.30%
23 <=x< 26	219,875,932.63	43.33%	1148	42.96%
26 <=x	96,257,476.34	18.97%	537	20.10%
Total	507,495,513.47	100.00%	2672	100.00%

Repayment Type	Current Balance	Current Balance (%)	Number of Accounts	Number of Accounts (%)
Repayment	34,696,736.62	0.07	249	9.32%
Interest Only	472,798,776.85	93.16%	2423	90.68%
Part & Part	0.00	0.00%	0	0.00%
Total	507,495,513.47	100.00%	2672	100.00%

Current Interest	Current Balance	Current Balance (%)	Number of Accounts	Number of Accounts (%)
0.00% <=x< 2.50%	0.00	0.00	0	0.00%
2.50% <=x< 3.00%	30,436,966.87	6.00%	144	5.39%
3.00% <=x< 3.25%	81,721,771.76	16.10%	385	14.41%
3.25% <=x< 3.50%	170,906,486.27	33.68%	913	34.17%
3.50% <=x< 3.75%	65,217,326.74	12.85%	319	11.94%
3.75% <=x< 4.00%	17,471,759.64	3.44%	95	3.56%
4.00% <=x< 4.25%	16,616,225.86	3.27%	82	3.07%
4.25% <=x< 4.50%	37,331,329.92	7.36%	191	7.15%
4.50% <=x< 4.75%	4,206,749.38	0.83%	24	0.90%
4.75% <=x< 5.00%	16,988,179.30	3.35%	94	3.52%
5.00% <=x	66,598,717.73	13.12%	425	15.91%
Total	507,495,513.47	100.00%	2672	100.00%





March 2024

	Portfolio Analysis			
Current Margin Over Rel	Current Balance	Current Balance (%)	Number of Accounts	Number of Accounts (%
0.00% <=x< 2.50%	0.00	0.00	0	0.00%
2.50% <=x< 3.00%	30,436,966.87	6.00%	144	5.39%
3.00% <=x< 3.25%	81,721,771.76	16.10%	385	14.41%
3.25% <=x< 3.50%	170,906,486.27	33.68%	913	34.17%
3.50% <=x< 3.75%	65,217,326.74	12.85%	319	11.94%
3.75% <=x< 4.00%	17,471,759.64	3.44%	95	3.56%
4.00% <=x< 4.25%	16,616,225.86	3.27%	82	3.07%
4.25% <=x< 4.50%	37,331,329.92	7.36%	191	7.15%
4.50% <=x< 4.75%	4,206,749.38	0.83%	24	0.90%
4.75% <=x< 5.00%	16,988,179.30	3.35%	94	3.52%
5.00% <=x	66,598,717.73	13.12%	425	15.91%
Total	507,495,513.47	100.00%	2672	100.00%
Interest Rate Index	Current Balance	Current Balance (%)	Number of Accounts	Number of Accounts (%
BBR	507,180,128.14	1.00	2,670	99.93%
Other	315,385.33	0.06%	2	0.07%
Total	507,495,513.47	100.00%	2672	100.00%
Loan Purpose	Current Balance	Current Balance (%)	Number of Accounts	Number of Accounts (%
Purchase	0.00	0.00	0	0.00%
Re-Mortgage	268,900,815.80	52.99%	1347	50.41%
Right to Buy	238,594,697.67	47.01%	1325	49.59%
Total	507,495,513.47	100.00%	2672	100.00%
Buy-To-Let	Current Balance	Current Balance (%)	Number of Accounts	Number of Accounts (%
Yes	507,495,513.47	1.00	2,672	100.00%
No	0.00	0.00%	0	0.00%

 U S Bank Global Corporate Trust
 http://pivot.usbank.com/
 Page 34 of 38
 3/15/2024
 9:49 AM



South West

West Midlands

Yorkshire and the Humber

Wales

Total

34,522,934.58

12,324,464.75

45,163,770.72

25,692,530.00

507,495,513.47



PMF 2024-1 PLC Monthly Investor Report

March 2024

		Portfolio	Analysis	
Arrears Multiple	Current Balance	Current Balance (%)	Number of Accounts	Number of Accounts (%)
x <=0	506,045,242.19	99.71%	2,667	99.81%
0 <x< 1<="" td=""><td>463,136.58</td><td>0.09%</td><td>1</td><td>0.04%</td></x<>	463,136.58	0.09%	1	0.04%
1 <=x< 2	987,134.70	0.19%	4	0.15%
2 <=x<3	0.00	0.00%	0	0.00%
3 <=x	0.00	0.00%	0	0.00%
Total	507,495,513.47	100.00%	2672	100.00%
Self-Certified Product	Current Balance	Current Balance (%)	Number of Accounts	Number of Accounts (%)
Yes	0.00	0.00	0	0.00%
No	507,495,513.47	100.00%	2672	100.00%
No Data	0.00	0.00%	0	0.00%
Total	507,495,513.47	100.00%	2672	100.00%
First-time Buyer	Current Balance	Current Balance (%)	Number of Accounts	Number of Accounts (%)
Yes	4,886,715.75	0.01	29	1.09%
No	502,608,797.72	99.04%	2643	98.91%
Total	507,495,513.47	100.00%	2672	100.00%
Region	Current Balance	Current Balance (%)	Number of Accounts	Number of Accounts (%)
East	55,992,517.27	11.03%	267	9.99%
East Midlands	41,843,530.69	8.25%	281	10.52%
London	140,315,455.84	27.65%	422	15.79%
North East	10,657,143.90	2.10%	123	4.60%
North West	50,205,639.69	9.89%	435	16.28%
Scotland	0.00	0.00%	0	0.00%
South East	90,777,526.03	17.89%	374	14.00%

6.80%

2.43%

8.90%

5.06%

100.00%

169

96

284

221

2672

6.32%

3.59%

10.63%

8.27%

100.00%





Porti	olio An	aiysis	

Valuation Type	Current Balance	Current Balance (%)	Number of Accounts	Number of Accounts (%)
Full, Internal and Exter	nal			
Inspection	507,495,513.47	100.00%	2672	100.00%
Other	0.00	0.00%	0	0.00%
Total	507,495,513.47	100.00%	2672	100.00%

Year Built	Current Balance	Current Balance (%)	Number of Accounts	Number of Accounts (%)
x< 1900	44,670,658.14	8.80%	223	8.35%
1900 <=x< 1920	141,964,588.30	27.97%	850	31.81%
1920 <=x< 1940	96,362,943.99	18.99%	410	15.34%
1940 <=x< 1960	42,152,153.86	8.31%	225	8.42%
1960 <=x< 1980	63,731,795.32	12.56%	340	12.72%
1980 <=x< 2000	42,502,895.41	8.38%	245	9.17%
2000 <=x< 2002	7,083,439.18	1.40%	37	1.38%
2002 <=x< 2004	2,870,966.95	0.57%	16	0.60%
2004 <=x< 2006	7,950,074.40	1.57%	41	1.53%
2006 <=x<=2013	58,205,997.92	11.47%	285	10.67%
Total	507,495,513.47	100.00%	2672	100.00%

Seasoning (years)	Current Balance	Current Balance (%)	Number of Accounts	Number of Accounts (%)
0 <=x< 5	498,245,375.39	98.18%	2,627	98.32%
5 <=x< 6	2,257,555.88	0.44%	13	0.49%
6 <=x< 7	6,283,251.26	1.24%	29	1.09%
7 <=x	709,330.94	0.14%	3	0.11%
Total	507,495,513.47	100.00%	2672	100.00%

Employment Type	Current Balance	Current Balance (%)	Number of Accounts	Number of Accounts (%)
Self Employed	243,433,181.30	47.97%	1,238	46.33%
Employed	235,966,620.58	46.50%	1293	48.39%
Other	28,095,711.59	5.54%	141	5.28%
Total	507,495,513.47	100.00%	2672	100.00%





Monthly Investor Report

March 2024

Portfolio Analysis

Date	2/29/2024	Weighted Average Seasoning (yrs)	1.73
Current Balance	507,495,513.47	Weighted Average Remaining Maturity (yrs)	22.93
Number of Accounts	2,672	Buy To Let	507,495,513.47
Average Loan Balance	189,930.96	Interest Only	472,798,776.85
Maximum Loan Balance	1,015,298.83	Weighted Average Original LTV	72.89%
Weighted Average Interest Rate	3.79%	Weighted Average Current LTV	72.73%
Weighted Average Mortgage Margin	3.79%		





DISCLAIMER

U.S. Bank Global Corporate Trust Limited is a limited company registered in England and Wales having the registration number 05521133 and a registered address of 125 Old Broad Street, Fifth Floor, London, EC2N 1AR. U.S. Bank Global Corporate Trust Limited, Dublin Branch is registered in Ireland with the Companies Registration Office under Reg. No. 909340 with its registered office at Block F1, Cherrywood Business Park, Cherrywood, Dublin 18, Ireland D18 W2X7. U.S. Bank Global Corporate Trust Limited is a Trust Corporation and not a banking institution and is not authorised to carry on banking business in the United Kingdom, Ireland or any other jurisdiction.

Page 38 of 38 3/15/2024 9:49 AM