

Report for Distribution dated Sep 20, 2021



Global Corporate Trust *http://pivot.usbank.com/*





September 2021

Rochester Financing No.3 PLC

Quarterly Investor Report

Analyst	Eseobong Ekpo eseobong.ekpo@usbank.com 44.207.330.2118	U.S. Bank Global Corporate Trust Address	5th Floor 125 Old Broad Street London,EC2N 1AR
Distribution Date	20-Sep-21	U.S. Bank Global Corporate Trust Website	https://pivot.usbank.com
General Informat	ion	Content	
Interest Payment Date:	20-Sep-21	Deal Summary Deal Performance Summary - Last 4 IPD	2 3
Prior Interest Payment Date:	n.a.	Collateral Performance Graphs Delinquencies Graphs	4 5
Next Interest Payment Date:	20-Dec-21	Deal Counterparties Note Distribution Detail	6 7
Distribution Count:	1	Note Interest Reconciliation - Accrual Note Interest Reconciliation - Deferred	8 9
Closing Date:	15-Jun-21	Note Principal Reconciliation Ratings Information	10 11
Final Maturity Date:	19-Dec-44	Cash Reconciliation Other Required Information	12 13
Interest Determination Date:	13-Sep-21	Mortgage Principal Analysis Principal Deficiency Ledger	14
Next Interest Determination Date:	13-Dec-21	Reserve Fund Ledger Triggers	16 17
Index:	Compounded Daily SONIA	Portfolio Performance Collateral Report	18-19 20-21
Currency:	GBP (£)	Prepayment Rate (CPR) Pre-Acceleration Revenue Priority of Payments Pre-Acceleration Principal Priority of Payments	22 23-25 26
		Post-Acceleration Priority of Payments Portfolio Analysis Payment Holiday Summary	27-28 29-36 37





Quarterly Investor Report

September 2021

					Deal Summary					
Notes	Original Principal Balance	Credit Enhancement on Closing		P Initial	Outstanding Principal Balance	Pool Factor	Current Credit Enhancement		P Current ings	Fitch/S&P Watch
Class A Notes	167,260,000.00	25.36%	AAA	AAA	161,798,804.98	0.967349	25.75%	AAA	AAA	
Class B Notes	18,230,000.00	17.22%	AA	AA	18,230,000.00	1.000000	17.39%	AA	AA	
Class C Notes	11,790,000.00	11.96%	A-	A-	11,790,000.00	1.000000	11.98%	A-	A-	
Class D Notes	4,290,000.00	10.05%	BBB	BBB	4,290,000.00	1.000000	10.01%	BBB	BBB	
Class E Notes	3,220,000.00	8.61%	BB+	BB-	3,220,000.00	1.000000	8.53%	BB+	BB-	*+
Class F Notes	2,140,000.00	7.65%	BB+	В	2,140,000.00	1.000000	7.55%	BB+	В	
Class G Notes	7,499,000.00	4.31%	NR	NR	7,499,000.00	1.000000	4.11%	NR	NR	
Class X Notes	5,360,000.00	1.91%	B-	B-	4,666,707.70	0.870654	1.97%	B-	B-	*+
Class R Notes	4,290,000.00	0.00%	NR	NR	4,290,000.00	1.000000	0.00%	NR	NR	
Class Y Certificates	n.a.	0.00%	NR	NR	n.a.	n.a.	0.00%	NR	NR	
Class R Certificates	n.a.	0.00%	NR	NR	n.a.	n.a.	0.00%	NR	NR	

Total

224,079,000.00

217,924,512.68





Quarterly Investor Report

	Deal Pe	erformance Summary -	Last 4 IPD		
	Cut off	IPD 1	IPD 2	IPD 3	IPD 4
Delinquencies					
1-2 Months in Arrears		5.08%			
2-3 Months in Arrears		1.52%			
3-4 Months in Arrears		1.04%			
4+ Months in Arrears		7.79%			
Excess Spread					
Amount during Period		0.00			
Percentage of Pool (Annualised)		0.00%			
Constant Prepayment Rate (CPR)					
Period		n.a.			
Since Cut off		1.32%			
Principal Payment Rate (PPR)					
Total Principal Payments in Period		5,379,662.21			
Principal Cut off Balance	214,429,719.62				
Percentage of Cut off Balance (%)		2.51%			
Payment Rate					
Percentage of Interest Due (%)		110.21%			
Cumulative Losses					
Percentage of Initial Principal Balance (%)		0.04%			



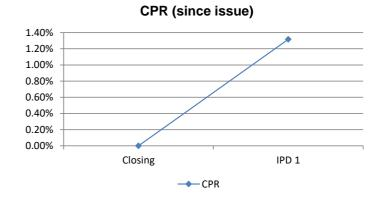


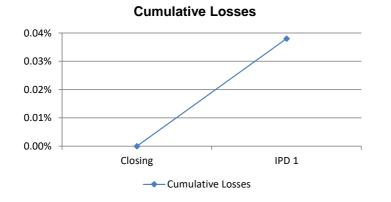
Quarterly Investor Report

September 2021

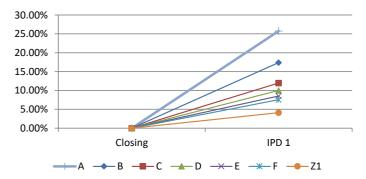
Collateral Performance Graphs

Mortgage Margin & Excess Spread









U S Bank Global Corporate Trust http://pivot.usbank.com/





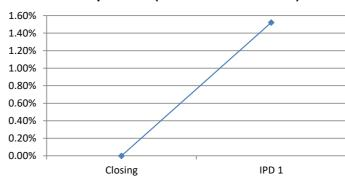
Quarterly Investor Report

September 2021

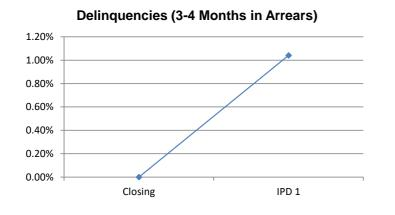
Delinquencies Graphs

6.00% 5.00% 4.00% 3.00% 2.00% 1.00% 0.00%

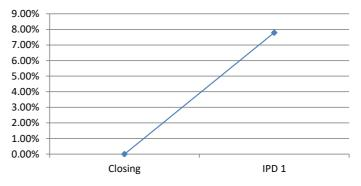
Delinquencies (1-2 Months in Arrears)



Delinquencies (2-3 Months in Arrears)



Delinquencies (4+ Months in Arrears)







Quarterly Investor Report

			S&P			Fitch		
Role	Counterparty	Long- Term	Short- Term	Rating Trigger	Long- Term	Short- Term	Rating Trigger	commen
ssuer	Rochester Financing No.3 plc							
Holdings	Rochester Mortgages Holdings No.3 Limited							
Seller	Rochester Mortgages Limited							
Legal Title Holder	Rochester Mortgages Limited							
Vendor	Rochester Financing No.2 plc							
Retention Holder	OneSavings Bank Plc							
Master Servicer	OneSavings Bank Plc							
Servicer	Target Servicing Limited							
Back-up Servicer Facilitator	OneSavings Bank Plc							
Cash Manager	U.S. Bank Global Corporate Trust Limited							
Account Bank	Elavon Financial Services DAC, acting through its UK branch	AA-	A-1+	A/A-1	AA-	F1+	A/F1	
Security Trustee	U.S. Bank Trustees Limited							
Note Trustee	U.S. Bank Trustees Limited							
Principal Paying Agent	Elavon Financial Services DAC, acting through its UK branch							
Agent Bank	Elavon Financial Services DAC, acting through its UK branch							
Registrar	Elavon Financial Services DAC, acting through its UK branch							
Corporate Services Provider	Intertrust Management Limited							
Share Trustee	Intertrust Corporate Services Limited							
Co-Arranger	BofA Securities (being the trading name of Merrill Lynch International)							
Sole Lead Manager	BofA Securities (being the trading name of Merrill Lynch International)							
Co-Arranger	OneSavings Bank Plc							
Collection Account Bank	National Westminster Bank PLC	A-	A-1	BBB/A-2	NR	F1		





Quarterly Investor Report

	Note Dis	stribution	Detail
--	----------	------------	--------

Notes	ISIN / Common Code	Original Principal Balance	No. Of Notes	Beginning Principal Balance	Total Principal Distribution	Ending Principal Balance	Total Interest Distribution
Class A Notes	XS2348602835 / 234860283	167,260,000.00	1,673	167,260,000.00	5,461,195.02	161,798,804.98	333,525.51
Class B Notes	XS2348603643 / 234860364	18,230,000.00	182	18,230,000.00	0.00	18,230,000.00	60,575.03
Class C Notes	XS2348603999 / 234860399	11,790,000.00	118	11,790,000.00	0.00	11,790,000.00	48,575.76
Class D Notes	XS2348604021 / 234860402	4,290,000.00	43	4,290,000.00	0.00	4,290,000.00	21,665.43
Class E Notes	XS2348604377 / 234860437	3,220,000.00	32	3,220,000.00	0.00	3,220,000.00	21,823.92
Class F Notes	XS2348604534 / 234860453	2,140,000.00	21	2,140,000.00	0.00	2,140,000.00	14,504.09
Class G Notes	XS2348604617 / 234860461	7,499,000.00	75	7,499,000.00	0.00	7,499,000.00	n.a.
Class X Notes	XS2348604963 / 234860496	5,360,000.00	54	5,360,000.00	693,292.30	4,666,707.70	57,694.59
Class R Notes	XS2348605267 / 234860526	4,290,000.00	43	4,290,000.00	0.00	4,290,000.00	n.a.
Class Y Certificates	XS2348610424 / 234861042	n.a.	n.a.	n.a.	n.a.	n.a.	56,985.43
Class R Certificates	XS2348611406 / 234861140	n.a.	n.a.	n.a.	n.a.	n.a.	0.00
Total		224,079,000.00	2,241	224,079,000.00	6,154,487.32	217,924,512.68	615,349.76





Quarterly Investor Report

				Note Interest Reconci	iliation - Accrual			
Notes	ISIN / Common Code	Method	Days	Beginning Principal Balance	Rate of Interest	Total Interest Accrued	Other Interest	Total Interest Distribution
Class A Notes	XS2348602835 / 234860283	Actual/365	97	167,260,000.00	0.75034%	333,525.51	0.00	333,525.51
Class B Notes	XS2348603643 / 234860364	Actual/365	97	18,230,000.00	1.25034%	60,575.03	0.00	60,575.03
Class C Notes	XS2348603999 / 234860399	Actual/365	97	11,790,000.00	1.55034%	48,575.76	0.00	48,575.76
Class D Notes	XS2348604021 / 234860402	Actual/365	97	4,290,000.00	1.90034%	21,665.43	0.00	21,665.43
Class E Notes	XS2348604377 / 234860437	Actual/365	97	3,220,000.00	2.55034%	21,823.92	0.00	21,823.92
Class F Notes	XS2348604534 / 234860453	Actual/365	97	2,140,000.00	2.55034%	14,504.09	0.00	14,504.09
Class G Notes	XS2348604617 / 234860461	n.a.	n.a.	7,499,000.00	n.a.	n.a.	n.a.	n.a.
Class X Notes	XS2348604963 / 234860496	Actual/365	97	5,360,000.00	4.05034%	57,694.59	0.00	57,694.59
Class R Notes	XS2348605267 / 234860526	n.a.	n.a.	4,290,000.00	n.a.	n.a.	n.a.	n.a.
Class Y Certificates	XS2348610424 / 234861042	n.a.	n.a.	n.a.	n.a.	n.a.	n.a.	56,985.43
Class R Certificates	XS2348611406 / 234861140	n.a.	n.a.	n.a.	n.a.	n.a.	n.a.	0.00
Total				224,079,000.00		558,364.33	0.00	615,349.76





Quarterly Investor Report

September 2021

Note Interest Reconciliation - Deferred

Notes	ISIN / Common Code	Beginning Deferred Interest	Interest Accrued on Deferred Interest	Current Period Deferred Interest	Deferred Interest Payments	Ending Deferred Interest
Class A Notes	XS2348602835 / 234860283	0.00	0.00	0.00	0.00	0.00
Class B Notes	XS2348603643 / 234860364	0.00	0.00	0.00	0.00	0.00
Class C Notes	XS2348603999 / 234860399	0.00	0.00	0.00	0.00	0.00
Class D Notes	XS2348604021 / 234860402	0.00	0.00	0.00	0.00	0.00
Class E Notes	XS2348604377 / 234860437	0.00	0.00	0.00	0.00	0.00
Class F Notes	XS2348604534 / 234860453	0.00	0.00	0.00	0.00	0.00
Class G Notes	XS2348604617 / 234860461	n.a.	n.a.	n.a.	n.a.	n.a.
Class X Notes	XS2348604963 / 234860496	0.00	0.00	0.00	0.00	0.00
Class R Notes	XS2348605267 / 234860526	n.a.	n.a.	n.a.	n.a.	n.a.
Class Y Certificates	XS2348610424 / 234861042	n.a.	n.a.	n.a.	n.a.	n.a.
Class R Certificates	XS2348611406 / 234861140	n.a.	n.a.	n.a.	n.a.	n.a.
Total		0.00	0.00	0.00	0.00	0.00





Rochester Financing No.3 PLC

Quarterly Investor Report

September 2021

		Note Principal Reconcil	ation		
Notes	Beginning Principal Balance	Total Principal Distribution	Ending Principal Balance	Credit \$ Original (1)	Support Current (2)
Class A Notes	167,260,000.00	5,461,195.02	161,798,804.98	25.36%	25.75%
Class B Notes	18,230,000.00	0.00	18,230,000.00	17.22%	17.39%
Class C Notes	11,790,000.00	0.00	11,790,000.00	11.96%	11.98%
Class D Notes	4,290,000.00	0.00	4,290,000.00	10.05%	10.01%
Class E Notes	3,220,000.00	0.00	3,220,000.00	8.61%	8.53%
Class F Notes	2,140,000.00	0.00	2,140,000.00	7.65%	7.55%
Class G Notes	7,499,000.00	0.00	7,499,000.00	4.31%	4.11%
Class X Notes	5,360,000.00	693,292.30	4,666,707.70	1.91%	1.97%
Class R Notes	4,290,000.00	0.00	4,290,000.00	0.00%	0.00%
Class Y Certificates	n.a.	n.a.	n.a.	0.00%	0.00%
Class R Certificates	n.a.	n.a.	n.a.	0.00%	0.00%
otal	224,079,000.00	6,154,487.32	217,924,512.68		

Determined as follows: Original Principal Balance of all subordinate classes/Total Original Principal Balance
 Determined as follows: Ending Principal Balance of all subordinate classes/Total Ending Principal Balance





Quarterly Investor Report

September 2021

		F	Ratings Inform	ation		
Notes	ISIN / Common Code	Original Ra Fitch	tings S&P		Ratings Change / Change Date ¹ Fitch	
Class A Notes	XS2348602835 / 234860283	AAA	AAA			
Class B Notes	XS2348603643 / 234860364	AA	AA			
Class C Notes	XS2348603999 / 234860399	A-	A-			
Class D Notes	XS2348604021 / 234860402	BBB	BBB			
Class E Notes	XS2348604377 / 234860437	BB+	BB-	BB+	26-Jul-21	
Class F Notes	XS2348604534 / 234860453	BB+	В			
Class G Notes	XS2348604617 / 234860461	NR	NR			
Class X Notes	XS2348604963 / 234860496	B-	B-	B-	26-Jul-21	
Class R Notes	XS2348605267 / 234860526	NR	NR			
Class Y Certificates	XS2348610424 / 234861042	NR	NR			
Class R Certificates	XS2348611406 / 234861140	NR	NR			

¹ Changed ratings provided on this report are based on information provided by the applicable rating agency via electronic transmission. It shall be understood that this transmission will generally have been provided to U.S. Bank Trustees Limited within 30 days of the payment date listed on this statement. Because ratings may have changed during the 30 day window, or may not be being provided by the rating agency in an electronic format and therefore not being updated on this report, U.S. Bank Trustees Limited recommends that investors obtain current rating information directly from the rating agency.





Quarterly Investor Report

September 2021

Cash Reconciliation

vailable Revenue Receipts	
(a) Revenue Receipts	1,514,882.16
(b) Interest on the Deposit Account and income from any Authorised Investments	0.00
(c) Other net income received excluding any Principal Receipts	0.00
(d) Liquidity Reserve Fund Excess Amount	0.00
(e) All amounts standing to the credit of the Liquidity Reserve Fund ¹	0.00
(f) General Reserve Fund Excess Amount	0.00
(g) Reconciliation Amounts deemed to be Available Revenue Receipts	0.00
(h) Item (i) of the Pre-Acceleration Principal Priority of Payments	0.00
Less	
(i) Third Party Amounts	0.00
Available Revenue Receipts	1,514,882.16
vailable Principal Receipts	
(a) Principal Receipts	5,379,662.21
(b) Principal Deficiency Ledger	81,532.81
(c) Item (t) of the Pre-Acceleration Revenue Priority of Payments	0.00
(d) All amounts standing to the credit of the General Reserve Fund ²	0.00
(e) Reconciliation Amounts deemed to be Available Principal Receipts	0.00
(f) Amounts from the Warranty Reserve Fund to make an Asset Warranty Payment	0.00
(g) Initial Consideration after the proceeds of the Notes	0.00
Available Principal Receipts	5,461,195.02
ther Collections	
Liquidity Reserve Fund Release Amount	0.00
General Reserve Fund Release Amount	0.00
Principal Addition Amounts	0.00
Other Collections	0.00
otal Available Collections	6,976,077.18

Distributions	
Amounts Distributed by the Issuer	
(see Other Required Information page for further detail)	
Amounts Distributed by the Issuer	124,457.29
Distributions to Noteholders	
Interest Distribution	615,349.76
Principal Distribution	6,154,487.32
Distributions to Noteholders	6,769,837.08
Other Distributions	
Issuer Profit Amount	250.00
Credit to the Principal Deficiency Ledger	81,532.81
Credit to the Liquidity Reserve Fund	0.00
Credit to the General Reserve Fund	0.00
Item (t) of the Pre-Acceleration Revenue Priority of Payments	0.00
Principal Addition Amounts	0.00
Item (i) of the Pre-Acceleration Principal Priority of Payments	0.00
Other Distributions	81,782.81

6,976,077.18

Total Distributions





Quarterly Investor Report

	Other Required Information
	· · · · · · · · · · · · · · · · · · ·
Amounts Distributed by the Issuer	
Note Trustee Fee	1,800.00
Security Trustee Fee	1,800.00
Seller and Legal Title Holder Fee	0.00
Agent Bank, Registrar and Principal Paying Agent Fee	2,200.00
Cash Manager Fee	12,000.00
Servicer Fee	78,780.13
Master Servicer Fee	0.00
Back-up Servicer Facilitator Fee	0.00
Corporate Services Provider Fee	25,877.16
Account Bank Fee	2,000.00
Third Parties Fee	0.00
Servicing Fee, Servicer Make-Whole Fee and Servicing Transition Cost	0.00
Co-Arrangers and Sole Lead Manager Fee	0.00
Amounts Distributed by the Issuer	124,457.29
	12-1,-101120





Quarterly Investor Report

	Mortgage Principal Analysis		
	Current Period	Since Issue	
Opening mortgage principal balance - close		214,429,719.62	
Opening mortgage principal balance - current	210,501,176.23		
Total opening mortgage principal balance	210,501,176.23	214,429,719.62	
Unscheduled payments (Redemptions)	59,587.29	612,104.02	
Scheduled payments	1,468,033.47	4,767,558.19	
Principal Losses	5,080.97	81,582.81	
Principal Recoveries	0.00	0.00	
Closing mortgage principal balance	208,968,474.50	208,968,474.60	



Current Period Principal Deficiency

Total



Rochester Financing No.3 PLC

Quarterly Investor Report

September 2021

0.00 0.00 0.00 0.00 0.00 0.00

0.00

Principal Deficiency Ledger

81,532.81

81,532.81

	Beginning PDL Balance	Deficiency Allocation	PDL Repayment	Ending PDL Balance
Class G Notes PDL	0.00	81,532.81	81,532.81	0.
Class F Notes PDL	0.00	0.00	0.00	0.
Class E Notes PDL	0.00	0.00	0.00	0.
Class D Notes PDL	0.00	0.00	0.00	0.
Class C Notes PDL	0.00	0.00	0.00	0.
Class B Notes PDL	0.00	0.00	0.00	0.
Class A Notes PDL	0.00	0.00	0.00	0.

0.00





Quarterly Investor Report

R	eserve Fund Ledger		
		Credits	Debits
Liquidity Reserve Fund			
Original Liquidity Reserve Fund Amount	2,782,350.00		
Liquidity Reserve Fund Amount as at Close / Previous IPD	2,782,350.00		
Liquidity Reserve Fund Required Amount per Current IPD	2,782,350.00		
Top ups on IPD		0.00	
Drawings			0.00
Closing Balance	2,782,350.00		
General Reserve Fund			
Original General Reserve Fund Amount	434,085.00		
General Reserve Fund Amount as at Close / Previous IPD	434,085.00		
General Reserve Fund Required Amount per Current IPD	434,085.00		
Top ups on IPD		0.00	
Drawings			0.00
Closing Balance	434,085.00		





September 2021

Rochester Financing No.3 PLC

Quarterly Investor Report

	Triggers	_
Event	of Default	Breach (Y/N
(a)	if default is made in the payment of any amount due in respect of the Certificates and the default continues for a period of 14 days; or	No
(b)	if the Issuer fails to perform or observe any of its other obligations under these Certificates Conditions or any Transaction Document to which it is a party which in the opinion of the Note Trustee is materially prejudicial to the interests of the Class R Certificateholders or, provided no Class R Certificates remain outstanding, the Class Y Certificateholders and (except in any case where the Note Trustee considers the failure to be incapable of remedy, when no continuation or notice as is hereinafter mentioned will be required) the failure continues for a period of 30 days (or such longer period as the Note Trustee may permit) following the service by the Note Trustee on the Issuer of notice requiring the same to be remedied; or	No
(c)	if any order is made by any competent court or any resolution is passed for the winding up or dissolution of the Issuer, save for the purposes of reorganisation on terms approved in writing by the Note Trustee or by Extraordinary Resolution of the Class R Certificates, or provided all Class R Certificates shall have been redeemed in full, by Extraordinary Resolution of the Class Y Certificates; or	No
(d)	if the Issuer ceases or threatens to cease to carry on the whole or a substantial part of its business, save for the purposes of reorganisation on terms approved in writing by the Note Trustee or by Extraordinary Resolution of the Class R Certificates, or provided all Class R Certificates shall have been redeemed in full, by Extraordinary Resolution of the Class Y Certificates, or the Issuer stops or threatens to stop payment of, or is unable to, or admits inability to, pay its debts (or any class of its debts) as they fall due or the value of its assets falls to less than the amount of its liabilities (taking into account its contingent and prospective liabilities) or is deemed unable to pay its debts pursuant to or for the purposes of any applicable law or is adjudicated or found bankrupt or insolvent; or	No
(e)	if (i) proceedings are initiated against the Issuer under any applicable liquidation, insolvency, composition, reorganisation or other similar laws (including, but not limited to, application to the court for an administration order, the filing of documents with the court for the appointment of an administrator or the service of a notice of intention to appoint an administrator) or an administration order is granted or the appointment of an administrator takes effect or an administrative or other receiver, manager or other similar official is appointed, in relation to the Issuer or in relation to the whole or any part of the undertaking or assets of the Issuer or an encumbrancer takes encourds of the whole or any part of the undertaking or assets of the Issuer, addition or other process is levied, enforced upon, sued out or put in force against the whole or any part of the undertaking or assets of the Issuer and (ii) in the case of any such possession or any such last-mentioned process, unless initiated by the Issuer, is not discharged or otherwise ceases to apply within 30 days; or	No
(f)	if the Issuer (or its directors or shareholders) initiates or consents to judicial proceedings relating to itself under any applicable liquidation, insolvency, composition, reorganisation or other similar laws or makes a conveyance or assignment for the benefit of, or enters into any composition or other arrangement with, its creditors generally (or any class of its creditors) or takes steps with a view to obtaining a moratorium in respect of any of its indebtedness or any meeting is convened to consider a proposal for an arrangement or composition with its creditors generally (or any class of its creditors).	No





Quarterly Investor Report

	This Period		This			Last P	eriod	
	No.	Balance	Arrears	%	No.	Balance	Arrears	%
Total								
No. of Loans Paying => Monthly CMS	1,605	185,602,299.06	42,542.99	88.82%	1,629	188,665,697.06	54,299.45	89.63%
No. of Loans Paying => 75% Monthly CMS	18	3,026,974.70	0.00	1.45%	22	3,921,576.69	300.97	1.86%
No. of Loans Paying < 75% Monthly CMS	37	4,529,889.36	1,446.76	2.17%	19	2,002,581.36	4,499.80	0.95%
No. of Loans That Made No Payment	112	15,809,311.38	57,582.51	7.57%	114	15,911,321.12	66,085.62	7.56%
Total	1,772	208,968,474.50	101,572.26	100.00%	1,784	210,501,176.23	125,185.84	100.00%
% Original Principal Balance				97.45%				98.17%
% Outstanding Principal Balance				100.00%				100.00%
1 to 2 Months								
No. of Loans Paying => Monthly CMS	55	6,613,992.09	6,278.20	62.30%	48	6,626,594.76	3,776.62	72.84%
No. of Loans Paying => 75% Monthly CMS	1	185,200.62	0.00	1.74%	1	185,200.62	0.00	2.04%
No. of Loans Paying < 75% Monthly CMS	6	772,979.69	615.85	7.28%	3	215,818.67	1,045.14	2.37%
No. of Loans That Made No Payment	24	3,044,482.50	3,544.23	28.68%	18	2,069,812.53	3,142.77	22.75%
Fotal	86	10,616,654.90	10,438.28	100.00%	70	9,097,426.58	7,964.53	100.00%
% Original Principal Balance				4.95%				4.24%
% Outstanding Principal Balance				5.08%				4.32%
2 to 3 Months								
No. of Loans Paying => Monthly CMS	17	2,205,274.32	1,317.30	69.36%	20	3,244,728.47	1,460.71	62.30%
No. of Loans Paying => 75% Monthly CMS	1	461,374.01	0.00	14.51%	1	461,374.01	0.00	8.86%
No. of Loans Paying < 75% Monthly CMS	1	189,195.47	0.00	5.95%	3	318,228.76	538.20	6.11%
No. of Loans That Made No Payment	3	323,748.99	330.17	10.18%	8	1,183,508.08	0.00	22.73%
fotal	22	3,179,592.79	1,647.47	100.00%	32	5,207,839.32	1,998.91	100.00%
6 Original Principal Balance				1.48%				2.43%
% Outstanding Principal Balance				1.52%				2.47%





Quarterly Investor Report

September 2021

			Portfolio Perfo	rmance				
As at: 31/08/2021		This P	eriod			Last Period		
	No.	Balance	Arrears	%	No.	Balance	Arrears	%
3 to 4 Months				_				_
No. of Loans Paying => Monthly CMS	8	1,319,534.68	330.92	60.65%	11	1,635,901.13	773.70	64.66%
No. of Loans Paying => 75% Monthly CMS	0	0.00	0.00	0.00%	0	0.00	0.00	0.00%
No. of Loans Paying < 75% Monthly CMS	0	0.00	0.00	0.00%	0	0.00	0.00	0.00%
No. of Loans That Made No Payment	7	856,218.53	1,175.68	39.35%	7	894,116.97	2,015.28	35.34%
Total	15	2,175,753.21	1,506.60	100.00%	18	2,530,018.10	2,788.98	100.00%
% Original Principal Balance				1.01%				1.18%
% Outstanding Principal Balance				1.04%				1.20%
4+ Months								
No. of Loans Paying => Monthly CMS	46	6,080,328.31	32,337.72	37.34%	44	5,850,203.78	18,195.70	36.14%
No. of Loans Paying => 75% Monthly CMS	2	352,584.85	0.00	2.17%	2	408,178.34	0.00	2.52%
No. of Loans Paying < 75% Monthly CMS	9	1,208,124.72	766.45	7.42%	4	481,037.18	2,912.36	2.97%
No. of Loans That Made No Payment	60	8,642,978.49	52,532.43	53.08%	67	9,448,188.71	60,464.01	58.37%
Total	117	16,284,016.37	85,636.60	100.00%	117	16,187,608.01	81,572.07	100.00%
% Original Principal Balance				7.59%				7.55%
% Outstanding Principal Balance				7.79%				7.69%

NB: The Administrator does not report Days in Arrears but Month in Arrears as referred to by the deal documentation





Quarterly Investor Report

September 2021

Collateral Report

At Close This Period Last Period Original Principal Balance as at close 214,429,719.62 Total Original Number of Loans 1,813 Outstanding Principal Balance as at prior month end 208,968,474.50 210,501,176.23 Total Current Number of Loans 1,784 1,772 Total number of performing loans 1,532 1,547 Total value of performing loans 176,712,457.23 177,478,284.22 Total number of 3+ months 132 135 Total value of 3+ months 18,459,769.58 18,717,626.11 Percentage 3+ months on Original Balance 8.61% 8.73% Percentage 3+ months on Outstanding Balance 8.83% 8.89% Total Value of Arrears Cases 32,256,017.27 33,022,892.01 Total Number of Arrears Cases 240 237 % Original Principal Balance 15.04% 15.40% % Outstanding Principal Balance 15.44% 15.69%



As



Rochester Financing No.3 PLC

Quarterly Investor Report

		Collateral Report	
s at	: 31/08/2021		
		This Period	Last Period
	REPOSSESSIONS		
	Number of Repossessions this Period	1	0
	Repossessions Cured	0	0
	Total Number of Properties Unsold	1	0
	Principal Balance Unsold	109,941.77	0.00
	Principal Balance Cured	0.00	0.00
	% Original Principal Balance	0.05%	0.00%
	%Outstanding Principal Balance	0.05%	0.00%

	This Period	Last Period
SALES OF REPOSSESSIONS		
	Current Balance	Current Balance
Total Number of Repossessions Sold since close	0	0
Total Value of Property Sold	0.00	0.00
Value of Properties Repossessed this period	109,941.77	0.00
Cumulative Value of Properties Repossessed since close	109,941.77	0.00
Number of Properties sold this period	0	0
Value of Properties sold this period	0.00	0.00
Cumulative Loss on Sale	0.00	0.00
Cumulative Loss on Sale % of Original Principal Balance	0.04%	0.00%
Cumulative Redemption Shortfalls incurred	81,532.81	0.00
Period Losses	81,532.81	0.00
Cumulative Losses	81,532.81	0.00





Quarterly Investor Report

Branovmont Bata (CBB)		Septembe
Prepayment Rate (CPR)		
-	This Period	Last Period
Average Constant Prepayment Rate (CPR) Since Issue with Calculation		
Average CPR speed is the amount expressed as an annualised percentage of principal prepaid in excess of scheduled repayments. The average CPR speed is calculated by first dividing the Current Residential Mortgage Loan Principal Balance (i.e. the actual balance) by the Scheduled Residential Mortgage Loan Principal Balance assuming no prepayments have been made (i.e. only scheduled repayments have been made). The quotient is then raised to a power whereby the exponent is the quantity twelve divided by the number of months since issue. Subtract this result from one then multiply it by one hundred (100) to determine the Average CPR speed.	1.32%	1.77%
The calculation is expressed as follows: $CPR_{Avg} = 100 \times \left[1 - \left(\left(\frac{Current Residential Mortgage Loan Principal Balance}{Scheduled Residential Mortgage Loan Principal Balance} \right)^{\frac{12}{months since}} \right) \right]$		
3 Month Periodical Constant Prepayment Rate (CPR) with Calculation (Annualised)		
Annualised Periodical CPR speed is the amount expressed as a periodical percentage of principal prepaid in excess of scheduled repayments. The Periodical CPR speed is calculated by first dividing the Current Residential Mortgage Loan Principal Balance (i.e. the actual balance) by the Scheduled Residential Mortgage Loan Principal Balance in the period assuming no prepayments have been made (i.e. only scheduled repayments have been made). This quotient is then raised to a power whereby the exponent is the quantity twelve divided by the number of months in the period. Subtract this result from the one then multiply it by one hundred (100) to determined the Periodical CPR speed.	n.a.	n.a.
The calculation is expressed as follows: Periodical CPR = $100 \times \left[1 - \left(\frac{Current Residential Mortgage Loan Principal Balance}{Scheduled Residential Mortgage Loan Principal Balance} \right)^{\frac{12}{months in period}} \right]^{\frac{12}{months in period}}$	ī)]	
12 Month Periodical Constant Prepayment Rate (CPR) with Calculation (Annualised)		
Annualised Periodical CPR speed is the amount expressed as a periodical percentage of principal prepaid in excess of scheduled repayments. The Periodical CPR speed is calculated by first dividing the Current Residential Mortgage Loan Principal Balance (i.e. the actual balance) by the Scheduled Residential Mortgage Loan Principal Balance in the period assuming no prepayments have been made (i.e. only scheduled repayments have been made). This quotient is then raised to a power whereby the exponent is the quantity twelve divided by the number of months in the period. Subtract this result from the one then multiply it by one hundred (100) to determined the Periodical CPR speed.	n.a.	n.a.
The calculation is expressed as follows: Periodical CPR = $100 \times \left[1 - \left(\left(\frac{Current Residential Mortgage Loan Principal Balance}{Scheduled Residential Mortgage Loan Principal Balance}\right)^{\frac{12}{months in periodical}}\right)^{\frac{12}{months in periodical}}\right]$	\overline{a}	





Quarterly Investor Report

		This IPD	Last IPD
vaila	able Revenue Receipts	1,514,882.16	n.a.
(a)	first, in or towards satisfaction pro rata and pari passu according to the respective amounts thereof of:		
	(i) any fees, costs, charges, liabilities, expenses and all other amounts then due or to become due and payable in the immediately succeeding Interest Period to the Note Trustee and any Appointee under the provisions of the Trust Deed and the other Transaction Documents together with (if payable) value added tax (VAT) thereon as provided therein; and	1,800.00	n.a.
	(ii) any fees, costs, charges, liabilities, expenses and all other amounts then due or to become due and payable in the immediately succeeding Interest Period to the Security Trustee and any Appointee under the provisions of the Deed of Charge and the other Transaction Documents together with (if payable) VAT thereon as provided therein;	1,800.00	n.a.
(b)	second, in or towards satisfaction pro rata and pari passu according to the respective amounts thereof of:		
	(i) to pay the Issuer an amount equal to £250 on each Interest Payment Date to be retained by the Issuer as profit in respect of the business of the Issuer;	250.00	n.a.
	(ii) any fees, costs, charges, liabilities, expenses and all other amounts then due and payable by the Issuer to the Seller or the Legal Title Holder under the provisions of any Transaction Document, together with (if applicable) VAT thereon as provided therein;	0.00	n.a.
	(iii) any fees, costs, charges, liabilities, expenses and all other amounts then due and payable by the Issuer to Agent Bank, the Registrar and the Principal Paying Agent under the provisions of the Agency Agreement and the other Transaction Documents, together with (if payable) VAT thereon as provided therein;	2,200.00	n.a.
	(iv) any fees, costs, charges, liabilities, expenses and all other amounts then due and payable by the Issuer to the Cash Manager under the provisions of the Cash Management Agreement and the other Transaction Documents, together with VAT (if payable) thereon as provided therein;	12,000.00	n.a.
	(v) any fees, costs, charges, liabilities, expenses and all other amounts (but excluding any Servicing Fee, any Servicer Make-Whole Fee and any Servicing Transition Costs) then due and payable by the Issuer to the Servicer under the provisions of the Servicing Agreement, together with VAT (if payable) thereon as provided therein;	78,780.13	n.a.
	(vi) any costs, charges, liabilities, expenses and all other amounts then due and payable by the Issuer to the Master Servicer under the provisions of the Master Servicing Agreement, together with VAT (if payable) thereon as provided therein;	0.00	n.a.
	(vii) any fees, costs, charges, liabilities, expenses and all other amounts then due and payable by the Issuer to the Back-up Servicer Facilitator under the provisions of the Master Servicing Agreement, together with VAT (if payable) thereon as provided therein;	0.00	n.a.
	(viii) any fees, costs, charges, liabilities, expenses and all other amounts then due and payable by the Issuer to the Corporate Services Provider under the provisions of the Corporate Services Agreement, together with (if payable) VAT thereon as provided therein;	25,877.16	n.a.
	(ix) any fees, costs, charges, liabilities, expenses and all other amounts then due and payable by the Issuer to the Account Bank under the provisions of the Account Bank Agreement, together with (if applicable) VAT thereon as provided therein; and	2,000.00	n.a.





Quarterly Investor Report

			September 2021
	Pre-Acceleration Revenue Priority of Payments		
	(x) any amounts due and payable by the Issuer to third parties and incurred without breach by the Issuer of the Transaction Documents to which it is a party (and for which payment has not been provided for elsewhere) and any amounts necessary to provide for any such amounts expected to become due and payable by the Issuer in the immediately succeeding Interest Period and any amounts required to pay or discharge any liability of the Issuer for corporation tax on any income or chargeable gain of the Issuer to the extent only that such liability to tax is not capable of being satisfied out of amounts retained by the Issuer under item (b)(i) above);	0.00	n.a.
(c)	third, to pay, in or towards satisfaction pro rata and pari passu according to the respective amounts thereof of:		
	(i) any Servicing Fee, Servicer Make-Whole Fee and any Servicing Transition Costs then due and payable by the Issuer to the Servicer under the provisions of the Servicing Agreement, together with VAT (if payable) thereon as provided therein; and	0.00	n.a.
	(ii) the Class Y Certificate Payment due and payable on the Class Y Certificates;	56,985.43	n.a.
(d)	fourth, to provide for amounts due on the relevant Interest Payment Date, to pay, pro rata and pari passu interest due and payable on the Class A Notes;	333,525.51	n.a.
(e)	fifth, (so long as the Class A Notes are outstanding on such Interest Payment Date), to credit the Class A Principal Deficiency Sub-Ledger in an amount sufficient to eliminate any debit thereon (such amounts to be applied in repayment of principal as Available Principal Receipts);	0.00	n.a.
(f)	sixth, to provide for amounts due on the relevant Interest Payment Date, to pay, pro rata and pari passu interest due and payable on the Class B Notes;	60,575.03	n.a.
(g)	seventh, (prior to and excluding the Class B Notes Final Redemption Date), to credit the Liquidity Reserve Fund up to the Liquidity Reserve Fund Required Amount;	0.00	n.a.
(h)	eighth, (so long as the Class B Notes are outstanding on such Interest Payment Date), to credit the Class B Principal Deficiency Sub-Ledger in an amount sufficient to eliminate any debit thereon (such amounts to be applied in repayment of principal as Available Principal Receipts);	0.00	n.a.
(i)	ninth, to provide for amounts due on the relevant Interest Payment Date, to pay, pro rata and pari passu interest due and payable on the Class C Notes;	48,575.76	n.a.
(j)	tenth, (so long as the Class C Notes are outstanding on such Interest Payment Date), to credit the Class C Principal Deficiency Sub-Ledger in an amount sufficient to eliminate any debit thereon (such amounts to be applied in repayment of principal as Available Principal Receipts);	0.00	n.a.
(k)	eleventh, to provide for amounts due on the relevant Interest Payment Date, to pay, pro rata and pari passu interest due and payable on the Class D Notes;	21,665.43	n.a.
(I)	twelfth, (so long as the Class D Notes are outstanding on such Interest Payment Date), to credit the Class D Principal Deficiency Sub-Ledger in an amount sufficient to eliminate any debit thereon (such amounts to be applied in repayment of principal as Available Principal Receipts);	0.00	n.a.





Quarterly Investor Report

			September 2021
	Pre-Acceleration Revenue Priority of Payments		
(m)	thirteenth, to provide for amounts due on the relevant Interest Payment Date, to pay, pro rata and pari passu interest due and payable on the Class E Notes;	21,823.92	n.a.
(n)	fourteenth, (so long as the Class E Notes are outstanding on such Interest Payment Date), to credit the Class E Principal Deficiency Sub-Ledger in an amount sufficient to eliminate any debit thereon (such amounts to be applied in repayment of principal as Available Principal Receipts);	0.00	n.a.
(o)	fifteenth, to provide for amounts due on the relevant Interest Payment Date, to pay, pro rata and pari passu interest due and payable on the Class F Notes;	14,504.09	n.a.
(p)	sixteenth, (so long as the Class F Notes are outstanding on such Interest Payment Date), to credit the Class F Principal Deficiency Sub-Ledger in an amount sufficient to eliminate any debit thereon (such amounts to be applied in repayment of principal as Available Principal Receipts);	0.00	n.a.
(q)	seventeenth, (so long as the Class G Notes will remain outstanding following such Interest Payment Date), to credit the Class G Principal Deficiency Sub-Ledger in an amount sufficient to eliminate any debit thereon (such amounts to be applied in repayment of principal as Available Principal Receipts)	81,532.81	n.a.
(r)	eighteenth, (prior to and excluding the Class G Notes Final Redemption Date), to credit the General Reserve Fund up to the General Reserve Fund Required Amount;	0.00	n.a.
(s)	nineteenth, to pay any amounts due to the Co-Arrangers and the Sole Lead Manager under the Subscription Agreement, subject to the Subscription Agreement Liability Cap and to the extent such amounts have not otherwise been satisfied by way of Subscription Warranty Payment;	0.00	n.a.
(t)	twentieth, on any Interest Payment Date on or after the Step-Up Date, while the Class A Notes, the Class B Notes, the Class C Notes, the Class D Notes, the Class F Notes or the Class G Notes are outstanding, an amount equal to the lesser of: (i) all remaining Available Revenue Receipts; and (ii) the amount required by the Issuer, together with any Available Principal Receipts available to be applied on such Interest Payment Date, to redeem the Class A Notes, the Class B Notes, the Class C Notes, the Class F Notes or the Class F Notes and the Class G Notes in full, such amount to be applied as Available Principal Receipts;	0.00	n.a.
(u)	twenty-first, to pay, pro rata and pari passu interest due and payable on the Class X Notes;	57,694.59	n.a.
(v)	twenty-second, in or towards repayment pro rata and pari passu of principal amounts outstanding on the Class X Notes until the Principal Amount Outstanding on the Class X Notes has been reduced to zero;	693,292.30	n.a.
(w)	twenty-third, any excess amounts pro rata and pari passu to the holders of the Class R Certificates.	0.00	n.a.
	Total paid	1,514,882.16	n.a.





Quarterly Investor Report

	This IPD	Last IPD
vailable Principal Receipts	5,461,195.02	n.a.
 (a) first, any Principal Addition Amounts to be applied to meet any Remaining Revenue Deficiency, subject to the relevant Principal Addition Amount Conditions being satisfied; 	0.00	n.a.
 (b) second, in or towards repayment pro rata and pari passu of principal amounts outstanding on the Class A Notes until the Principal Amount Outstanding on the Class A Notes has been reduced to zero; 	5,461,195.02	n.a.
 (c) third, in or towards repayment pro rata and pari passu of principal amounts outstanding on the Class B Notes until the Principal Amount Outstanding on the Class B Notes has been reduced to zero; 	0.00	n.a.
 (d) fourth, in or towards repayment pro rata and pari passu of principal amounts outstanding on the Class C Notes until the Principal Amount Outstanding on the Class C Notes has been reduced to zero; 	0.00	n.a.
 (e) fifth, in or towards repayment pro rata and pari passu of principal amounts outstanding on the Class D Notes until the Principal Amount Outstanding on the Class D Notes has been reduced to zero; 	0.00	n.a.
 (f) sixth, in or towards repayment pro rata and pari passu of principal amounts outstanding on the Class E Notes until the Principal Amount Outstanding on the Class E Notes has been reduced to zero; 	0.00	n.a.
(g) seventh, in or towards repayment pro rata and pari passu of principal amounts outstanding on the Class F Notes until the Principal Amount Outstanding on the Class F Notes has been reduced to zero;	0.00	n.a.
(h) eighth, in or towards repayment pro rata and pari passu of principal amounts outstanding on the Class G Notes until the Principal Amount Outstanding on the Class G Notes has been reduced to zero; and	0.00	n.a.
(i) ninth, any excess amounts to be applied as Available Revenue Receipts in accordance with the Pre-Acceleration Revenue Priority of Payments.	0.00	n.a.
Total paid	5,461,195.02	n.a.





Quarterly Investor Report

lable Funds first, in or towards satisfaction pro rata and pari passu according to the respective amounts thereof of: (i) any fees, costs, charges, liabilities, expenses and all other amounts then due or to become due and payable in the immediately succession	0.00	n.a.
(i) any fees, costs, charges, liabilities, expenses and all other amounts then due or to become due and payable in the immediately succe		
	مماليم م	
Interest Period to the Note Trustee and any Appointee under the provisions of the Trust Deed and the other Transaction Documents togo with (if payable) value added tax (VAT) thereon as provided therein; and		n.a.
(ii) any fees, costs, charges, liabilities, expenses and all other amounts then due or to become due and payable in the immediately succe Interest Period to the Security Trustee and any Appointee under the provisions of the Deed of Charge and the other Transaction Docume together with (if payable) VAT thereon as provided therein;	0 0.00	n.a.
second, in or towards satisfaction pro rata and pari passu according to the respective amounts thereof of:		
(i) any fees, costs, charges, liabilities, expenses and all other amounts then due and payable by the Issuer to the Seller or the Legal Title under the provisions of any Transaction Document, together with (if applicable) VAT thereon as provided therein;	e Holder 0.00	n.a.
(ii) any fees, costs, charges, liabilities, expenses and all other amounts then due and payable by the Issuer to the Agent Bank, the Regist the Principal Paying Agent under the provisions of the Agency Agreement and the other Transaction Documents, together with (if payabl thereon as provided therein;		n.a.
(iii) any fees, costs, charges, liabilities, expenses and all other amounts then due and payable by the Issuer to the Cash Manager under the provisions of the Cash Management Agreement and the other Transaction Documents, together with VAT (if payable) thereon as provide therein;		n.a.
(iv) any fees, costs, charges, liabilities, expenses and all other amounts then due and payable by the Issuer to the Corporate Services Pr under the provisions of the Corporate Services Agreement, together with (if payable) VAT thereon as provided therein; and	Provider 0.00	n.a.
(v) any fees, costs, charges, liabilities, expenses and all other amounts then due and payable by the Issuer to the Account Bank under th provisions of the Account Bank Agreement, together with (if applicable) VAT thereon as provided therein;	he 0.00	n.a.
third, in or towards satisfaction pro rata and pari passu according to the respective amounts thereof of:		
(i) any fees, costs, charges, liabilities, expenses and all other amounts then due and payable by the Issuer to the Servicer under the prov of the Servicing Agreement, together with VAT (if payable) thereon as provided therein;	visions 0.00	n.a.
(ii) any costs, charges, liabilities, expenses and all other amounts then due and payable by the Issuer to the Master Servicer under the provisions of the Master Servicing Agreement, together with VAT (if payable) thereon as provided therein;	0.00	n.a.
(iii) any fees, costs, charges, liabilities, expenses and all other amounts then due and payable by the Issuer to the Back-up Servicer Faci under the provisions of the Master Servicing Agreement, together with VAT (if payable) thereon as provided therein;	cilitator 0.00	n.a.
(iv) the Class Y Certificate Payment due and payable on the Class Y Certificates;	0.00	n.a.
fourth, to pay pro rata and pari passu according to the respective outstanding amounts thereof interest and principal due and payable on the A Notes until the Principal Amount Outstanding on the Class A Notes has been reduced to zero;	ne Class 0.00	n.a.





Quarterly Investor Report

	Post-Acceleration Priority of Payments		
(e)	fifth, to pay pro rata and pari passu according to the respective outstanding amounts thereof interest and principal due and payable on the Class B Notes until the Principal Amount Outstanding on the Class B Notes has been reduced to zero;	0.00	n.a.
(f)	sixth, to pay pro rata and pari passu according to the respective outstanding amounts thereof interest and principal due and payable on the Class C Notes until the Principal Amount Outstanding on the Class C Notes has been reduced to zero;	0.00	n.a.
(g)	seventh, to pay pro rata and pari passu according to the respective outstanding amounts thereof interest and principal due and payable on the Class D Notes until the Principal Amount Outstanding on the Class D Notes has been reduced to zero;	0.00	n.a.
(h)	eighth, to pay pro rata and pari passu according to the respective outstanding amounts thereof interest and principal due and payable on the Class E Notes until the Principal Amount Outstanding on the Class E Notes has been reduced to zero;	0.00	n.a.
(i)	ninth, to pay pro rata and pari passu according to the respective outstanding amounts thereof interest and principal due and payable on the Class F Notes until the Principal Amount Outstanding on the Class F Notes has been reduced to zero;	0.00	n.a.
(j)	tenth, to pay pro rata and pari passu according to the respective outstanding amounts thereof principal due and payable on the Class G Notes until the Principal Amount Outstanding on the Class G Notes has been reduced to zero;	0.00	n.a.
(k)	eleventh, to pay pro rata and pari passu according to the respective outstanding amounts thereof interest and principal due and payable on the Class X Notes until the Principal Amount Outstanding on the Class X Notes has been reduced to zero;	0.00	n.a.
(I)	twelfth, to pay any amounts due to the Co-Arrangers and the Sole Lead Manager under the Subscription Agreement, subject to the Subscription Agreement Liability Cap and to the extent such amounts have not otherwise been satisfied by way of Subscription Warranty Payment;	0.00	n.a.
(m)	thirteenth, to pay the Issuer an amount equal to £250 to be retained by the Issuer as profit in respect of the business of the Issuer;	0.00	n.a.
(n)	fourteenth, to pay any amounts due and payable by the Issuer to third parties and incurred without breach by the Issuer of the Transaction Documents to which it is a party (and for which payment has not been provided for elsewhere) and any amounts necessary to provide for any such amounts expected to become due and payable by the Issuer in the immediately succeeding Interest Period and any amounts required to pay or discharge any liability of the Issuer for corporation tax on any income or chargeable gain of the Issuer, to the extent only that such liability to tax is not capable of being satisfied out of amounts retained by the Issuer under item (m) above; and	0.00	n.a.

(o)	fifteenth, any excess amounts pro rata and pari passu to the holders of the Class R Certificates.		0.00	n.a.
	Το	otal paid	0.00	n.a.





Quarterly Investor Report

Portfolio Anal

	Portfolio Analysis			
Current Balance	Current Balance	Current Balance (%)	Number of Accounts	Number of Accounts (%)
0 <=x< 75,000	25,341,214.07	12.12%	568	32.02%
75,000 <=x< 100,000	24,167,713.61	11.56%	275	15.50%
100,000 <=x< 125,000	32,393,515.78	15.50%	289	16.29%
125,000 <=x< 150,000	26,818,609.38	12.83%	195	10.99%
150,000 <=x< 175,000	24,506,496.18	11.72%	152	8.57%
175,000 <=x< 200,000	18,813,861.99	9.00%	101	5.69%
200,000 <=x< 225,000	10,333,961.00	4.94%	49	2.76%
225,000 <=x< 250,000	10,384,743.67	4.97%	44	2.48%
250,000 <=x< 275,000	7,548,947.09	3.61%	29	1.63%
275,000 <=x< 300,000	4,014,442.64	1.92%	14	0.79%
300,000 <=x< 325,000	5,281,227.95	2.53%	17	0.96%
325,000 <=x< 350,000	2,687,345.28	1.29%	8	0.45%
350,000 <=x< 375,000	1,461,627.49	0.70%	4	0.23%
375,000 <=x	15,296,301.18	7.32%	29	1.63%
Total	209,050,007.31	100.00%	1,774	100.00%

Original Balance	Current Balance	Current Balance (%)	Number of Accounts	Number of Accounts (%)
0 <=x< 75,000	11,685,628.12	5.59%	277	15.61%
75,000 <=x< 100,000	24,309,629.93	11.63%	361	20.35%
100,000 <=x< 125,000	34,197,450.97	16.36%	346	19.50%
125,000 <=x< 150,000	29,281,317.57	14.01%	240	13.53%
150,000 <=x< 175,000	26,894,691.69	12.87%	191	10.77%
175,000 <=x< 200,000	19,902,736.40	9.52%	120	6.76%
200,000 <=x< 225,000	12,424,474.47	5.94%	67	3.78%
225,000 <=x< 250,000	11,582,137.34	5.54%	54	3.04%
250,000 <=x< 275,000	8,373,698.16	4.01%	34	1.92%
275,000 <=x< 300,000	3,951,872.29	1.89%	16	0.90%
300,000 <=x< 325,000	5,625,024.26	2.69%	19	1.07%
325,000 <=x< 350,000	3,198,093.73	1.53%	10	0.56%
350,000 <=x< 375,000	1,304,581.84	0.62%	4	0.23%
375,000 <=x	16,318,670.54	7.81%	35	1.97%
Total	209,050,007.31	100.00%	1,774	100.00%





Quarterly Investor Report

Portfolio Analysis				
Original LTV	Current Balance	Current Balance (%)	Number of Accounts	Number of Accounts (%)
0 <=x< 70%	43,367,537.88	20.75%	489	27.56%
70% <=x< 75%	19,109,736.97	9.14%	172	9.70%
75% <=x< 80%	23,835,124.90	11.40%	190	10.71%
80% <=x< 85%	35,834,251.56	17.14%	253	14.26%
85% <=x< 90%	45,951,952.63	21.98%	362	20.41%
90% <=x< 95%	38,413,174.48	18.38%	290	16.35%
95% <=x< 100%	2,538,228.89	1.21%	18	1.01%
100% <=x< 105%	0.00	0.00%	0	0.00%
105% <=x	0.00	0.00%	0	0.00%
Total	209,050,007.31	100.00%	1,774	100.00%
Current LTV	Current Balance	Current Balance (%)	Number of Accounts	Number of Accounts (%)
0% <=x< 70%	47,162,776.93	22.56%	574	32.36%
70% <=x< 75%	18,939,088.45	9.06%	166	9.36%
75% <=x< 80%	28,238,948.15	13.51%	215	12.12%
80% <=x< 85%	32,471,025.12	15.53%	256	14.43%
85% <=x< 90%	46,536,240.76	22.26%	329	18.55%
90% <=x< 95%	30,510,998.15	14.60%	196	11.05%
95% <=x< 100%	4,871,388.64	2.33%	35	1.97%
100% <=x< 105%	319,541.11	0.15%	3	0.17%
105% <=x	0.00	0.00%	0	0.00%
Total	209,050,007.31	100.00%	1,774	100.00%





Quarterly Investor Report

		Portfolio	Analysis	
Origination Year	Current Balance	Current Balance (%)	Number of Accounts	Number of Accounts (%)
<=2008	208,347,313.22	99.66%	1,766	99.55%
2009	300,002.84	0.14%	4	0.23%
2010	0.00	0.00%	0	0.00%
2011	310,049.31	0.15%	3	0.17%
2012	0.00	0.00%	0	0.00%
2013	92,641.94	0.04%	1	0.06%
2014	0.00	0.00%	0	0.00%
2015	0.00	0.00%	0	0.00%
2016	0.00	0.00%	0	0.00%
Total	209,050,007.31	100.00%	1,774	100.00%
Original Term (years)	Current Balance	Current Balance (%)	Number of Accounts	Number of Accounts (%)
0 <=x< 15	7,062,371.72	3.38%	36	2.03%
15 <=x< 17	15,950,666.46	7.63%	148	8.34%
17 <=x< 19	11,829,238.33	5.66%	105	5.92%
19 <=x< 21	45,863,637.75	21.94%	358	20.18%
21 <=x< 23	11,184,083.06	5.35%	110	6.20%
23 <=x< 25	8,668,166.07	4.15%	86	4.85%
25 <=x< 27	90,653,905.66	43.36%	756	42.62%
27 <=x< 29	2,081,588.86	1.00%	23	1.30%
29 <=x	15,756,349.40	7.54%	152	8.57%
Total	209,050,007.31	100.00%	1,774	100.00%





Quarterly Investor Report

		Portfolio	Analysis	
Remaining Term (years)	Current Balance	Current Balance (%)	Number of Accounts	Number of Accounts (%)
0 <=x< 5	34,651,040.50	16.58%	286	16.12%
5 <=x< 8	51,069,502.56	24.43%	400	22.55%
8 <=x< 11	16,239,679.71	7.77%	166	9.36%
11 <=x< 14	89,854,568.15	42.98%	753	42.45%
14 <=x< 17	14,362,276.75	6.87%	139	7.84%
17 <=x< 20	566,591.16	0.27%	7	0.39%
20 <=x< 23	2,306,348.48	1.10%	23	1.30%
23 <=x< 26	0.00	0.00%	0	0.00%
26 <=x	0.00	0.00%	0	0.00%
Total	209,050,007.31	100.00%	1,774	100.00%
Repayment Type	Current Balance	Current Balance (%)	Number of Accounts	Number of Accounts (%)
Interest Only	22,688,059.04	10.85%	447	25.20%
Repayment	186,361,948.27	89.15%	1,327	74.80%
Part & Part	0.00	0.00%	0	0.00%
Total	209,050,007.31	100.00%	1,774	100.00%
Current Interest	Current Balance	Current Balance (%)	Number of Accounts	Number of Accounts (%)
0.00% <=x< 1.00%	78,142,933.83	37.38%	729	41.09%
1.00% <=x< 1.50%	49,050,713.00	23.46%	418	23.56%
1.50% <=x< 2.00%	18,085,956.47	8.65%	136	7.67%
2.00% <=x< 2.50%	20,225,400.93	9.67%	152	8.57%
2.50% <=x< 3.00%	19,563,069.38	9.36%	157	8.85%
3.00% <=x< 3.50%	9,353,161.10	4.47%	74	4.17%
3.50% <=x< 4.00%	7,586,007.34	3.63%	44	2.48%
4.00% <=x< 4.50%	3,838,855.20	1.84%	30	1.69%
4.50% <=x< 5.00%	354,900.84	0.17%	5	0.28%
5.00% <=x< 5.50%	1,654,222.80	0.79%	16	0.90%
5.50% <=x	1,194,786.42	0.57%	13	0.73%
Total	209,050,007.31	100.00%	1,774	100.00%





Quarterly Investor Report

	Portfolio Analysis				
Current Margin	Current Balance	Current Balance (%)	Number of Accounts	Number of Accounts (%)	
0 <=x< 2.00%	16,348,489.36	7.82%	170	9.58%	
2.00% <=x< 2.25%	44,041,060.21	21.07%	397	22.38%	
2.25% <=x< 2.50%	34,038,576.10	16.28%	296	16.69%	
2.50% <=x< 2.75%	16,368,528.14	7.83%	137	7.72%	
2.75% <=x< 3.00%	17,722,277.93	8.48%	156	8.79%	
3.00% <=x< 3.25%	21,204,515.18	10.14%	167	9.41%	
3.25% <=x< 3.50%	22,107,895.13	10.58%	159	8.96%	
3.50% <=x< 3.75%	17,551,838.80	8.40%	141	7.95%	
3.75% <=x< 4.00%	6,133,163.91	2.93%	50	2.82%	
4.00% <=x< 4.25%	8,479,454.98	4.06%	53	2.99%	
4.25% <=x	5,054,207.57	2.42%	48	2.71%	
Total	209,050,007.31	100.00%	1,774	100.00%	
Interest Rate Type	Current Balance	Current Balance (%)	Number of Accounts	Number of Accounts (%)	
BBR	38,742,480.08	18.53%	290	16.35%	
3 Month Libor	109,109,513.32	52.19%	894	50.39%	
Standard Variable Rate	61,198,013.91	29.27%	590	33.26%	
No Data	0.00	0.00%	0	0.00%	
Total	209,050,007.31	100.00%	1,774	100.00%	
	0	0	Normalistic of Assessments		
Loan Purpose	Current Balance	Current Balance (%)	Number of Accounts	Number of Accounts (%)	
Purchase	60,464,990.29	28.92%	485	27.34%	
Re-Mortgage	44,134,376.63	21.11%	363	20.46%	
Debt consolidation	46,635,397.04	22.31%	431	24.30%	
Equity Release	34,344,988.36	16.43%	312	17.59%	
Right to buy	1,713,715.33	0.82%	22	1.24%	
Other	21,756,539.66	10.41%	161	9.08%	
No Data	0.00	0.00%	0	0.00%	
Total	209,050,007.31	100.00%	1,774	100.00%	





Quarterly Investor Report

Buy-To-Let	Current Balance	Current Balance (%)	Number of Accounts	Number of Accounts (%)
Yes	36,205,537.09	17.32%	307	17.31%
No	172,844,470.22	82.68%	1,467	82.69%
Total	209,050,007.31	100.00%	1,774	100.00%
Arrears Multiple	Current Balance	Current Balance (%)	Number of Accounts	Number of Accounts (%)
x <=0	176,788,909.07	84.57%	1,533	86.41%
1 <=x< 2	10,616,654.90	5.08%	86	4.85%
2 <=x<3	3,179,592.79	1.52%	22	1.24%
3 <=x	18,464,850.55	8.83%	133	7.50%
Total	209,050,007.31	100.00%	1,774	100.00%
Income Verification	Current Balance	Current Balance (%)	Number of Accounts	Number of Accounts (%)
Yes	51,487,484.32	24.63%	561	31.62%
Self-cert with affordability	157,562,522.99	75.37%	1,213	68.38%
No Data	0.00	0.00%	0	0.00%
Total	209,050,007.31	100.00%	1,774	100.00%
Valuation Type	Current Balance	Current Balance (%)	Number of Accounts	Number of Accounts (%)
Full, Internal and External	206,597,238.23	98.83%	1,722	97.07%
AVM	2,452,769.08	1.17%	52	2.93%
No Data	0.00	0.00%	0	0.00%
Total	209,050,007.31	100.00%	1,774	100.00%





Quarterly Investor Report

	Portfolio Analysis				
Region	Current Balance	Current Balance (%)	Number of Accounts	Number of Accounts (%)	
East	6,540,229.73	3.13%	64	3.61%	
East Midlands	11,113,378.26	5.32%	101	5.69%	
London	17,469,677.06	8.36%	100	5.64%	
North East	8,395,713.26	4.02%	109	6.14%	
North West	24,398,536.76	11.67%	247	13.92%	
Scotland	8,144,580.88	3.90%	110	6.20%	
South East	54,621,073.03	26.13%	339	19.11%	
South West	27,664,830.68	13.23%	202	11.39%	
Northern Ireland	9,075,074.13	4.34%	82	4.62%	
West Midlands	17,170,274.12	8.21%	160	9.02%	
Yorkshire and the Humber	13,821,444.92	6.61%	150	8.46%	
Wales	10,635,194.48	5.09%	110	6.20%	
Total	209,050,007.31	100.00%	1,774	100.00%	
Year Built	Current Balance	Current Balance (%)	Number of Accounts	Number of Accounts (%)	
x< 1900	0.00	0.00%	0	0.00%	
1900 <=x< 1920	0.00	0.00%	0	0.00%	
1920 <=x< 1940	0.00	0.00%	0	0.00%	
1940 <=x< 1960	0.00	0.00%	0	0.00%	
1960 <=x< 1980	0.00	0.00%	0	0.00%	
1980 <=x< 2000	0.00	0.00%	0	0.00%	
2000 <=x< 2002	0.00	0.00%	0	0.00%	
2002 <=x< 2004	0.00	0.00%	0	0.00%	
2004 <=x< 2006	0.00	0.00%	0	0.00%	
2006 <=x< 2013	0.00	0.00%	0	0.00%	
No Data	209,050,007.31	100.00%	1,774	100.00%	
Total	209,050,007.31	100.00%	1,774	100.00%	





Quarterly Investor Report

Portfolio Analysis					
Seasoning (years)	Current Balance	Current Balance (%)	Number of Accounts	Number of Accounts (%)	
0 <=x< 10	114,453.59	0.05%	2	0.11%	
10 <=x< 15	205,561,306.46	98.33%	1,745	98.37%	
15 <=x< 20	3,374,247.26	1.61%	27	1.52%	
20 <=x	0.00	0.00%	0	0.00%	
Total	209,050,007.31	100.00%	1,774	100.00%	
Employment Type	Current Balance	Current Balance (%)	Number of Accounts	Number of Accounts (%)	
Employed	110,078,003.32	52.66%	788	44.42%	
Self Employed	96,705,538.29	46.26%	965	54.40%	
No Data	2,266,465.70	1.08%	21	1.18%	
Total	209,050,007.31	100.00%	1,774	100.00%	
Property Type	Current Balance	Current Balance (%)	Number of Accounts	Number of Accounts (%)	
House, Detached or Semi-Detatched	102,911,904.45	49.23%	764	43.07%	
Flat/Apartment	28,219,537.67	13.50%	255	14.37%	
Bungalow	13,237,816.60	6.33%	91	5.13%	
Terraced House	64,507,877.87	30.86%	663	37.37%	
Commercial use with recourse to the borrower	0.00	0.00%	0	0.00%	
Other	172,870.72	0.08%	1	0.06%	
No Data	0.00	0.00%	0	0.00%	
Total	209,050,007.31	100.00%	1,774	100.00%	
Date		31/08/2021	Weighted Average Seaso	ning (yrs)	14.00
Current Balance		209,050,007.31	Weighted Average Remaining Maturity (yrs)		8.51
Number of Accounts		1,774			
Average Loan Balance		117,841.04	Interest Only		186,361,948.2
Maximum Loan Balance		999,694.65	Weighted Average Original LTV		89.51%
Weighted Average Interest Rate		2.85%	Weighted Average Currer	nt LTV	78.33%
Weighted Average Mortga	age Margin	2.75%			





Quarterly Investor Report

Payment Holiday Summary					
Count of Holiday Payments by Duration in Months	3				
н	2				
Principal Balance of Holiday Payments by Duration in Months	3				
Н	148,510.22				





DISCLAIMER

U.S. Bank Global Corporate Trust is a trading name of U.S. Bank Global Corporate Trust Limited and Elavon Financial Services DAC (each a U.S. Bancorp group company). U.S. Bank Global Corporate Trust Limited is a limited company registered in England and Wales having the registration number 05521133 and a registered address of 125 Old Broad Street, Fifth Floor, London, EC2N 1AR. U.S. Bank Global Corporate Trust Limited, Dublin Branch is registered in Ireland with the Companies Registration Office under Reg. No. 909340 with its registered office at Building 8, Cherrywood Business Park, Loughlinstown, Dublin 18, Ireland D18 W319. Elavon Financial Services DAC (a U.S. Bancorp Company), trading as U.S. Bank Global Corporate Trust, is regulated by the Central Bank of Ireland. Registered in Ireland with the Companies Registration Office, Reg. No. 418442. The liability of the member is limited. Registered Office: Building 8, Cherrywood Business Park, Loughlinstown, Dublin 18, Ireland D18 W319. Directors: A list of names and personal details of every director of the company is available for inspection to the public at the company's registered office for a nominal fee.

In the UK, Elavon Financial Services DAC trades as U.S. Bank Global Corporate Trust through its UK Branch from its establishment at 125 Old Broad Street, Fifth Floor, London, EC2N 1AR (registered with the Registrar of Companies for England and Wales under Registration No. BR020005). Authorised and regulated by the Central Bank of Ireland. Authorised by the Prudential Regulation Authority and with deemed variation of permission. Subject to regulation by the Financial Conduct Authority and limited regulation by the Prudential Regulation Authority. Details of the Temporary Permissions Regime, which allows EEA-based firms to operate in the UK for a limited period while seeking full authorisation, are available on the Financial Conduct Authority's website. All banking services are provided through Elavon Financial Services DAC. U.S. Bank Global Corporate Trust Limited is a Trust Corporation and not banking institutions and is not authorised to carry on banking business in the United Kingdom, Ireland or any other jurisdiction.