

Report for Distribution dated Oct 16, 2023







Monthly Investor Report

<b>`</b>	_	L	$\sim$	$\sim$
)(:	()	ber	~	1/.5

Analyst Henry Boateng U.S. Bank Global Corporate Trust Address 5th Floor henry.boateng@usbank.com 125 Old Broad Street 44.207.330.2355 London, EC2N 1AR

Distribution Date 16-Oct-23 U.S. Bank Global Corporate Trust Website <a href="https://pivot.usbank.com">https://pivot.usbank.com</a>

General Information	
Interest Payment Date:	16-Oct-23
Prior Interest Payment Date:	18-Sep-23
Next Interest Payment Date:	16-Nov-23
Distribution Count:	14
Closing Date:	4-Aug-22
Final Maturity Date:	16-May-59
Interest Determination Date:	9-Oct-23
Next Interest Determination Date:	9-Nov-23
Index:	Compounded Daily SONIA
Currency:	GBP (£)

Content	
Deal Summary	2
Deal Performance Summary - Last 4 IPD	3
Collateral Performance Graphs	4
Delinquencies Graphs	5
Deal Counterparties	6
Note Distribution Detail	7
Note Interest Reconciliation - Accrual	8
Note Interest Reconciliation - Deferred	9
Note Principal Reconciliation	10
Residual Certificates	11
Ratings Information	12
Cash Reconciliation	13
Other Required Information	14
Mortgage Principal Analysis	15
Principal Deficiency Ledger	16
Reserve Fund Ledger	17
Reserve Funds and Principal Allocation	18
Swap Transaction Details	19
Triggers	20-21
Portfolio Performance	22-23
Collateral Report	24-25
Prepayment Rate (CPR)	26
Priority of Payments	27-33
Portfolio Analysis	34-42





Monthly Investor Report

October 2023

Deal Summary										
Notes	Original Principal Balance	Credit Enhancement on Closing		RS Initial ings	Outstanding Principal Balance	Pool Factor	Current Credit Enhancement		S Current	Fitch/DBRS Watch
Class A1 Notes	589,732,000.00	15.50%	AAA	AAA	293,041,250.49	0.496906	19.87%	AAA	AAA	
Class A2 Notes	518,446,000.00	15.50%	AAA	AAA	518,446,000.00	1.000000	19.87%	AAA	AAA	
Class Z Notes	187,936,000.00	1.00%	NR	NR	187,936,000.00	1.000000	1.07%	NR	NR	
Class X Notes	12,961,000.00	0.00%	NR	NR	949,030.64	0.073222	0.00%	NR	NR	

Total 1,309,075,000.00 1,000,372,281.13





Monthly Investor Report

	De	al Performance Summa	ary - Last 4 IPD		
	Cut off	IPD 11	IPD 12	IPD 13	IPD 14
Delinquencies					
1-2 Months in Arrears		1.66%	1.29%	1.13%	1.66%
2-3 Months in Arrears		0.21%	0.41%	0.27%	0.49%
3-4 Months in Arrears		0.03%	0.04%	0.26%	0.06%
4+ Months in Arrears		0.31%	0.24%	0.22%	0.41%
Excess Spread					
Amount during Period		0.00	0.00	0.00	0.00
Percentage of Pool (Annualised)		0.00%	0.00%	0.00%	0.00%
Constant Prepayment Rate (CPR)					
Period		19.53%	27.34%	33.26%	34.22%
Since Cut off		15.43%	17.41%	18.94%	19.87%
Principal Payment Rate (PPR)					
Total Principal Payments in Period		30,892,849.28	41,043,720.21	38,107,377.10	31,544,364.73
Principal Cut off Balance	1,295,980,865.99	1,109,985,578.52	1,068,941,858.31	1,030,834,481.21	999,290,116.48
Percentage of Cut off Balance (%)		2.78%	3.84%	3.70%	3.16%
Payment Rate					
Percentage of Interest Due (%)		100.00%	100.00%	100.00%	100.00%
Cumulative Losses					
Percentage of Initial Principal Balance (%)		0.00%	0.00%	0.00%	0.00%

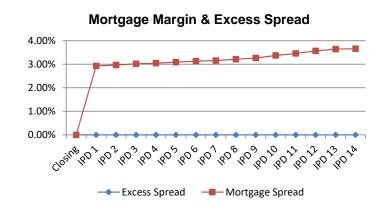


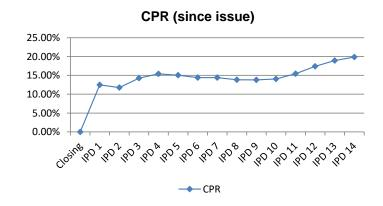


Monthly Investor Report

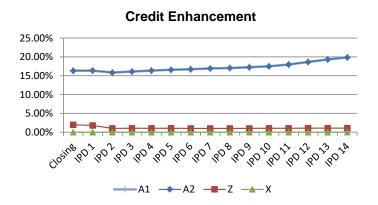
October 2023

#### **Collateral Performance Graphs**











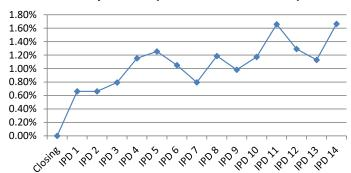


Monthly Investor Report

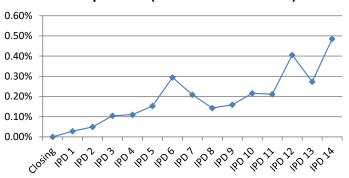
October 2023

### **Delinquencies Graphs**

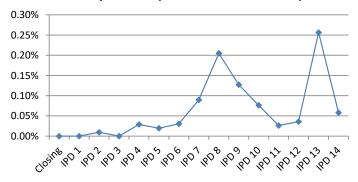
### **Delinquencies (1-2 Months in Arrears)**



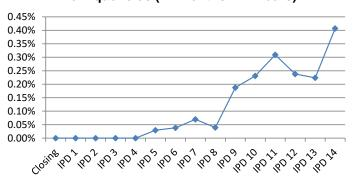
### **Delinquencies (2-3 Months in Arrears)**



### **Delinquencies (3-4 Months in Arrears)**



### **Delinquencies (4+ Months in Arrears)**







Monthly Investor Report

October 2023

		Deal Counterparties  DBRS						•
Role	Counterparty	Long- Term	Short- Term	Rating Trigger	Long- Term	Short- Term	Rating Trigger	comments
Issuer	Canterbury Finance No.5 PLC							
Holdings	Canterbury Finance Holdings No.5 Limited							
Servicer	OneSavings Bank PLC							
Seller	OneSavings Bank PLC							
Cash Manager	U.S. Bank Global Corporate Trust Limited							
Swap Provider	Banco Santander, S.A.	A(high)	R-1(middle	) A	Α	F1	A/F1	
Issuer Account Bank	Elavon Financial Services DAC, UK Branch			Α	A+	F1	A/F1	
Security Trustee	U.S. Bank Trustees Limited							
Note Trustee	U.S. Bank Trustees Limited							
Principal Paying Agent	Elavon Financial Services DAC, UK Branch							
Agent Bank	Elavon Financial Services DAC, UK Branch							
Registrar	Elavon Financial Services DAC, UK Branch							
Corporate Services Provider	CSC Capital Markets UK Limited							
Back-up Servicer Facilitator	CSC Capital Markets UK Limited							
Share Trustee	CSC Corporate Services (UK) Limited							
Arranger	Merrill Lynch International							

Pursuant to the Subscription Agreement, OSB, (in its capacity as originator for the purposes of (i) the UK Securitisation Regulation and (ii) under the Transaction Documents in connection with the EU Securitisation Regulation) will undertake to the Lead Manager and the Arranger that it will (i) retain on an ongoing basis the Retained Interest in accordance with (i) the UK Retention Requirement and (ii) the EU Retention Requirement (subject to the Retained Interest), (ii) comply with the disclosure obligations under Article 7(I)(e)(iii) of the UK Securitisation Regulation by confirming the risk retention of the Seller as contemplated by Articles 6(1) and 6.3(a) of the UK Securitisation Regulation, (iii) not sell, hedge or otherwise mitigate (and shall procure that none of its affiliates shall sell, hedge or otherwise mitigate) the credit risk under or associated with the Retained Interest except to the extent permitted under the UK Securitisation Regulation or as would be permitted as determined in accordance with Article 6 of the EU Securitisation Regulation and (iv) not change the manner or form in which it holds the Retained Interest. As at the Closing Date, such retention requirement will be satisfied by OSB retaining no less than 5 per cent. of the nominal value of each Class of Notes sold to investors in accordance with Article 6(3)(a) of the EU Securitisation Regulation and Article 6(3)(a) of the UK Securitisation Regulation. Any change to the manner in which such interest is held will be notified to the Noteholders.

Page 6 of 42





Monthly Investor Report

Note Distribution Detail									
Notes	ISIN / Common Code	Original Principal Balance	No. Of Notes	Beginning Principal Balance	Total Principal Distribution	Ending Principal Balance	Total Interest Distribution	Note Placement	
Class A1 Notes	XS2497072285 / 249707228	589,732,000.00	5,897	324,585,615.22	31,544,364.73	293,041,250.49	1,617,386.11	Public	
Class A2 Notes	XS2497073176 / 249707317	518,446,000.00	5,184	518,446,000.00	0.00	518,446,000.00	2,623,149.26	Public	
Class Z Notes	XS2497073333 / 249707333	187,936,000.00	1,879	187,936,000.00	0.00	187,936,000.00	0.00	Public	
Class X Notes	XS2497073507 / 249707350	12,961,000.00	130	2,407,940.62	1,458,909.97	949,030.64	18,833.18	Public	
Total		1,309,075,000.00	13,091	1,033,375,555.84	33,003,274.70	1,000,372,281.13	4,259,368.55		



Total



# **Canterbury Finance No.5 PLC**

Monthly Investor Report

October 2023

4,259,368.55

				Note Interest Reconci	iliation - Accrual			
Notes	s ISIN / Common Code	Method	Days	Beginning Principal Balance	Rate of Interest	Total Interest Accrued	Other Interest	Total Interest Distribution
Class A1 N	Notes XS2497072285 / 249707228	Actual/365 (Fixed)	28	324,585,615.22	6.49560%	1,617,386.11	0.00	1,617,386.11
Class A2 N	Notes XS2497073176 / 249707317	Actual/365 (Fixed)	28	518,446,000.00	6.59560%	2,623,149.26	0.00	2,623,149.26
Class Z N	Notes XS2497073333 / 249707333	Actual/365 (Fixed)	28	187,936,000.00	0.00000%	0.00	0.00	0.00
Class X N	Notes XS2497073507 / 249707350	Actual/365 (Fixed)	28	2,407,940.62	10.19560%	18,833.18	0.00	18,833.18

4,259,368.55

0.00

1,033,375,555.84





Monthly Investor Report

October 2023

### Note Interest Reconciliation - Deferred

Page 9 of 42

Notes	ISIN / Common Code	Beginning Deferred Interest	Interest Accrued on Deferred Interest	Current Period Deferred Interest	Deferred Interest Payments	Ending Deferred Interest
Class A1 Notes	XS2497072285 / 249707228	0.00	0.00	0.00	0.00	0.00
Class A2 Notes	XS2497073176 / 249707317	0.00	0.00	0.00	0.00	0.00
Class Z Notes	XS2497073333 / 249707333	0.00	0.00	0.00	0.00	0.00
Class X Notes	XS2497073507 / 249707350	0.00	0.00	0.00	0.00	0.00
Total		0.00	0.00	0.00	0.00	0.00





Monthly Investor Report

		Note Principal Reconcili	ation		
Notes	Beginning Principal Balance	Total Principal Distribution	Ending Principal Balance	Credit S Original (1)	Support Current (2)
Class A1 Notes	324,585,615.22	31,544,364.73	293,041,250.49	15.50%	19.87%
Class A2 Notes	518,446,000.00	0.00	518,446,000.00	15.50%	19.87%
Class Z Notes	187,936,000.00	0.00	187,936,000.00	1.00%	1.07%
Class X Notes	2,407,940.62	1,458,909.97	949,030.64	0.00%	0.00%
Total	1,033,375,555.84	33,003,274.70	1,000,372,281.13		

<sup>(1)</sup> Determined as follows: Original Principal Balance of all subordinate classes plus General Reserve Fund/Total Original Principal Balance

<sup>(2)</sup> Determined as follows: Ending Principal Balance of all subordinate classes plus General Reserve Fund/Total Ending Principal Balance





Monthly Investor Report

October 2023

### **Residual Certificates**

Notes	ISIN / Common Code	Total Amount Distribution
RC1 Residual Certificates	XS2497074653 / 249707465	0.00
RC2 Residual Certificates	XS2497074901 / 249707490	0.00
ERC Certificates	XS2497074497 / 249707449	47,385.17
Total		47,385.17





Monthly Investor Report

October 2023

	Ratings Information									
	Notes	ISIN / Common Code	Original Rat Fitch	ings DBRS	Ratings Change Fitch	/ Change Date <sup>1</sup> DBRS				
•	Class A1 Notes	XS2497072285 / 249707228	AAA	AAA						
•	Class A2 Notes	XS2497073176 / 249707317	AAA	AAA						
•	Class Z Notes	XS2497073333 / 249707333	NR	NR						
•	Class X Notes	XS2497073507 / 249707350	NR	NR						

Page 12 of 42 10/10/2023 17:27

<sup>&</sup>lt;sup>1</sup> Changed ratings provided on this report are based on information provided by the applicable rating agency via electronic transmission. It shall be understood that this transmission will generally have been provided to U.S. Bank Trustees Limited within 30 days of the payment date listed on this statement. Because ratings may have changed during the 30 day window, or may not be being provided by the rating agency in an electronic format and therefore not being updated on this report, U.S. Bank Trustees Limited recommends that investors obtain current rating information directly from the rating agency.





Monthly Investor Report

October 2023

	Cash Rec	onciliation	
Available Collections		Distributions	
Available Revenue Receipts		Amounts Distributed by the Issuer	
(a) Revenue Receipts (excluding ERC Income)	3,239,561.13	(see Other Required Information page for further detail)	
ERC Income	0.00	Amounts Distributed by the Issuer	1,987,038.56
(b) Interest accrued on the Issuer Accounts	213,828.23		
(c) Swap Amounts	3,918,339.12		
(d) On the Final Redemption Date only, the General Reserve Fund	0.00	Distributions to Noteholders	
(e) General Reserve Fund Excess Amount	381,073.77	Interest Distribution	4,259,368.55
(f) Reconciliation Amounts	0.00	Principal Distribution	33,003,274.70
(g) Deposit Account	0.00	Distributions to Noteholders	37,262,643.25
(h) Optional Purchase Price	0.00		
(i) Other net income of the Issuer	0.00	Other Distributions	
(j) Item (e) of the Pre-Enforcement Redemption PoP	0.00	Issuer Profit Amount	100.00
less:		Credit to the PDL	0.00
(k) Payment of certain monies which belong to third parties	0.00	Credit to General Reserve Fund Ledger	0.00
(I) Tax payments	0.00	Surplus to credit to the Deposit Account	0.00
(m) Third Party Amounts	0.00	Residual Certificates	0.00
(n) Early Repayment Charges	47,385.17	Principal Addition Amounts	0.00
Available Revenue Receipts	7,705,417.08	Surplus applied as Available Revenue Funds	0.00
	,,	Other Distributions	100.00
Available Redemption Receipts			
(a) Redemption Receipts	31,544,364.73		
(b) Principal Deficiency Ledger	0.00		
(c) Enhanced Amortisation Amounts	0.00		
(d) Reconciliation Amounts	0.00		
(e) The amount paid into the Deposit Account on the Closing Date	0.00		
Available Redemption Receipts	31,544,364.73		
General Reserve Fund Liquidity Release Amount	0.00		
Total Available Collections	39,249,781.81	Total Distributions	39,249,781.81

U S Bank Global Corporate Trust http://pivot.usbank.com/

Page 13 of 42





Monthly Investor Report

					00.0
		Othor Poqui	red Information		
		Other Requi	red illiorillation		
Δ	mounts Distributed by the Issuer				
Note Trustee	mounts distributed by the issue	0.00			
Security Trustee		0.00			
Agent Bank		0.00			
Registrar		0.00			
Paying Agent		0.00			
Cash Manager		0.00			
Servicer		169,501.17			
Back-Up Servicer Facilitator		0.00			
Corporate Services Provider	г	0.00			
Issuer Account Bank		0.00			
Securitisation Repository		0.00			
Third Parties		0.00			
Transfer Costs		0.00			
Swap Counterparty		1,817,537.39			
	Amounts Distributed by the Issuer	1,987,038.56			
Revenue Receipts					
Total interest receipts		3,190,206.62			
Total fees		1,969.34			
Total expenses		0.00			
Total ERC		47,385.17			
Total Revenue Recoveries		0.00			
		3,239,561.13			





Monthly Investor Report

Principal Analysis	
Current Period	Since Issue
	1,295,980,865.99
1,030,834,481.21	
1,030,834,481.21	1,295,980,865.99
31 425 228 67	294,686,128.61
, , ,	2,004,620.90
•	
	0.00
	0.00
999,290,116.48	999,290,116.48
	Current Period 1,030,834,481.21





Monthly Investor Report

October 2023

### Principal Deficiency Ledger

Page 16 of 42

#### **Current Period Principal Deficiency**

	Beginning PDL Balance	Deficiency Allocation	PDL Repayment	Ending PDL Balance
Class Z Notes PDL	0.00	0.00	0.00	0.00
Class A2 Notes PDL	0.00	0.00	0.00	0.00
Class A1 Notes PDL	0.00	0.00	0.00	0.00
Total	0.00	0.00	0.00	0.00





Monthly Investor Report

	Reserve Fund Ledger			
		Credits	Debits	
Issuer Profit Ledger				
Original Issuer Profit Ledger Amount	0.00			
ssuer Profit Ledger Amount as at Close / Previous IPD	1,300.00			
ssuer Profit Ledger Required Amount per Current IPD	100.00			
Top ups on IPD		100.00		
Drawings			0.00	
Closing Balance	1,400.00			
General Reserve Fund				
Original General Reserve Fund Amount	12,961,140.00			
General Reserve Fund Amount as at Close / Previous IPD	10,690,749.92			
General Reserve Fund Required Amount per Current IPD	10,309,676.15			
Top ups on IPD		0.00		
Drawings			381,073.77	
Closing Balance	10,309,676.15			
Deposit Account				
Original Deposit Account Amount	0.00			
Deposit Account Amount as at Close / Previous IPD	0.00			
Top ups on IPD		0.00		
Drawings			0.00	
Closing Balance	0.00			





Monthly Investor Report

October 2023

### **Reserve Funds and Principal Allocation**

#### **General Reserve Fund**

(a) on any Interest Payment Date up to (but excluding) the Final Redemption Date:

(i) if a General Reserve Fund Amortising Trigger Event has not occurred prior to the Calculation Date immediately preceding such Interest Payment Date, an amount equal to 1.0 per cent. of the then aggregate current Principal Amount Outstanding of the Class A Notes to the Class Z Notes on that Interest Payment Date before the application of the Pre-Enforcement Redemption Priority of Payments; and

10,309,676.15

(ii) if a General Reserve Fund Amortising Trigger Event has occurred prior to the Calculation Date immediately preceding the Interest Payment Date, an amount equal to 1.0 per cent. of the then aggregate current Principal Amount Outstanding of the Class A Notes to the Class Z Notes on the Interest Payment immediately preceding the occurrence of a General Reserve Fund Amortising Trigger Event occurring; and

0.00

(b) on each Interest Payment Date on and following the Final Redemption Date, zero;

0.00

#### **Principal Addition Amount**

Available Revenue Receipts & Liquidity Release Amount 7,324,343.31 Amounts due on the Revenue Waterfall from item [(a)] to [(f)] and [(g)] 6,227,673.93 Senior Expenses Deficit 0.00

**Principal Addition Amount** 

0.00

Page 18 of 42 10/10/2023 17:27





Monthly Investor Report

October 2023

### **Swap Transaction Details**

Fixed Rate	Issuer to	Swap	Counter	party
------------	-----------	------	---------	-------

Period Start Date (included)18-Sep-23Period End date (excluded)16-Oct-23Day Count Fraction0.077

Fixed Rate 2.41000%

Swap Notional Amount 983,107,807.00

Total Swap Payment by Issuer to Swap Counterparty 1,817,537.39

#### Floating Rate Swap Counterparty to Issuer

Period Start Date (included)18-Sep-23Period End date (excluded)16-Oct-23Day Count Fraction0.077

Floating Rate 5.19560%

Swap Notional Amount 983,107,807.00

Total Swap Payment by Swap Counterparty to Issuer 3,918,339.12

Net Payment Due (Issuer/Swap Counterparty) -2,100,801.73





Monthly Investor Report

October 2023

#### **Triggers Event of Default** Breach (Y/N) (a) subject to Condition 17 (Subordination by Deferral), if default is made in the payment of any principal or interest due in respect of the Notes and the default continues for: No (i) a period of five Business Days in the case of principal, or (ii) three Business Days in the case of interest; or (b) if the Issuer fails to perform or observe any of its other obligations under these Conditions or any Transaction Document to which it is a party and the failure continues for No a period of 15 days (or such longer period as the Note Trustee may permit) (except that in any case where the Note Trustee considers the failure to be incapable of remedy, then no continuation or notice as is aforementioned will be required) following the service by the Note Trustee on the Issuer of notice requiring the same to be remedied; or (c) if any representation or warranty made by the Issuer under any Transaction Document is incorrect when made and the matters giving rise to such misrepresentation are Nο not remedied within a period of 15 days (or such longer period as the Note Trustee may permit) (except that in any case where the Note Trustee considers the matters giving rise to such misrepresentation to be incapable of remedy, then no continuation or notice as is hereinafter mentioned will be required) following the service by the Note Trustee on the Issuer of notice requiring the same to be remedied; or (d) if any order is made by any competent court or any resolution is passed for the winding up or dissolution of the Issuer, save for the purposes of reorganisation on terms No approved in writing by the Note Trustee or by Extraordinary Resolution of the Noteholders; or (e) if (i) the Issuer ceases or threatens to cease to carry on the whole or a substantial part of its business, save for the purposes of reorganisation on terms approved in No writing by the Note Trustee or by Extraordinary Resolution of the Noteholders, or (ii) the Issuer stops or threatens to stop payment of, or is unable to, or admits inability to, pay its debts (or any class of its debts) as they fall due or the value of its assets falls to less than the amount of its liabilities (taking into account its contingent and prospective liabilities) or (iii) the Issuer is deemed unable to pay its debts pursuant to or for the purposes of any applicable law or is adjudicated or found bankrupt or insolvent; or if proceedings are initiated against the Issuer under any applicable liquidation, insolvency, composition, reorganisation or other similar laws or an application is made (or No documents filed with a court) for the appointment of an administrative or other receiver, manager, administrator or other similar official, or an administrative or other receiver, manager, administrator or other similar official is appointed, in relation to the Issuer or, as the case may be, in relation to the whole or any part of the undertaking or assets of the Issuer, and in any such case (other than the appointment of an administrator or an administrative receiver appointed following presentation of a petition for an administration order), unless initiated by the Issuer, is not discharged within 30 days; or

Page 20 of 42 10/10/2023 17:27





Monthly Investor Report

October 2023

#### **Triggers**

(g) if the Issuer (or its directors or shareholders) initiates or consents to judicial proceedings relating to itself under any applicable liquidation, insolvency, composition, reorganisation or other similar laws or makes a conveyance or assignment for the benefit of, or enters into any composition or other arrangement with, its creditors generally (or any class of its creditors) or takes steps with a view to obtaining a moratorium in respect of any of its indebtedness or any meeting is convened to consider a proposal for an arrangement or composition with its creditors generally (or any class of its creditors).

No

#### **Mandatory Redemption of the Notes**

8.3 (a) Optional Purchase Price received No 8.3 (b) Ten Per cent clean up call No

**Current Trigger** 999,290,116.48 129,611,400.00

8.4 Taxation or Other Reasons

U S Bank Global Corporate Trust http://pivot.usbank.com/

Page 21 of 42





Monthly Investor Report

			Portfolio Perfo	rmance				
As at: 30/09/2023		This P	eriod			Last Pe	eriod	
	No.	Balance	Arrears	%	No.	Balance	Arrears	%
Total				-				
No. of Loans Paying => Monthly CMS	4,395	980,808,246.97	57,065.99	98.15%	4,558	1,014,023,294.78	30,991.10	98.37%
No. of Loans Paying => 75% Monthly CMS	4	457,783.23	2,925.40	0.05%	4	1,965,582.06	6,196.57	0.19%
No. of Loans Paying < 75% Monthly CMS	2	668,213.72	22,077.67	0.07%	13	2,937,587.27	44,250.71	0.28%
No. of Loans That Made No Payment	59	17,355,872.56	128,893.31	1.74%	50	11,908,017.10	94,303.09	1.16%
Total	4,460	999,290,116.48	210,962.37	100.00%	4,625	1,030,834,481.21	175,741.47	100.00%
% Original Principal Balance				75.68%				78.24%
% Outstanding Principal Balance				98.15%				98.37%
1 to 2 Months								
No. of Loans Paying => Monthly CMS	21	7,526,438.96	26,033.98	0.75%	21	5,778,016.26	21,050.71	0.56%
No. of Loans Paying => 75% Monthly CMS	0	0.00	0.00	0.00%	1	212,546.69	1,964.51	0.02%
No. of Loans Paying < 75% Monthly CMS	0	0.00	0.00	0.00%	1	84,553.76	566.41	0.01%
No. of Loans That Made No Payment	35	9,096,863.77	38,133.57	0.91%	23	5,555,523.83	24,588.26	0.54%
Total	56	16,623,302.73	64,167.55	1.66%	46	11,630,640.54	48,169.89	1.13%
% Original Principal Balance				1.28%				0.90%
% Outstanding Principal Balance				1.66%				1.13%
2 to 3 Months								
No. of Loans Paying => Monthly CMS	8	2,526,849.32	19,269.41	0.25%	1	437,713.17	2,363.68	0.04%
No. of Loans Paying => 75% Monthly CMS	0	0.00	0.00	0.00%	1	737,870.18	4,231.80	0.07%
No. of Loans Paying < 75% Monthly CMS	0	0.00	0.00	0.00%	0	0.00	0.00	0.00%
No. of Loans That Made No Payment	6	2,322,155.79	19,663.96	0.23%	6	1,636,688.45	13,102.65	0.16%
Total	14	4,849,005.11	38,933.37	0.49%	8	2,812,271.80	19,698.13	0.27%
% Original Principal Balance				0.37%				0.22%
% Outstanding Principal Balance				0.49%				0.27%





Monthly Investor Report

October 2023

			Portfolio Perfo	rmance				
As at: 30/09/2023		This P	eriod			Last P	Period	
	No.	Balance	Arrears	%	No.	Balance	Arrears	%
3 to 4 Months								
No. of Loans Paying => Monthly CMS	0	0.00	0.00	0.00%	0	0.00	0.00	0.00%
No. of Loans Paying => 75% Monthly CMS	1	92,018.88	2,891.28	0.01%	0	0.00	0.00	0.00%
No. of Loans Paying < 75% Monthly CMS	0	0.00	0.00	0.00%	2	465,178.07	5,764.60	0.05%
No. of Loans That Made No Payment	2	487,526.59	4,388.82	0.05%	7	2,177,394.18	24,415.89	0.21%
Total	3	579,545.47	7,280.10	0.06%	9	2,642,572.25	30,180.49	0.26%
% Original Principal Balance				0.04%				0.20%
% Outstanding Principal Balance				0.06%				0.26%
4+ Months								
No. of Loans Paying => Monthly CMS	1	126,542.21	2,212.00	0.01%	0	0.00	0.00	0.00%
No. of Loans Paying => 75% Monthly CMS	0	0.00	0.00	0.00%	0	0.00	0.00	0.00%
No. of Loans Paying < 75% Monthly CMS	1	375,214.30	22,077.67	0.04%	1	1,348,948.29	32,542.00	0.13%
No. of Loans That Made No Payment	7	3,566,039.22	65,057.17	0.36%	5	957,125.42	28,536.59	0.09%
Total	9	4,067,795.73	89,346.84	0.41%	6	2,306,073.71	61,078.59	0.22%
% Original Principal Balance				0.31%				0.18%
% Outstanding Principal Balance				0.41%				0.22%

NB: The Administrator does not report Days in Arrears but Month in Arrears as referred to by the deal documentation





Monthly Investor Report

October 2023

### **Collateral Report**

As at: 30/09/2023

	At Close	This Period	Last Period
Original Principal Balance as at close	1,295,980,865.99		
Total Original Number of Loans	5,914		
Outstanding Principal Balance as at prior month end		999,290,116.48	1,030,834,481.21
Total Current Number of Loans		4,653	4,625
Total number of performing loans		4,378	4,556
Total value of performing loans		973,170,467.44	1,011,442,922.91
Total number of 3+ months		12	15
Total value of 3+ months		4,647,341.20	4,948,645.96
Percentage 3+ months on Original Balance		0.36%	0.38%
Percentage 3+ months on Outstanding Balance		0.47%	0.48%
Total Value of Arrears Cases		26,119,649.04	19,391,558.30
Total Number of Arrears Cases		82	69
% Original Principal Balance		2.02%	1.50%
% Outstanding Principal Balance		2.61%	1.88%





Monthly Investor Report

20/0000	Collateral Report		
09/2023	This Period	Last Period	
REPOSSESSIONS			
Number of Repossessions this Period	0	0	
Repossessions Cured	0	0	
Total Number of Properties Unsold	0	0	
Principal Balance Unsold	0.00	0.00	
Principal Balance Cured	0.00	0.00	
% Original Principal Balance	0.00%	0.00%	
%Outstanding Principal Balance	0.00%	0.00%	
	This Period		Last Period
SALES OF REPOSSESSIONS	<u></u>		
	Current Balance		Current Balance
Total Number of Repossessions Sold since close	0		0
Total Value of Property Sold	0.00		0.00
Value of Properties Repossessed this period	0.00		0.00
Cumulative Value of Properties Repossessed since close	0.00		0.00
Number of Properties sold this period	0		0
Value of Properties sold this period	0.00		0.00
Cumulative Loss on Sale	0.00		0.00
Cumulative Loss on Sale % of Original Principal Balance	0.00%		0.00%
Cumulative Redemption Shortfalls incurred	0.00		0.00
Period Losses	0.00		0.00





Monthly Investor Report

Prepayment Rate (CPR)			
Frepayment Rate (CFK)			
	This Period	Last Period	
Average Constant Prepayment Rate (CPR) Since Issue with Calculation		· <u> </u>	
Average CPR speed is the amount expressed as an annualised percentage of principal prepaid in excess of scheduled repayments. The average CPR speed is calculated by first dividing the Current Residential Mortgage Loan Principal Balance (i.e. the actual balance) by the Scheduled Residential Mortgage Loan Principal Balance assuming no prepayments have been made (i.e. only scheduled repayments have been made). The quotient is then raised to a power whereby the exponent is the quantity twelve divided by the number of months since issue. Subtract this result from one then multiply it by one hundred (100) to determine the Average CPR speed.	19.87%	18.94%	
The calculation is expressed as follows: $ CPR_{Avg} = 100 \times \left[ 1 - \left( \frac{Current\ Residential\ Mortgage\ Loan\ Principal\ Balance}{Scheduled\ Residential\ Mortgage\ Loan\ Principal\ Balance}} \right)^{\frac{12}{months\ since}} \right) \right] $			
3 Month Periodical Constant Prepayment Rate (CPR) with Calculation (Annualised)			
Annualised Periodical CPR speed is the amount expressed as a periodical percentage of principal prepaid in excess of scheduled repayments. The Periodical CPR speed is calculated by first dividing the Current Residential Mortgage Loan Principal Balance (i.e. the actual balance) by the Scheduled Residential Mortgage Loan Principal Balance in the period assuming no prepayments have been made (i.e. only scheduled repayments have been made). This quotient is then raised to a power whereby the exponent is the quantity twelve divided by the number of months in the period. Subtract this result from the one then multiply it by one hundred (100) to determined the Periodical CPR speed.	34.22%	33.26%	
The calculation is expressed as follows: Periodical CPR = $100 \times \left[1 - \left(\frac{Current\ Residential\ Mortgage\ Loan\ Principal\ Balance}{Scheduled\ Residential\ Mortgage\ Loan\ Principal\ Balance}\right)^{\frac{12}{months\ in\ per}}\right]$	$\overline{iod}$		
12 Month Periodical Constant Prepayment Rate (CPR) with Calculation (Annualised)			
Annualised Periodical CPR speed is the amount expressed as a periodical percentage of principal prepaid in excess of scheduled repayments. The Periodical CPR speed is calculated by first dividing the Current Residential Mortgage Loan Principal Balance (i.e. the actual balance) by the Scheduled Residential Mortgage Loan Principal Balance in the period assuming no prepayments have been made (i.e. only scheduled repayments have been made). This quotient is then raised to a power whereby the exponent is the quantity twelve divided by the number of months in the period. Subtract this result from the one then multiply it by one hundred (100) to determined the Periodical CPR speed.	21.14%	19.45%	
The calculation is expressed as follows: Periodical CPR = $100 \times \left[1 - \left(\frac{Current\ Residential\ Mortgage\ Loan\ Principal\ Balance}{Scheduled\ Residential\ Mortgage\ Loan\ Principal\ Balance}\right)^{\frac{12}{months\ in\ periodical}}\right]$	$\overline{a}$		





Monthly Investor Report

October 2023

ailable Revenue Receipts	This IPD 7,705,417.08	Last IPD 8,689,762.44
(a) first, in or towards satisfaction pro rata and pari passu according to the respective amounts thereof of:		
(i) any fees, costs, charges, Liabilities, expenses and all other amounts then due to the Note Trustee and any Appointee under the provisions of the Trust Deed and the other Transaction Documents together with (if payable) VAT thereon as provided therein; and	0.00	1,800.00
(ii) any fees, costs, charges, Liabilities, expenses and all other amounts then due to the Security Trustee and any Appointee under the provisions of the Deed of Charge and the other Transaction Documents together with (if payable) VAT thereon as provided therein;	0.00	1,800.00
b) second, in or towards satisfaction pro rata and pari passu according to the respective amounts thereof (in each case without double counting) of:		
(i) any remuneration then due and payable to the Agent Bank, the Registrar and the Paying Agent and any fees, costs, charges, Liabilities and expenses then due to them under the provisions of the Agency Agreement, together with (if payable) VAT thereon as provided therein;		
Agent Bank	0.00	0.00
Registrar	0.00	0.00
Paying Agent	0.00	1,000.00
(ii) any amounts then due and payable to the Cash Manager and any fees, costs, charges, Liabilities and expenses then due under the provisions of the Cash Management Agreement, together with VAT (if payable) thereon as provided therein;	0.00	12,500.00
(iii) any amounts then due and payable to the Servicer and any fees (including the Servicer Fee), costs, charges, Liabilities and expenses then due under the provisions of the Servicing Agreement, together with VAT (if payable) thereon as provided therein;	169,501.17	181,591.77
(iv) any amounts then due and payable to the Back-Up Servicer Facilitator and any fees, costs, charges, Liabilities and expenses then due under the provisions of the Servicing Agreement, together with (if payable) VAT thereon as provided therein;	0.00	0.00
(v) any amounts then due and payable to the Corporate Services Provider and any fees, costs, charges, Liabilities and expenses then due under the provisions of the Corporate Services Agreement, together with (if payable) VAT thereon as provided therein;	0.00	37,946.92
(vi) any amounts then due and payable to the Issuer Account Bank and any fees, costs, charges, Liabilities and expenses then due under the provisions of the Bank Account Agreement, together with (if applicable) VAT thereon as provided therein; and	0.00	2,000.00
(vii) if applicable, the fees, costs, liabilities and expenses of the securitisation repository or any other third-party website provider;	0.00	0.00





Monthly Investor Report

October 2023

(i) any amounts due and payable by the Issuer to third parties and incurred without breach by the Issuer of the Transaction Documents to which t is a party (and for which payment has not been provided for elsewhere) and any amounts required to pay or discharge any liability of the ssuer for corporation tax of the Issuer (but only to the extent not capable of being satisfied out of amounts retained by the Issuer under item (e) below); and  (ii) any Transfer Costs which the Servicer has failed to pay pursuant to Clause 18.3 of the Servicing Agreement; rith, to provide for amounts due on the relevant Swap Payment Date, to pay, in or towards satisfaction of any amounts due to the Swap Provider espect of the Swap Agreement (including any termination payment due and payable by the Issuer to the extent it is not satisfied by the payment the Issuer to the Swap Provider of any Replacement Swap Premium or from the Swap Collateral Account Priority of Payments but excluding, if blicable, any related Hedge Subordinated Amounts);  In, to pay the Issuer an amount equal to £100 to be retained by the Issuer as profit in respect of the business of the Issuer (the "Issuer Profit ount");  In, to provide for amounts due on the relevant Interest Payment Date, to pay, pro rata and pari passu, interest due and payable on the Class A1 tees and the Class A2 Notes;  Class A1 Notes Interest	0.00 0.00 1,817,537.39 100.00	7,800.00 0.00 2,203,631.06 100.00
orth, to provide for amounts due on the relevant Swap Payment Date, to pay, in or towards satisfaction of any amounts due to the Swap Provider espect of the Swap Agreement (including any termination payment due and payable by the Issuer to the extent it is not satisfied by the payment the Issuer to the Swap Provider of any Replacement Swap Premium or from the Swap Collateral Account Priority of Payments but excluding, if blicable, any related Hedge Subordinated Amounts);  In, to pay the Issuer an amount equal to £100 to be retained by the Issuer as profit in respect of the business of the Issuer (the "Issuer Profit ount");  In, to provide for amounts due on the relevant Interest Payment Date, to pay, pro rata and pari passu, interest due and payable on the Class A1 tes and the Class A2 Notes;	1,817,537.39	2,203,631.06
espect of the Swap Agreement (including any termination payment due and payable by the Issuer to the extent it is not satisfied by the payment the Issuer to the Swap Provider of any Replacement Swap Premium or from the Swap Collateral Account Priority of Payments but excluding, if blicable, any related Hedge Subordinated Amounts);  In, to pay the Issuer an amount equal to £100 to be retained by the Issuer as profit in respect of the business of the Issuer (the "Issuer Profit ount");  In, to provide for amounts due on the relevant Interest Payment Date, to pay, pro rata and pari passu, interest due and payable on the Class A1 tees and the Class A2 Notes;		, i
ount"); th, to provide for amounts due on the relevant Interest Payment Date, to pay, pro rata and pari passu, interest due and payable on the Class A1 les and the Class A2 Notes;	100.00	100.00
tes and the Class A2 Notes;		
Class A1 Notes Interest		
	1,617,386.11	2,130,130.72
Class A2 Notes Interest	2,623,149.26	3,091,756.27
enth, to credit the General Reserve Fund Ledger up to the General Reserve Fund Required Amount;	0.00	0.00
hth, (so long as the Class A1 Notes or the Class A2 Notes remain outstanding following such Interest Payment Date), to credit the Class A ncipal Deficiency Sub-Ledger in an amount sufficient to eliminate any debit thereon (such amounts to be applied in repayment of principal as ailable Redemption Receipts);		
Class A1 Notes PDL	0.00	0.00
Class A2 Notes PDL	0.00	0.00
th, (so long as the Class Z Notes remain outstanding following such Interest Payment Date), to credit the Class Z Principal Deficiency Sub- dger in an amount sufficient to eliminate any debit thereon (such amounts to be applied in repayment of principal as Available Redemption ceipts);	0.00	0.00
th, to provide for amounts due on the relevant Interest Payment Date, to pay, pro rata and pari passu, interest due and payable on the Class CZ res;	0.00	0.00
venth, to provide for amounts due on the relevant Interest Payment Date, to pay in accordance with the terms of the Swap Agreement to the ap Provider in respect of any Hedge Subordinated Amounts (to the extent not satisfied by payment to the Swap Provider by the Issuer of any licable Replacement Swap Premium or from the Swap Collateral Account Priority of Payments);	0.00	0.00
lifth, on any Interest Payment Date occurring on or after the Optional Redemption Date or the Final Redemption Date an amount equal to the ser of:	0.00	0.00
the house of the h	enth, to credit the General Reserve Fund Ledger up to the General Reserve Fund Required Amount; th, (so long as the Class A1 Notes or the Class A2 Notes remain outstanding following such Interest Payment Date), to credit the Class A cipal Deficiency Sub-Ledger in an amount sufficient to eliminate any debit thereon (such amounts to be applied in repayment of principal as lable Redemption Receipts); lass A1 Notes PDL lass A2 Notes PDL n, (so long as the Class Z Notes remain outstanding following such Interest Payment Date), to credit the Class Z Principal Deficiency Sub- ger in an amount sufficient to eliminate any debit thereon (such amounts to be applied in repayment of principal as Available Redemption eipts); n, to provide for amounts due on the relevant Interest Payment Date, to pay, pro rata and pari passu, interest due and payable on the Class CZ ess; enth, to provide for amounts due on the relevant Interest Payment Date, to pay in accordance with the terms of the Swap Agreement to the p Provider in respect of any Hedge Subordinated Amounts (to the extent not satisfied by payment to the Swap Provider by the Issuer of any icable Replacement Swap Premium or from the Swap Collateral Account Priority of Payments);  th, on any Interest Payment Date occurring on or after the Optional Redemption Date or the Final Redemption Date an amount equal to the	onth, to credit the General Reserve Fund Ledger up to the General Reserve Fund Required Amount; th, (so long as the Class A1 Notes or the Class A2 Notes remain outstanding following such Interest Payment Date), to credit the Class A cipal Deficiency Sub-Ledger in an amount sufficient to eliminate any debit thereon (such amounts to be applied in repayment of principal as lable Redemption Receipts);  lass A1 Notes PDL lass A2 Notes PDL lass A2 Notes PDL lass A3 Notes PDL lass A5 Notes PDL lass A5 Notes PDL lass A6 Notes PDL lass A

U S Bank Global Corporate Trust http://pivot.usbank.com/

Page 28 of 42 10/10/2023 17:27





Monthly Investor Report

October 2023

	Pre-Enforcement Revenue Priority of Payments		
	(ii) the amount required by the Issuer to pay in full all amounts payable under items (a) to (d) (inclusive) of the Pre-Enforcement Redemption Priority of Payments, less any Available Redemption Receipts (other than item (c) of the definition thereof) otherwise available to the Issuer, to be applied as Available Redemption Receipts;		
(m)	thirteenth, to provide for amounts due on the relevant Interest Payment Date, to pay, pro rata and pari passu, interest due and payable on the Class X Notes;	18,833.18	31,290.19
(n)	fourteenth, to provide for amounts due on the relevant Interest Payment Date, to pay, pro rata and pari-passu, principal due and payable on the Class X Notes until the Principal Amount Outstanding on the Class X Notes has been reduced to zero;	1,458,909.97	986,415.51
(o)	fifteenth, on any Interest Payment Date falling within a Determination Period, all remaining amounts to be credited to the Deposit Account to be applied on the next Interest Payment Date as Available Revenue Receipts; and	0.00	0.00
(p)	sixteenth, on any Interest Payment Date prior to (but excluding) the Optional Redemption Date any excess amounts pro rata and pari passu as RC1 Payments to the holders of the RC1 Residual Certificates and thereafter, any excess amounts pro rata and pari passu as RC2 Payments to the holders of the RC2 Residual Certificates.		
	RC1 Payments	0.00	0.00
	RC2 Payments	0.00	0.00
	Total paid	7,705,417.08	8,689,762.44

Excess Spread (%) 0.00
ERC Certificates 47,385.17

Page 29 of 42 10/10/2023 17:27





Monthly Investor Report

	Pre-Enforcement Redemption Priority of Payments		
ailable	e Redemption Receipts	This IPD 31,544,364.73	Last IPD 38,107,377.10
(a) fi	rst, any Principal Addition Amounts to be applied to meet any Senior Expenses Deficit;	0.00	0.00
	econd, in or towards repayment, pro rata and pari passu, of principal amounts outstanding on the Class A1 Notes until the Principal Amount Outstanding on the Class A1 Notes has been reduced to zero;	31,544,364.73	38,107,377.10
	nird, in or towards repayment, pro rata and pari passu, of principal amounts outstanding on the Class A2 Notes until the Principal Amount Outstanding on the Class A2 Notes has been reduced to zero;	0.00	0.00
	ourth, in or towards repayment, pro rata and pari passu, of principal amounts outstanding on the Class Z Notes until the Principal Amount Outstanding on the Class Z Notes has been reduced to zero;	0.00	0.00
e) fi	fth, any excess amounts as Available Revenue Receipts.	0.00	0.00
	Total paid	31.544.364.73	38.107.377.10





Monthly Investor Report

October 2023

οu	ints and securities standing to the credit of each Swap Collateral Account	This IPD 0.00	Last IPD 0.00
(a)	to pay an amount equal to any Swap Tax Credits received by the Issuer to the relevant Swap Provider;	0.00	0.00
(b)	prior to the designation of an Early Termination Date (as defined in the Swap Agreement, the Early Termination Date) in respect of the Swap Agreement, solely in or towards payment or discharge of any Return Amounts (as defined in the Swap Credit Support Annex), Interest Amounts and Distributions (as defined in the Swap Credit Support Annex), on any day, directly to the Swap Provider;	0.00	0.00
(c)	following the designation of an Early Termination Date in respect of the Swap Agreement where (A) such Early Termination Date has been designated following a Swap Provider Default or Swap Provider Downgrade Event and (B) the Issuer enters into a Replacement Swap Agreement in respect of the Swap Agreement on or around the Early Termination Date of the Swap Agreement, on the later of the day on which such Replacement Swap Agreement is entered into, the day on which a termination payment (if any) payable to the Issuer has been received and the day on which a Replacement Swap Premium (if any) payable to the Issuer has been received, in the following order of priority:		
	(i) first, in or towards payment of a Replacement Swap Premium (if any) payable by the Issuer to a replacement swap provider in order to enter into a Replacement Swap Agreement with the Issuer with respect to the Swap Agreement being terminated;	0.00	0.00
	(ii) second, in or towards payment of any termination payment due to the outgoing Swap Provider; and	0.00	0.00
	(iii) third, the surplus (if any) on such day to be transferred to the Deposit Account to be applied as Available Revenue Receipts;	0.00	0.00
(d)	following the designation of an Early Termination Date in respect of the Swap Agreement where: (A) such Early Termination Date has been designated otherwise than as a result of one of the events specified at item (c)(A) above, and (B) the Issuer enters into a Replacement Swap Agreement in respect of the Swap Agreement on or around the Early Termination Date of the Swap Agreement, on the later of the day on which such Replacement Swap Agreement is entered into, the day on which a termination payment (if any) payable to the Issuer has been received and the day on which a Replacement Swap Premium (if any) payable to the Issuer has been received, in the following order of priority:		
	(i) first, in or towards payment of any termination payment due to the outgoing Swap Provider;	0.00	0.00
	(ii) second, in or towards payment of a Replacement Swap Premium (if any) payable by the Issuer to a replacement swap provider in order to enter into a Replacement Swap Agreement with the Issuer with respect to the Swap Agreement being terminated; and	0.00	0.00
	(iii) third, any surplus on such day to be transferred to the Deposit Account to be applied as Available Revenue Receipts;	0.00	0.00
(e)	following the designation of an Early Termination Date in respect of the Swap Agreement for any reason where the Issuer does not enter into a Replacement Swap Agreement in respect of the Swap Agreement on or around the Early Termination Date of the Swap Agreement and, on the date on which the relevant payment is due, in or towards payment of any termination payment due to the outgoing Swap Provider; and	0.00	0.00
(f)	following payments of amounts due pursuant to item (e) above, if amounts remain standing to the credit of a Swap Collateral Account, such amounts may be applied only in accordance with the following provisions:		

U S Bank Global Corporate Trust http://pivot.usbank.com/

Page 31 of 42 10/10/2023 17:27





Monthly Investor Report

Swap Collateral Account Priority of Payments			ı
(i) first, in or towards payment of a Replacement Swap Premium (if any) payable by the Issuer to a replacement swap provider in order to enter into a Replacement Swap Agreement with the Issuer with respect to the Swap Agreement; and	0.00	0.00	
(ii) second, any surplus remaining after payment of such Replacement Swap Premium to be transferred to the Deposit Account to be applied as Available Revenue Receipts, provided that for so long as the Issuer does not enter into a Replacement Swap Agreement with respect to the Swap Agreement, on each Swap Payment Date, the Issuer (or the Cash Manager on its behalf) will be permitted to withdraw an amount from the Swap Collateral Account (which shall be debited to the Swap Collateral Ledger), equal to the excess of the Swap Provider Swap Amount over the Issuer Swap Amount which would have been paid by the Swap Provider to the Issuer on such Swap Payment Date but for the designation of an Early Termination Date under the Swap Agreement, such surplus to be transferred to the Deposit Account to be applied as Available Revenue Receipts; and provided further that for so long as the Issuer does not enter into a Replacement Swap Agreement with respect to the Swap Agreement on or prior to the earlier of: (A) the Calculation Date immediately before the Interest Payment Date on which the Principal Amount Outstanding of all Collateralised Notes would be reduced to zero (taking into account any Swap Collateral Account Surplus to be applied as Available Revenue Receipts on such Interest Payment Date); or (B) the day on which an Enforcement Notice is given pursuant to Total paid	0.00	0.00	





Monthly Investor Report

October 2023

ailable Funds	This IPD 0.00	Last IPD 0.00
NICE OF STREET	0.00	0.00
a) first, in or towards satisfaction, pro rata and pari passu, according to the respective amounts thereof of:		
(i) any fees, costs, charges, Liabilities, expenses and all other amounts then due and payable to the Note Trustee, Receiver and any Appointe under the provisions of the Trust Deed and the other Transaction Documents, together with (if payable) VAT thereon as provided therein; and		0.00
(ii) any fees, costs, charges, Liabilities, expenses and all other amounts then due and payable to the Security Trustee, Receiver and any Appointee under the provisions of the Deed of Charge and the other Transaction Documents, together with (if payable) VAT thereon as provided therein;	0.00	0.00
b) second, in or towards satisfaction, pro rata and pari passu, according to the respective amounts thereof of:		
(i) any remuneration then due and payable to the Agent Bank, the Registrar and the Paying Agents and any costs, charges, Liabilities and expenses then due and payable to them under the provisions of the Agency Agreement, together with (if payable) VAT thereon as provided therein;		
Agent Bank	0.00	0.00
Registrar	0.00	0.00
Paying Agent	0.00	0.00
(ii) any amounts then due and payable to the Cash Manager and any fees, costs, charges, Liabilities and expenses then due under the provisions of the Cash Management Agreement, together with VAT (if payable) thereon as provided therein;	0.00	0.00
(iii) any amounts then due and payable to the Servicer and any fees (including the Servicer Fee), costs, charges, Liabilities and expenses the due under the provisions of the Servicing Agreement, together with VAT (if payable) as provided therein;	n 0.00	0.00
(iv) any amounts then due and payable to the Back-Up Servicer Facilitator and any fees, costs, charges, Liabilities and expenses then due under the provisions of the Servicing Agreement, together with (if payable) VAT thereon as provided therein;	0.00	0.00
<ul><li>(v) any amounts then due and payable to the Corporate Services Provider and any fees, costs, charges, Liabilities and expenses then due an payable to the Corporate Services Provider under the provisions of the Corporate Services Agreement together with (if payable) VAT thereon provided therein;</li></ul>		0.00
(vi) any amounts then due and payable to the Issuer Account Bank and any fees, costs, charges, Liabilities and expenses then due and payat to the Issuer Account Bank under the provisions of the Bank Account Agreement, together with (if payable) VAT thereon as provided therein; and	ole 0.00	0.00
(vii) if applicable, the fees, costs, liabilities and expenses of the securitisation repository or any other third-party website provider;	0.00	0.00

Page 33 of 42 10/10/2023 17:27





Monthly Investor Report

	Post-Enforcement Priority of Payments		
	r est Emercement i nonty of i dyments		
(c)	third, to pay in or towards satisfaction of any amounts due to the Swap Provider in respect of the Swap Agreement (including any termination payment due and payable by the Issuer to the extent it is not satisfied by any payments by the Issuer to the Swap Provider under the Swap Collateral Account Priority of Payments but excluding, if applicable, any related Hedge Subordinated Amounts);	0.00	0.00
(d)	fourth, to pay, pro rata and pari passu, according to the respective outstanding amounts thereof interest and principal due and payable on the Class A1 Notes and the Class A2 Notes until the Principal Amount Outstanding on the Class A1 Notes and the Class A2 Notes has been reduced to zero;		
	Class A1 Notes Interest	0.00	0.00
	Class A2 Notes Interest	0.00	0.00
	Class A1 Notes Principal	0.00	0.00
	Class A2 Notes Principal	0.00	0.00
(e)	fifth, to pay, pro rata and pari passu, according to the respective outstanding amounts thereof, interest and principal due and payable on the Class Z Notes until the Principal Amount Outstanding on the Class Z Notes has been reduced to zero;		
	Class Z Notes Interest	0.00	0.00
	Class Z Notes Principal	0.00	0.00
(f)	sixth, to pay in accordance with the terms of the Swap Agreement to the Swap Provider in respect of any Hedge Subordinated Amounts (to the extent not satisfied by payment to the Swap Provider by the Issuer of any applicable amount under the Swap Collateral Account Priority of Payments);	0.00	0.00
(g)	seventh, to pay, pro rata and pari passu, according to the respective outstanding amounts thereof, interest and principal due and payable on the Class X Notes until the Principal Amount Outstanding on the Class X Notes has been reduced to zero;		
	Class X Notes Interest	0.00	0.00
	Class X Notes Principal	0.00	0.00
(h)	eighth, to pay the Issuer Profit Amount; and	0.00	0.00
(i)	nineth, on any Interest Payment Date prior to (but excluding) the Optional Redemption Date to pay any excess amounts, pro rata and pari passu as RC1 Payments to the holders of the RC1 Residual Certificates and thereafter to pay any excess amounts, pro rata and pari passu, on such Interest Payment Date, as RC2 Payments to the holders of the RC2 Residual Certificates.		
	RC1 Payments	0.00	0.00
	RC2 Payments	0.00	0.00
	Total paid	0.00	0.00





Monthly Investor Report

October 2023

### Portfolio Analysis

Current Balance	Current Balance	Current Balance (%)	Number of Accounts	Number of Accounts (%)
0 <=x< 50,000	308,852.01	0.03%	18	0.40%
50,000 <=x< 100,000	71,644,091.77	7.17%	922	20.69%
100,000 <=x< 150,000	114,372,667.70	11.45%	928	20.83%
150,000 <=x< 200,000	115,784,985.66	11.59%	661	14.83%
200,000 <=x< 250,000	118,058,535.69	11.82%	528	11.85%
250,000 <=x< 300,000	101,812,433.94	10.19%	371	8.33%
300,000 <=x< 350,000	106,049,717.24	10.61%	328	7.36%
350,000 <=x< 400,000	81,354,474.01	8.14%	219	4.91%
400,000 <=x< 450,000	51,060,524.70	5.11%	120	2.69%
450,000 <=x< 500,000	47,344,354.84	4.74%	100	2.24%
500,000 <=x< 550,000	23,022,424.36	2.30%	44	0.99%
550,000 <=x< 600,000	27,716,531.52	2.77%	48	1.08%
600,000 <=x< 650,000	20,474,682.32	2.05%	33	0.74%
650,000 <=x	120,191,781.40	12.03%	136	3.05%
Total	999,196,057.16	100.00%	4,456	100.00%

Original Balance	Current Balance	Current Balance (%)	Number of Accounts	Number of Accounts (%)
0 <=x< 50,000	0.00	0.00%	0	0.00%
50,000 <=x< 100,000	70,285,765.32	7.03%	915	20.53%
100,000 <=x< 150,000	112,749,368.04	11.28%	922	20.69%
150,000 <=x< 200,000	118,501,273.99	11.86%	684	15.35%
200,000 <=x< 250,000	117,157,602.85	11.73%	526	11.80%
250,000 <=x< 300,000	99,204,222.58	9.93%	364	8.17%
300,000 <=x< 350,000	109,326,188.52	10.94%	340	7.63%
350,000 <=x< 400,000	80,498,819.23	8.06%	219	4.91%
400,000 <=x< 450,000	51,687,562.52	5.17%	122	2.74%
450,000 <=x< 500,000	46,731,967.99	4.68%	99	2.22%
500,000 <=x< 550,000	24,507,738.06	2.45%	47	1.05%
550,000 <=x< 600,000	27,902,071.90	2.79%	49	1.10%
600,000 <=x< 650,000	20,451,694.76	2.05%	33	0.74%
650,000 <=x	120,191,781.40	12.03%	136	3.05%
Total	999,196,057.16	100.00%	4,456	100.00%

Page 35 of 42 10/10/2023 17:27





Monthly Investor Report

October 2023

Original LTV	Current Balance	Current Balance (%)	Number of Accounts	Number of Accounts (%)
0% <=x< 70%	152,661,233.00	15.28%	627	14.07%
70% <=x< 75%	110,803,556.52	11.09%	376	8.44%
75% <=x< 80%	631,241,518.10	63.17%	3,015	67.66%
80% <=x< 85%	87,661,733.04	8.77%	366	8.21%
85% <=x< 90%	16,828,016.50	1.68%	72	1.62%
90% <=x< 95%	0.00	0.00%	0	0.00%
95% <=x	0.00	0.00%	0	0.00%
No Data	0.00	0.00%	0	0.00%
Total	999,196,057.16	100.00%	4,456	100.00%

Current LTV	Current Balance	Current Balance (%)	Number of Accounts	Number of Accounts (%)
0% <=x< 70%	369,179,445.29	36.95%	1,740	39.05%
70% <=x< 75%	373,765,759.97	37.41%	1,690	37.93%
75% <=x< 80%	221,498,329.79	22.17%	890	19.97%
80% <=x< 85%	28,845,527.27	2.89%	117	2.63%
85% <=x< 90%	5,906,994.84	0.59%	19	0.43%
90% <=x< 95%	0.00	0.00%	0	0.00%
95% <=x	0.00	0.00%	0	0.00%
No Data	0.00	0.00%	0	0.00%
Total	999,196,057.16	100.00%	4,456	100.00%

Origination Year	Current Balance	Current Balance (%)	Number of Accounts	Number of Accounts (%)
2017	20,220,204.02	2.02%	93	2.09%
2018	34,539,597.93	3.46%	167	3.75%
2019	78,333,905.96	7.84%	409	9.18%
2020	32,042,020.96	3.21%	145	3.25%
2021	550,849,068.52	55.13%	2,450	54.98%
2022	283,211,259.77	28.34%	1,192	26.75%
Total	999,196,057.16	100.00%	4,456	100.00%





Monthly Investor Report

October 2023

Original Term (years)	Current Balance	Current Balance (%)	Number of Accounts	Number of Accounts (%)
0 <=x< 15	73,555,093.40	7.36%	334	7.50%
15 <=x< 17	42,038,342.50	4.21%	194	4.35%
17 <=x< 19	26,671,262.39	2.67%	94	2.11%
19 <=x< 21	143,420,810.26	14.35%	618	13.87%
21 <=x< 23	19,928,545.41	1.99%	78	1.75%
23 <=x< 25	33,173,767.13	3.32%	121	2.72%
25 <=x< 27	512,623,458.86	51.30%	2,308	51.80%
27 <=x< 29	8,440,182.05	0.84%	36	0.81%
29 <=x	139,344,595.16	13.95%	673	15.10%
Total	999,196,057.16	100.00%	4,456	100.00%

Remaining Term (years)	Current Balance	Current Balance (%)	Number of Accounts	Number of Accounts (%)
0 <=x< 5	8,615,690.56	0.86%	43	0.96%
5 <=x< 8	21,696,471.45	2.17%	95	2.13%
8 <=x< 11	38,531,279.32	3.86%	171	3.84%
11 <=x< 14	45,995,475.15	4.60%	216	4.85%
14 <=x< 17	61,968,927.95	6.20%	252	5.66%
17 <=x< 20	143,891,966.21	14.40%	624	14.00%
20 <=x< 23	226,704,551.47	22.69%	1,016	22.80%
23 <=x< 26	314,581,561.51	31.48%	1,378	30.92%
26 <=x	137,210,133.54	13.73%	661	14.83%
Total	999,196,057.16	100.00%	4,456	100.00%

Repayment Type	Current Balance	Current Balance (%)	Number of Accounts	Number of Accounts (%)
Repayment	45,723,091.53	4.58%	320	7.18%
Interest Only	953,472,965.63	95.42%	4,136	92.82%
Part & Part	0.00	0.00%	0	0.00%
Total	999,196,057.16	100.00%	4,456	100.00%





Monthly Investor Report

October 2023

Current Interest	Current Balance	Current Balance (%)	Number of Accounts	Number of Accounts (%)
0.00% <=x< 2.50%	3,068,076.88	0.31%	16	0.36%
2.50% <=x< 3.00%	29,649,372.23	2.97%	204	4.58%
3.00% <=x< 3.25%	81,116,354.07	8.12%	335	7.52%
3.25% <=x< 3.50%	208,655,400.14	20.88%	852	19.12%
3.50% <=x< 3.75%	355,244,968.18	35.55%	1,544	34.65%
3.75% <=x< 4.00%	211,237,482.17	21.14%	929	20.85%
4.00% <=x< 4.25%	11,478,531.59	1.15%	41	0.92%
4.25% <=x< 4.50%	24,785,272.21	2.48%	93	2.09%
4.50% <=x< 4.75%	4,229,443.10	0.42%	17	0.38%
4.75% <=x< 5.00%	3,496,573.81	0.35%	13	0.29%
5.00% <=x	66,234,582.78	6.63%	412	9.25%
Total	999,196,057.16	100.00%	4,456	100.00%

Current Margin	Current Balance	Current Balance (%)	Number of Accounts	Number of Accounts (%)
0.00% <=x< 2.50%	28,446,682.14	2.85%	158	3.55%
2.50% <=x< 3.00%	29,649,372.23	2.97%	204	4.58%
3.00% <=x< 3.25%	81,116,354.07	8.12%	335	7.52%
3.25% <=x< 3.50%	208,655,400.14	20.88%	852	19.12%
3.50% <=x< 3.75%	355,244,968.18	35.55%	1,544	34.65%
3.75% <=x< 4.00%	211,237,482.17	21.14%	929	20.85%
4.00% <=x< 4.25%	11,478,531.59	1.15%	41	0.92%
4.25% <=x< 4.50%	24,785,272.21	2.48%	93	2.09%
4.50% <=x< 4.75%	4,229,443.10	0.42%	17	0.38%
4.75% <=x< 5.00%	3,496,573.81	0.35%	13	0.29%
5.00% <=x	40,855,977.52	4.09%	270	6.06%
Total	999,196,057.16	100.00%	4,456	100.00%





Monthly Investor Report

Portfo	ПΟ	Δna	Ivere

Interest Rate Type	Current Balance	Current Balance (%)	Number of Accounts	Number of Accounts (%)
SVR	25,378,605.26	2.54%	142	3.19%
Fixed	973,817,451.90	97.46%	4,314	96.81%
Total	999,196,057.16	100.00%	4,456	100.00%

Arrears Multiple	Current Balance	Current Balance (%)	Number of Accounts	Number of Accounts (%)
x <=0	969,247,741.19	97.00%	4,356	97.76%
0 <x< 1<="" td=""><td>3,602,882.46</td><td>0.36%</td><td>18</td><td>0.40%</td></x<>	3,602,882.46	0.36%	18	0.40%
1 <=x< 2	16,687,883.09	1.67%	56	1.26%
2 <=x<3	4,887,180.31	0.49%	14	0.31%
3 <=x	4,770,370.11	0.48%	12	0.27%
Total	999,196,057.16	100.00%	4,456	100.00%

Self-Certified Product	Current Balance	Current Balance (%)	Number of Accounts	Number of Accounts (%)
Yes	0.00	0.00%	0	0.00%
No	999,196,057.16	100.00%	4,456	100.00%
No Data	0.00	0.00%	0	0.00%
Total	999,196,057.16	100.00%	4,456	100.00%

Valuation Type	Current Balance	Current Balance (%)	Number of Accounts	Number of Accounts (%)
Full, Internal and External	999,196,057.16	100.00%	4,456	100.00%
Desktop	0.00	0.00%	0	0.00%
Total	999,196,057.16	100.00%	4,456	100.00%





Monthly Investor Report

October 2023

Region	Current Balance	Current Balance (%)	Number of Accounts	Number of Accounts (%)
East	86,144,166.10	8.62%	395	8.86%
East Midlands	54,432,190.42	5.45%	334	7.50%
London	380,595,888.70	38.09%	1,007	22.60%
North East	18,010,558.85	1.80%	163	3.66%
North West	94,183,987.66	9.43%	738	16.56%
Scotland	0.00	0.00%	0	0.00%
South East	151,337,214.02	15.15%	595	13.35%
South West	71,261,130.64	7.13%	300	6.73%
Wales	28,636,411.49	2.87%	196	4.40%
West Midlands	77,092,541.60	7.72%	444	9.96%
Yorkshire and the Humber	37,501,967.68	3.75%	284	6.37%
Total	999,196,057.16	100.00%	4,456	100.00%

Seasoning (years)	Current Balance	Current Balance (%)	Number of Accounts	Number of Accounts (%)
0 <=x< 1	0.00	0.00%	0	0.00%
1 <=x< 2	502,885,669.91	50.33%	2,160	48.47%
2 <=x< 3	333,415,226.19	33.37%	1,489	33.42%
4 <=x	162,895,161.06	16.30%	807	18.11%
Total	999,196,057.16	100.00%	4,456	100.00%

Employment Type	Current Balance	Current Balance (%)	Number of Accounts	Number of Accounts (%)
Self Employed	247,563,891.76	24.78%	976	21.90%
Employed	138,912,019.08	13.90%	609	13.67%
Other	612,720,146.32	61.32%	2,871	64.43%
Total	999,196,057.16	100.00%	4,456	100.00%





Monthly Investor Report

October 2023

First-time Buyer	Current Balance	Current Balance (%)	Number of Accounts	Number of Accounts (%)
Yes	0.00	0.00%	0	0.00%
No	0.00	0.00%	0	0.00%
No Data	999,196,057.16	100.00%	4,456	100.00%
Total	999,196,057.16	100.00%	4,456	100.00%

Date	30/09/2023	Weighted Average Seasoning (yrs)	2.32
Current Balance	999,196,057.16	Weighted Average Remaining Maturity (yrs)	21.26
Number of Accounts	4,456	Buy To Let	999,196,057.16
Average Loan Balance	224,236.10	Interest Only	953,472,965.63
Maximum Loan Balance	1,485,972.16	Weighted Average Original LTV	73.84%
Weighted Average Interest Rate	3.94%	Weighted Average Current LTV	69.97%
Weighted Average Mortgage Margin	3.66%		





#### DISCLAIMER

U.S. Bank Global Corporate Trust Limited is a limited company registered in England and Wales having the registration number 05521133 and a registered address of 125 Old Broad Street, Fifth Floor, London, EC2N 1AR. U.S. Bank Global Corporate Trust Limited, Dublin Branch is registered in Ireland with the Companies Registration Office under Reg. No. 909340 with its registered office at Block F1, Cherrywood Business Park, Cherrywood, Dublin 18, Ireland D18 W2X7. U.S. Bank Global Corporate Trust Limited is a Trust Corporation and not a banking institution and is not authorised to carry on banking business in the United Kingdom, Ireland or any other jurisdiction.

Page 42 of 42 10/10/2023 17:27