Report for Distribution dated Mar 18, 2024



Global Corporate Trust http://pivot.usbank.com/





nalyst	James Cloke james.cloke@usbank.com 44.207.330.2279	U.S. Bank Global Corporate Trust Address	5th Flo 125 Old Broad Stre London, EC2N 1A
stribution Date	18-Mar-24	U.S. Bank Global Corporate Trust Website	https://pivot.usbank.co
General Information		Content	
		Deal Summary	2
Interest Payment Date:	18-Mar-24	Deal Performance Summary - Last 4 IPD	3
		Collateral Performance Graphs	4
Prior Interest Payment Date:	16-Feb-24	Delinquencies Graphs	5
		Deal Counterparties	6
Next Interest Payment Date:	16-Apr-24	Note Distribution Detail	7
		Note Interest Reconciliation - Accrual	8
Distribution Count:	50	Note Interest Reconciliation - Deferred	9
		Note Principal Reconciliation	10
Closing Date:	24-Jan-20	Residual Certificates	11
		Ratings Information	12
Final Maturity Date:	16-Oct-56	Cash Reconciliation	13
		Other Required Information	14
Interest Determination Date:	11-Mar-24	Mortgage Principal Analysis	15
		Principal Deficiency Ledger	16
Next Interest Determination Date:	9-Apr-24	Reserve Fund Ledgers	17
		Reserve Funds and Principal Allocation	18
Index:	SONIA	Swap Transaction Details	19
		Triggers	20-21
Currency:	GBP (£)	Portfolio Performance	22-23
		Collateral Report	24-25
		Prepayment Rate (CPR)	26
		Priority of Payments	27-35
		Portfolio Analysis	36-42





Monthly Investor Report

March 2024

	Deal Summary									
Notes	Original Principal Balance	Credit Enhancement on Closing		&P Initial ings	Outstanding Principal Balance	Pool Factor	Current Credit Enhancement		P Current ings	Fitch/S&P Watch
Class A1 Notes	226,220,000.00	14.50%	AAA	AAA	27,760,140.71	0.122713	29.12%	AAA	AAA	
Class A2 Notes	100,710,000.00	14.50%	AAA	AAA	100,710,000.00	1.000000	29.12%	AAA	AAA	
Class B Notes	15,970,000.00	10.25%	AA+	AA+	15,970,000.00	1.000000	20.11%	AAA	AAA	
Class C Notes	15,970,000.00	6.00%	А	AA-	15,970,000.00	1.000000	11.11%	AA+	AA	
Class D Notes	9,390,000.00	3.50%	BBB	А	9,390,000.00	1.000000	5.81%	A+	A+	
Class E Notes	7,520,000.00	1.50%	BB+	BB+	7,520,000.00	1.000000	1.57%	BB+	BBB-	
Class X Notes	13,150,000.00	0.00%	BB+	В	0.00	0.000000	0.00%	NR	NR	

Total

388,930,000.00

177,320,140.71





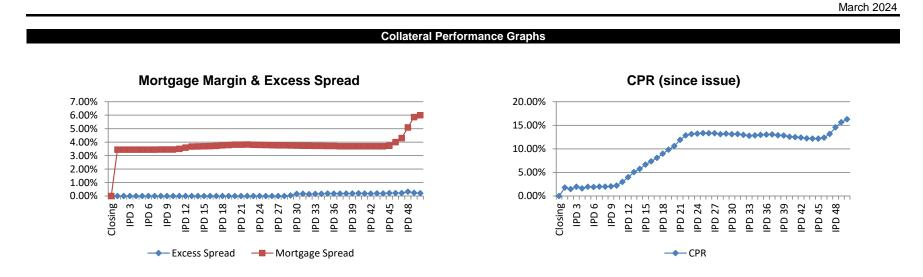
Monthly Investor Report

	Deal	Performance Summary	r - Last 4 IPD		
	Cut off	IPD 47	IPD 48	IPD 49	IPD 50
Delinquencies					
1-2 Months in Arrears		0.35%	0.43%	0.96%	0.49%
2-3 Months in Arrears		0.19%	0.25%	0.10%	0.48%
3-4 Months in Arrears		0.00%	0.26%	0.00%	0.00%
4+ Months in Arrears		0.27%	0.11%	0.40%	0.33%
Excess Spread					
Amount during Period		468,492.92	615,736.91	439,382.78	365,362.82
Percentage of Pool (Annualised)		2.63%	3.73%	2.84%	2.47%
Constant Prepayment Rate (CPR)					
Period		26.66%	43.49%	52.84%	52.43%
Since Cut off		13.18%	14.57%	15.63%	16.26%
Principal Payment Rate (PPR)					
Total Principal Payments in Period		10,426,310.15	15,744,070.94	12,384,423.11	8,363,669.38
Mortgage Principal Closing Balance	375,460,578.05	213,812,304.14	198,068,233.20	185,683,810.09	177,435,009.29
Percentage of Cut off Balance (%)		4.88%	7.95%	6.67%	4.71%
Payment Rate					
Percentage of Interest Due (%)		100.00%	100.00%	100.00%	100.00%
Cumulative Losses					
Percentage of Initial Principal Balance (%)		0.00%	0.00%	0.00%	0.00%

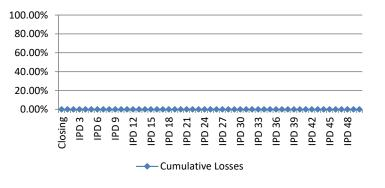




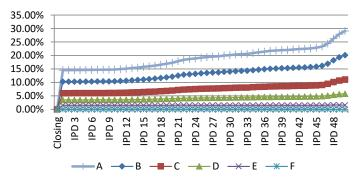
Monthly Investor Report



Cumulative Losses



Credit Enhancement







Monthly Investor Report

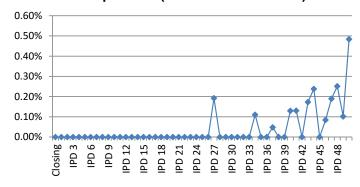
March 2024

Delinquencies Graphs

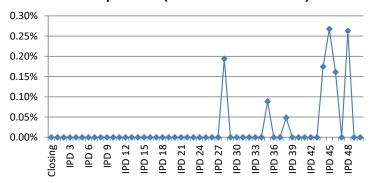
1.20% 1.00% 0.80% 0.60% 0.40% 0.20% 0.00% Closing IPD 3 IPD 6 PD 9 IPD 15 IPD 18 IPD 24 IPD 30 IPD 36 IPD 45 IPD 48 IPD 12 IPD 21 IPD 33 IPD 39 IPD 27 IPD 42

Delinquencies (1-2 Months in Arrears)

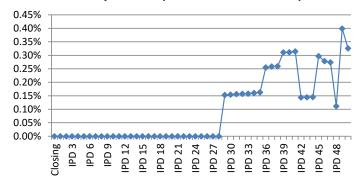
Delinquencies (2-3 Months in Arrears)



Delinquencies (3-4 Months in Arrears)



Delinquencies (4+ Months in Arrears)







Monthly Investor Report

March 2024

	D	eal Counterpartie	es					
			S&P			Fitch		
ole	Counterparty	Long- Term	Short- Term	Rating Trigger	Long- Term	Short- Term	Rating Trigger	comment
suer	Precise Mortgage Funding 2020-1B PLC							
loldings	Precise Mortgage Holdings 2020-1B Limited							
egal Title Holder	Charter Court Financial Services Limited							
ervicer	Charter Mortgages Limited							
eller	Charter Mortgages Limited							
ash Manager	U.S. Bank Global Corporate Trust Limited							
wap Provider	Lloyds Bank Corporate Markets plc	А	A-1	A-	A+	F1	A/F1	
suer Account Bank	Elavon Financial Services DAC, UK Branch	A+	A-1	A/A-1	A+	F1	A/F1	
collection Account Bank	Barclays Bank PLC	A+	A-1+	BBB/A-2	A+	F1	BBB+/F2	
ecurity Trustee	U.S. Bank Trustees Limited							
ote Trustee	U.S. Bank Trustees Limited							
rincipal Paying Agent	Elavon Financial Services DAC, UK Branch							
gent Bank	Elavon Financial Services DAC, UK Branch							
legistrar	Elavon Financial Services DAC							
orporate Services Provider	CSC Capital Markets UK Limited							
ack-up Servicer Facilitator	CSC Capital Markets UK Limited							
hare Trustee	CSC Corporate Services (UK) Limited							
rranger	Merril Lynch International							
pint Lead Manager	Lloyds Bank Corporate Markets plc							
-	Merril Lynch International							

Pursuant to the Subscription Agreement, CCFS will undertake to the Joint Lead Managers and the Arranger that it will (i) retain on an ongoing basis, the Retained Exposures as required by Article 6(1) of the Securitisation Regulation (which does not take into account any corresponding national measures), (ii) comply with the disclosure obligations under Article 7(I)(e)(iii) of the Securitisation Regulation by confirming the risk retention of the Seller as contemplated by Articles 6(1) and 6.3(c) of the Securitisation Regulation and (iii) not sell, hedge or otherwise mitigate (and shall procure that none of its affiliates shall sell, hedge or otherwise mitigate) the credit risk under or associated with the Retained Exposures except to the extent permitted under the Securitisation Regulation. As a the Closing Date, such retention requirement will be satisfied by CCFS retaining randomly selected exposures equivalent to no less than 5 per cent. of the nominal value of the securitised exposures would otherwise have been securitised in the transaction effected by the Issuer in accordance with Article 6(3)(c) of the Securitian Regulation. Any change to the manner in which such interest is held will be notified to the Noteholders. Except with the express written consent of the Seller in the form of a U.S. Risk Retention Consent and where such sale falls within the exemption provided by Section 20 of the U.S. Risk Retention Rules, the Notes or the Residual Certificates offered and sold by the Issuer may not be purchased by any person except for persons that are not Risk Retention U.S. Persons.





Monthly Investor Report

March 2024

Notes	ISIN / Common Code	Original Principal Balance	No. Of Notes	Beginning Principal Balance	Total Principal Distribution	Ending Principal Balance	Total Interest Distribution	Note Placement
Class A1 Notes	XS2097423060 / 209742306	226,220,000.00	2,262	36,123,810.09	8,363,669.38	27,760,140.71	188,041.37	Public
Class A2 Notes	XS2097425354 / 209742535	100,710,000.00	1,007	100,710,000.00	0.00	100,710,000.00	547,337.10	Sellers Group
Class B Notes	XS2097426246 / 209742624	15,970,000.00	160	15,970,000.00	0.00	15,970,000.00	90,184.39	Public
Class C Notes	XS2097426329 / 209742632	15,970,000.00	160	15,970,000.00	0.00	15,970,000.00	93,575.28	Public
Class D Notes	XS2097426832 / 209742683	9,390,000.00	94	9,390,000.00	0.00	9,390,000.00	57,013.92	Public
Class E Notes	XS2097426915 / 209742691	7,520,000.00	75	7,520,000.00	0.00	7,520,000.00	53,004.59	Public
Class X Notes	XS2097427301 / 209742730	13,150,000.00	132	0.00	0.00	0.00	0.00	Public

185,683,810.09

8,363,669.38

177,320,140.71

1,029,156.65

388,930,000.00

3,889

Total





March 2024

1,029,156.65

Notes	ISIN / Common Code	Method	Days	Beginning Principal Balance	Rate of Interest	Total Interest Accrued	Other Interest	Total Interest Distribution
Class A1 Notes	XS2097423060 / 209742306	Actual/365 (Fixed)	31	36,123,810.09	6.12902%	188,041.37	0.00	188,041.37
Class A2 Notes	XS2097425354 / 209742535	Actual/365 (Fixed)	31	100,710,000.00	6.39902%	547,337.10	0.00	547,337.10
Class B Notes	XS2097426246 / 209742624	Actual/365 (Fixed)	31	15,970,000.00	6.64902%	90,184.39	0.00	90,184.39
Class C Notes	XS2097426329 / 209742632	Actual/365 (Fixed)	31	15,970,000.00	6.89902%	93,575.28	0.00	93,575.28
Class D Notes	XS2097426832 / 209742683	Actual/365 (Fixed)	31	9,390,000.00	7.14902%	57,013.92	0.00	57,013.92
Class E Notes	XS2097426915 / 209742691	Actual/365 (Fixed)	31	7,520,000.00	8.29902%	53,004.59	0.00	53,004.59
Class X Notes	XS2097427301 / 209742730	Actual/365 (Fixed)	31	0.00	8.44902%	0.00	0.00	0.00

185,683,810.09

1,029,156.65

0.00

Total





			Note Interest Recond	iliation - Deferred		
Notes	ISIN / Common Code	Beginning Deferred Interest	Interest Accrued on Deferred Interest	Current Period Deferred Interest	Deferred Interest Payments	Ending Deferred Interest
Class A1 Notes	XS2097423060 / 209742306	0.00	0.00	0.00	0.00	0.00
Class A2 Notes	XS2097425354 / 209742535	0.00	0.00	0.00	0.00	0.00
Class B Notes	XS2097426246 / 209742624	0.00	0.00	0.00	0.00	0.00
Class C Notes	XS2097426329 / 209742632	0.00	0.00	0.00	0.00	0.00
Class D Notes	XS2097426832 / 209742683	0.00	0.00	0.00	0.00	0.00
Class E Notes	XS2097426915 / 209742691	0.00	0.00	0.00	0.00	0.00
Class X Notes	XS2097427301 / 209742730	0.00	0.00	0.00	0.00	0.00
otal		0.00	0.00	0.00	0.00	0.00





Monthly Investor Report

March 2024

		Note Principal Reconcilia	tion		
Notes	Beginning Principal Balance	Total Principal Distribution	Ending Principal Balance	Credit S Original (1)	Support Current (2)
Class A1 Notes	36,123,810.09	8,363,669.38	27,760,140.71	14.50%	29.12%
Class A2 Notes	100,710,000.00	0.00	100,710,000.00	14.50%	29.12%
Class B Notes	15,970,000.00	0.00	15,970,000.00	10.25%	20.11%
Class C Notes	15,970,000.00	0.00	15,970,000.00	6.00%	11.11%
Class D Notes	9,390,000.00	0.00	9,390,000.00	3.50%	5.81%
Class E Notes	7,520,000.00	0.00	7,520,000.00	1.50%	1.57%
Class X Notes	0.00	0.00	0.00	0.00%	0.00%

Total	185,683,810.09	8,363,669.38	177,320,140.71

(1) Determined as follows: Original Principal Balance of all subordinate classes/Total Original Principal Balance

(2) Determined as follows: Ending Principal Balance of all subordinate classes/Total Ending Principal Balance





March 2024

	Residual Certificates	
Notes	ISIN / Common Code	Total Amount Distribution
RC1 Residual Cetificates	XS2097428028 / 209742802	365,362.82
RC2 Residual Cetificates	XS2097428291 / 209742829	0.00

ERC Certificates XS2097437797 / 209743779 1,522.10

Total

366,884.92





March 2024

Precise Mortgage Funding 2020-1B PLC

Monthly Investor Report

		P	atings Informati	ion			
			atings mormat				
		Original R	Ratings		Ratings Change	/ Change Date ¹	
Notes	ISIN / Common Code	Fitch	S&P	I	Fitch	S	&P
Class A1 Notes	XS2097423060 / 209742306	AAA	AAA				
Class A2 Notes	XS2097425354 / 209742535	AAA	AAA				
Class B Notes	XS2097426246 / 209742624	AA+	AA+	AAA	16-May-23	AAA	21-Apr-22
Class C Notes	XS2097426329 / 209742632	А	AA-	AA+	16-May-23	AA	21-Apr-22
Class D Notes	XS2097426832 / 209742683	BBB	А	A+	16-May-23	A+	21-Apr-22
Class E Notes	XS2097426915 / 209742691	BB+	BB+			BBB-	21-Apr-22
Class X Notes	XS2097427301 / 209742730	BB+	В	NR	14-Jul-22	NR	17-Jun-22

¹ Changed ratings provided on this report are based on information provided by the applicable rating agency via electronic transmission. It shall be understood that this transmission will generally have been provided to U.S. Bank Trustees Limited within 30 days of the payment date listed on this statement. Because ratings may have changed during the 30 day window, or may not be being provided by the rating agency in an electronic format and therefore not being updated on this report, U.S. Bank Trustees Limited recommends that investors obtain current rating information directly from the rating agency.





Precise Mortgage Funding 2020-1B PLC Monthly Investor Report

March 2024

	Cash F
Available Collections	
vailable Revenue Receipts	
(a) Revenue Receipts or Calculated Revenue (Excluding ERC Income)	1,065,271.42
ERC Income	1,522.10
(b) Interest accrued on the Issuer Accounts	60,694.97
(c) Amounts received under the Swap Agreement	139,640.65
(d) Class A and Class B Liquidity Reserve Fund Excess Amount	185,766.35
(e) Class A and B Liquidity Reserve Fund Ledger ¹	0.00
(f) General Reserve Fund Excess Amount	0.00
(g) Reconciliation Amounts deemed to be Available Revenue Receipts	0.00
(h) Credited to the Deposit Account on the previous IPD	0.00
(i) Optional Purchase Price	0.00
(j) Other net income excluding Redemption Receipts	0.00
(k) Amounts in accordance with item (h) of the Redemption PoP	0.00
less:	
(I) Third Party Amounts	358.50
(m) Tax payments not funded from Issuer Profit Ledger	0.00
(n) Overdraft remedy amounts of DD/Non-DD Collection Accounts	0.00
(o) Early Repayment Charges	1,522.10
Available Revenue Receipts	1,451,014.89
ailable Redemption Receipts	
(a) Redemption Receipts	8,363,669.38
(b) Principal Deficiency Ledger	0.00
(c) Enhanced Amortisation Amount	0.00
(d) General Reserve Fund remaining ²	0.00
(e) Reconciliation Amounts to be Available Redemption Receipts	0.00
(f) Amount paid into Deposit Account	0.00
Available Redemption Receipts	8,363,669.38
Class A and Class B Liquidity Reserve Fund Release Amount	0.00
General Reserve Fund Liquidity Release Amount	0.00
Principal Addition Amount	0.00
otal Available Collections	9,814,684.27

Distributions	
Amounts Distributed by the Issuer	
(see Other Required Information page for further detail)	
Amounts Distributed by the Issuer	56,395.42
Distributions to Noteholders	
Interest Distribution	1,029,156.65
Principal Distribution	8,363,669.38
Distributions to Noteholders	9,392,826.03
Other Distributions	
Issuer Profit Amount	100.00
Credit to Class A and Class B Liquidity Reserve Fund Ledger	0.00
Credit to the PDL	0.00
Credit to General Reserve Fund Ledger	0.00
Surplus to credit to the Transaction Account	0.00
Residual Certificates	365,362.82
Surplus applied as Available Revenue Funds	0.00
	365,462.82

Total Distributions

9,814,684.27





Monthly Investor Report

	Other Required Information
	· · · · · · · · · · · · · · · · · · ·
Amounts Distributed by the Issuer	
Note Trustee	0.00
Security Trustee	0.00
Agent Bank, Registrar and Paying Agent	0.00
Cash Manager	0.00
Servicer	38,937.03
Back-up Servicer Facilitator	0.00
Corporate Servicer Provider	0.00
Issuer Account Bank	0.00
Collection Account Bank	0.00
Securitisation Repository	0.00
Third parties	0.00
Transfer Costs	0.00
Swap Provider	17,458.39
Hedge Subordinated Amounts	0.00
Amounts Distributed by the Issuer	56,395.42

Revenue	Receipts

Total interest receipts	1,062,749.51
Total fees	2,110.00
Total expenses	411.91
Total ERC	1,522.10
Total Revenue Recoveries	0.00
	1,066,793.52





March 2024

Precise Mortgage Funding 2020-1B PLC

	Mortgage Principal Analysis	
	Mongage Philipai Analysis	
	Current Period	Since Issue
Opening mortgage principal balance - close	375,460,578.05	375,460,578.05
Opening mortgage principal balance - current	185,683,810.09	
Total opening mortgage principal balance	185,683,810.09	375,460,578.05
Unscheduled payments (Redemptions)	8,314,506.19	194,359,016.54
Scheduled payments	49,163.19	3,781,420.80
Principal Losses	0.00	0.00
Principal Recoveries	0.00	0.00
Closing mortgage principal balance	177,320,140.71	177,320,140.71





Monthly Investor Report

March 2024

Principal Deficiency Ledger

	Beginning PDL Balance	Deficiency Allocation	PDL Repayment	Ending PDL Balance
Class E Notes PDL	0.00	0.00	0.00	0.00
Class D Notes PDL	0.00	0.00	0.00	0.00
Class C Notes PDL	0.00	0.00	0.00	0.00
Class B Notes PDL	0.00	0.00	0.00	0.00
Class A Notes PDL	0.00	0.00	0.00	0.00
Total	0.00	0.00	0.00	0.00





March 2024

Precise Mortgage Funding 2020-1B PLC

Reserve Fund L	edgers		
	-	Credits	Debits
Class A and Class B Liquidity Reserve Fund Ledger			
Original Class A and Class B Liquidity Reserve Fund Amount	5,143,500.00		
Class A and Class B Liquidity Reserve Fund Amount as at previous IPD/Closing Date	2,477,823.50		
Class A and Class B Liquidity Reserve Fund Required Amount per current IPD	2,292,057.15		
Top ups in quarter		0.00	
Drawings in quarter			185,766.35
Closing Balance	2,292,057.15		
General Reserve Fund Ledger			
Original Reserve Fund Amount	493,200.00		
General Reserve Fund Required Amount as at previous IPD/Closing Date	493,200.00		
General Reserve Fund Required Amount as at current IPD	493,200.00		
Top ups in quarter		0.00	
Drawings in quarter			0.00
Closing Balance	493,200.00		





Monthly Investor Report

Reserv	ve Funds and	I Principal Allocation	
General Reserve Fund		Class A and Class B Liquidity Reserve Fund Required Amount	
(a) on any Interest Payment Date up to and including the Final Redemption Date (i) if a Reserve Fund Amortising Trigger Event has not occurred prior to the Calculation Date immediately preceding such Interest Payment Date, an amount equal to 1.5 per cent. of the aggregate current Principal Amount Outstanding of the Collateralised Notes prior to the application of Available Redemption Receipts on such Interest Payment Date, minus the Class A and Class B Liquidity Reserve Fund Required Amount; and	493,200.00	(a) on any Interest Payment Date falling prior to the Class B Redemption Date: (i) if a Reserve Fund Amortising Trigger Event has not occurred prior to the Calculation Date immediately preceding such Interest Payment Date, an amount equal to 1.5 per cent. of the aggregate current Principal Amount Outstanding of the Class A1 Notes, the Class A2 Notes and Class B Notes prior to the application of Available Redemption Receipts on such Interest Payment Date; and	2,292,057.15
(ii) if a Reserve Fund Amortising Trigger Event has occurred prior to the Calculation Date immediately preceding such Interest Payment Date, an amount equal to 1.5 per cent. of the aggregate current Principal Amount Outstanding of the Collateralised Notes on the Interest Payment Date immediately preceding the date on which the Reserve Fund Amortising Trigger Event occurred (following the application of Available Redemption Receipts on such Interest Payment Date), minus the Class A and Class B Liquidity Reserve Fund Required Amount; and	0.00	(ii) if a Reserve Fund Amortising Trigger Event has occurred prior to the Calculation Date immediately preceding such Interest Payment Date, an amount equal to 1.5 per cent. of the aggregate current Principal Amount Outstanding of the Class A1 Notes, the Class A2 Notes and Class B Notes on the Interest Payment Date immediately preceding the date on which the Reserve Fund Amortising Trigger Event occurred (following to the application of Available Redemption Receipts on such Interest Payment Date); and	0.00
(b) on each Interest Payment Date on and following the Final Redemption Date, zero;	0.00	(iii) on any Interest Payment Date falling on or after the Class B Redemption Date, zero;	0.00
Principal Addition Amount			
Available Revenue Receipts & Liquidity Release Amount		1,451,014.89	
Amounts due on the Revenue Waterfall from item [(a)] to [(f)] and [(h)]		882,058.28	
Senior Expenses Deficit		0.00	

Principal Addition Amount

0.00





Monthly Investor Report

Swap Transaction Details			
	Fixed Rate Issuer to Swap Counterparty		
	Period Start Date (included)	16-Feb-24	
	Period End date (excluded)	18-Mar-24	
	Day Count Fraction	0.085	
	Fixed Rate	0.65000%	
	Swap Notional Amount	31,624,369.88	
	Total Swap Payment by Issuer to Swap Counterparty	17,458.39	
	Floating Rate Swap Counterparty to Issuer		
	Period Start Date (included)	16-Feb-24	
	Period End date (excluded)	18-Mar-24	
	Day Count Fraction	0.085	
	Floating Rate	5.19902%	
	Swap Notional Amount	31,624,369.88	
	Total Swap Payment by Swap Counterparty to Issuer	139,640.65	
	Net Payment Due (Issuer/Swap Counterparty)	-122,182.26	





		March 2024
	Triggers	
Even	t of Default	Breach (Y/N)
(a)	subject to Condition 18 (Subordination by Deferral), if default is made in the payment of any principal or interest due in respect of the Notes and the default continues for: (i) a period of five Business Days in the case of principal, or (ii) three Business Days in the case of interest; or	No
(b)	if the Issuer fails to perform or observe any of its other obligations under these Conditions or any Transaction Document to which it is a party and the failure continues for a period of 15 days (or such longer period as the Note Trustee may permit) (except that in any case where the Note Trustee considers the failure to be incapable of remedy, then no continuation or notice as is aforementioned will be required) following the service by the Note Trustee on the Issuer of notice requiring the same to be remedied; or	No
(c)	if any representation or warranty made by the Issuer under any Transaction Document is incorrect when made and the matters giving rise to such misrepresentation are not remedied within a period of 15 days (or such longer period as the Note Trustee may permit) (except that in any case where the Note Trustee considers the matters giving rise to such misrepresentation to be incapable of remedy, then no continuation or notice as is hereinafter mentioned will be required) following the service by the Note Trustee on the Issuer of notice requiring the same to be remedied; or	No
(d)	if any order is made by any competent court or any resolution is passed for the winding up or dissolution of the Issuer, save for the purposes of reorganisation on terms approved in writing by the Note Trustee or by Extraordinary Resolution of the Noteholders; or	No
(e)	if (i) the Issuer ceases or threatens to cease to carry on the whole or a substantial part of its business, save for the purposes of reorganisation on terms approved in writing by the Note Trustee or by Extraordinary Resolution of the Noteholders, or (ii) the Issuer stops or threatens to stop payment of, or is unable to, or admits inability to, pay its debts (or any class of its debts) as they fall due or the value of its assets falls to less than the amount of its liabilities (taking into account its contingent and prospective liabilities) or (iii) the Issuer is deemed unable to pay its debts pursuant to or for the purposes of any applicable law or is adjudicated or found bankrupt or insolvent; or	No
(f)	if proceedings are initiated against the Issuer under any applicable liquidation, insolvency, composition, reorganisation or other similar laws or an application is made (or documents filed with the court) for the appointment of an administrative or other receiver, manager, administrator or other similar official, or an administrative or other receiver, manager, administrator or other similar official is appointed, in relation to the Issuer or, as the case may be, in relation to the whole or any part of the undertaking or assets of the Issuer, and in any such case (other than the appointment of an administrator or an administrative receiver appointed following presentation of a petition for an administration order), unless initiated by the Issuer, is not discharged within 30 days; or	No
(g)	if the Issuer (or its directors or shareholders) initiates or consents to judicial proceedings relating to itself under any applicable liquidation, insolvency, composition, reorganisation or other similar laws or makes a conveyance or assignment for the benefit of, or enters into any composition or other arrangement with, its creditors generally (or any class of its creditors) or takes steps with a view to obtaining a moratorium in respect of any of its indebtedness or any meeting is convened to consider a proposal for an arrangement or composition with its creditors generally (or any class of its creditors).	No





				March 2024
		Triggers		
Mandatory Redemption of the Notes				
8.3 (a) Optional Purchase Price received			No	
8.3 (b) Ten Per cent clean up call			No	
	Current	Trigger		
	177,435,009.29	37,578,000.00		
8.4 Taxation or Other Reasons			No	





Monthly Investor Report

An att 20/02/2024			Portfolio Perform	nance				
As at: 29/02/2024		This P	eriod		Last Period			
	No.	Balance	Arrears	%	No.	Balance	Arrears	%
Total								_
No. of Loans Paying => Monthly CMS	955	175,235,236.34	10,836.67	98.76%	1,000	182,344,901.11	12,911.18	98.20%
No. of Loans Paying => 75% Monthly CMS	0	0.00	0.00	0.00%	2	527,876.28	826.74	0.28%
No. of Loans Paying < 75% Monthly CMS	2	542,487.25	11,692.53	0.31%	4	1,112,294.86	12,277.02	0.60%
No. of Loans That Made No Payment	9	1,657,285.70	45,033.91	0.93%	10	1,698,737.84	41,791.79	0.91%
Total	966	177,435,009.29	67,563.11	100.00%	1,016	185,683,810.09	67,806.73	100.00%
% Original Principal Balance				46.67%				48.57%
% Outstanding Principal Balance				98.76%				98.20%
1 to 2 Months								
No. of Loans Paying => Monthly CMS	1	324,551.77	2,861.95	0.18%	1	324,551.77	2,861.95	0.17%
No. of Loans Paying => 75% Monthly CMS	0	0.00	0.00	0.00%	0	0.00	0.00	0.00%
No. of Loans Paying < 75% Monthly CMS	1	181,144.19	2,972.99	0.10%	3	937,874.08	10,786.61	0.51%
No. of Loans That Made No Payment	2	362,149.94	4,501.50	0.20%	2	529,153.08	6,541.44	0.28%
Total	4	867,845.90	10,336.44	0.49%	6	1,791,578.93	20,190.00	0.96%
% Original Principal Balance				0.23%				0.48%
% Outstanding Principal Balance				0.49%				0.96%
2 to 3 Months								
No. of Loans Paying => Monthly CMS	1	189,555.19	4,492.87	0.11%	1	189,555.19	4,592.87	0.10%
No. of Loans Paying => 75% Monthly CMS	0	0.00	0.00	0.00%	0	0.00	0.00	0.00%
No. of Loans Paying < 75% Monthly CMS	1	361,343.06	8,719.54	0.20%	0	0.00	0.00	0.00%
No. of Loans That Made No Payment	1	308,038.23	7,297.54	0.17%	0	0.00	0.00	0.00%
Total	3	858,936.48	20,509.95	0.48%	1	189,555.19	4,592.87	0.10%
% Original Principal Balance				0.23%				0.05%
% Outstanding Principal Balance				0.48%				0.10%





Monthly Investor Report

			Portfolio Perforn	nance				
As at: 29/02/2024								
		This Period				Last F		
	No.	Balance	Arrears	%	No.	Balance	Arrears	%
B to 4 Months								
No. of Loans Paying => Monthly CMS	0	0.00	0.00	0.00%	0	0.00	0.00	0.00%
No. of Loans Paying => 75% Monthly CMS	0	0.00	0.00	0.00%	0	0.00	0.00	0.00%
lo. of Loans Paying < 75% Monthly CMS	0	0.00	0.00	0.00%	0	0.00	0.00	0.00%
No. of Loans That Made No Payment	0	0.00	0.00	0.00%	0	0.00	0.00	0.00%
Fotal	0	0.00	0.00	0.00%	0	0.00	0.00	0.00%
6 Original Principal Balance				0.00%				0.00%
6 Outstanding Principal Balance				0.00%				0.00%
+ Months								
lo. of Loans Paying => Monthly CMS	0	0.00	0.00	0.00%	0	0.00	0.00	0.00%
o. of Loans Paying => 75% Monthly CMS	0	0.00	0.00	0.00%	0	0.00	0.00	0.00%
lo. of Loans Paying < 75% Monthly CMS	0	0.00	0.00	0.00%	0	0.00	0.00	0.00%
lo. of Loans That Made No Payment	3	578,038.61	32,761.23	0.33%	4	741,342.26	33,309.52	0.40%
otal	3	578,038.61	32,761.23	0.33%	4	741,342.26	33,309.52	0.40%
6 Original Principal Balance				0.15%				0.20%
% Outstanding Principal Balance				0.33%				0.40%

NB: The Administrator does not report Days in Arrears but Month in Arrears as referred to by the deal documentation





March 2024

Precise Mortgage Funding 2020-1B PLC

	Collateral Report			
02/2024				
	This Period	Last Pe	eriod	
Total Arrears Balance (1 month and over)	63,607.62	58,092	2.39	
Total Arrears due	67,563.11	67,806	5.73	
		At Close	This Period	Last Period
Original Principal Balance as at close		375,460,578.05		
Total Original Number of Loans		2,277		
Outstanding Principal Balance as at prior month end			177,435,009.29	185,683,810.0
Total Current Number of Loans			966	1,016
Total number of performing loans			956	1,005
Total value of performing loans			175,130,188.30	182,961,333.7
Total number of 3+ months			3	4
Total value of 3+ months			578,038.61	741,342.26
Percentage 3+ months on Original Balance			0.15%	0.20%
Percentage 3+ months on Outstanding Balance			0.33%	0.40%
Total Value of Arrears Cases			2,304,820.99	2,722,476.38
Total Number of Arrears Cases			10	11
% Original Principal Balance			0.61%	0.73%
% Outstanding Principal Balance			1.30%	1.47%





	Collateral Report	
at: 29/02/2024		
	This Period	Last Period
REPOSSESSIONS		
Number of Repossessions this Period	0	0
Repossessions Cured	0	0
Total Number of Properties Unsold	0	0
Principal Balance Unsold	0.00	0.00
Principal Balance Cured	0.00	0.00
% Original Principal Balance	0.00%	0.00%
%Outstanding Principal Balance	0.00%	0.00%

	This Period	Last Period
SALES OF REPOSSESSIONS		
	Current Balance	Current Balance
Total Number of Repossessions Sold since close	0	0
Total Value of Property Sold	0.00	0.00
Value of Properties Repossessed this period	0.00	0.00
Cumulative Value of Properties Repossessed since close	0.00	0.00
Number of Properties sold this period	0	0
Value of Properties sold this period	0.00	0.00
Cumulative Loss on Sale	0.00	0.00
Cumulative Loss on Sale % of Original Principal Balance	0.00%	0.00%
Cumulative Redemption Shortfalls incurred	0.00	0.00
Period Losses	0.00	0.00
Cumulative Losses	0.00	0.00
OTHER LOSSES		
Cumulative ERC losses incurred	0.00	0.00
Cumulative Fee losses incurred	0.00	0.00
Cumulative Expense losses incurred	0.00	0.00





Monthly Investor Report

Prepayme	ent Rate (CPR)		
	-	This Period	Last Period
Average Constant Prepayment Rate (CPR) Since Issue with Calculation			
Average CPR speed is the amount expressed as an annualised percentage of principal prepaid in 6 CPR speed is calculated by first dividing the Current Residential Mortgage Loan Principal Balance (Residential Mortgage Loan Principal Balance assuming no prepayments have been made (i.e. only quotient is then raised to a power whereby the exponent is the quantity twelve divided by the numbe from one then multiply it by one hundred (100) to determine the Average CPR speed.	(i.e. the actual balance) by the Scheduled scheduled repayments have been made). The	16.26%	15.63%
The calculation is expressed as follows: $CPR_{Avg} = 100 \times \left[1 - \left(\left(\frac{Current Residential Mortga}{Scheduled Residential Mortga}\right)\right)\right]$	age Loan Principal Balance age Loan Principal Balance		
3 Month Periodical Constant Prepayment Rate (CPR) with Calculation (Annualised)			
Annualised Periodical CPR speed is the amount expressed as a periodical percentage of principal The Periodical CPR speed is calculated by first dividing the Current Residential Mortgage Loan Prin Scheduled Residential Mortgage Loan Principal Balance in the period assuming no prepayments ha have been made). This quotient is then raised to a power whereby the exponent is the quantity two period. Subtract this result from the one then multiply it by one hundred (100) to determined the Period	ncipal Balance (i.e. the actual balance) by the ave been made (i.e. only scheduled repayments alve divided by the number of months in the	52.43%	52.84%
The calculation is expressed as follows: Periodical CPR = $100 \times \left[1 - \left(\frac{Current Resident}{Scheduled Resident}\right)\right]$	ial Mortgage Loan Principal Balance itial Mortgage Loan Principal Balance)	i)]	
12 Month Periodical Constant Prepayment Rate (CPR) with Calculation (Annualised)			
Annualised Periodical CPR speed is the amount expressed as a periodical percentage of principal principal periodical CPR speed is calculated by first dividing the Current Residential Mortgage Loan Principal Balance in the period assuming no prepayments have been been been been been been been be	ncipal Balance (i.e. the actual balance) by the ave been made (i.e. only scheduled repayments	26.07%	23.03%
have been made). This quotient is then raised to a power whereby the exponent is the quantity two period. Subtract this result from the one then multiply it by one hundred (100) to determined the Pe	priodical CPR speed.		





Monthly Investor Report

		This IPD	Last IPD
ailal	ole Revenue Receipts	1,451,014.89	1,706,777.82
a)	first, in or towards satisfaction pro rata and pari passu according to the respective amounts thereof of:		
	(i) any fees, costs, charges, Liabilities, expenses and all other amounts then due to the Note Trustee and any Appointee under the provisions of the Trust Deed and the other Transaction Documents together with (if payable) VAT thereon as provided therein; and	0.00	1,200.00
	(ii) any fees, costs, charges, Liabilities, expenses and all other amounts then due to the Security Trustee and any Appointee under the provisions of the Deed of Charge and the other Transaction Documents together with (if payable) VAT thereon as provided therein;	0.00	2,400.00
b)	second, in or towards satisfaction pro rata and pari passu according to the respective amounts thereof (in each case without double counting) of:		
	(i) any remuneration then due and payable to the Agent Bank, the Registrar and the Paying Agent and any fees, costs, charges, Liabilities and expenses then due to them under the provisions of the Agency Agreement, together with (if payable) VAT thereon as provided therein;	0.00	2,000.00
	(ii) any amounts then due and payable to the Cash Manager and any fees, costs, charges, Liabilities and expenses then due under the provisions of the Cash Management Agreement, together with VAT (if payable) thereon as provided therein;	0.00	10,000.00
	(iii) any amounts then due and payable to the Servicer and any fees (including the Base Fee), costs, charges, Liabilities and expenses then due under the provisions of the Servicing Agreement, inclusive of VAT (if payable) as provided therein;	38,937.03	44,843.01
	(iv) any amounts then due and payable to the Back-Up Servicer Facilitator and any fees, costs, charges, Liabilities and expenses then due under the provisions of the Servicing Agreement, together with (if payable) VAT thereon as provided therein;	0.00	0.00
	(v) any amounts then due and payable to the Corporate Services Provider and any fees, costs, charges, Liabilities and expenses then due under the provisions of the Corporate Services Agreement, together with (if payable) VAT thereon as provided therein;	0.00	18,877.56
	(vi) any amounts then due and payable to the Issuer Account Bank and any custodian and any fees, costs, charges, Liabilities and expenses then due under the provisions of the Bank Account Agreement and any Custody Agreement, together with (if applicable) VAT thereon as provided therein;	0.00	2,000.00
	(vii) any amounts then due and payable to the Collection Account Bank and any fees, costs, charges, Liabilities and expenses then due under the provisions of the Collection Account Agreement, together with (if applicable) VAT thereon as provided therein; and	0.00	0.00
	(viii) if applicable, the fees, costs, liabilities and expenses of the securitisation repository or any other third-party website provider;	0.00	0.00





			March
	Pre-Enforcement Revenue Priority of Payments		
(c)	third, in or towards satisfaction pro rata and pari passu according to the respective amounts thereof of: (i) any amounts due and payable by the Issuer to third parties and incurred without breach by the Issuer of the Transaction Documents to which it is		70.044.00
	a party (and for which payment has not been provided for elsewhere) and any amounts required to pay or discharge any liability of the Issuer for corporation tax of the Issuer (but only to the extent not capable of being satisfied out of amounts retained by the Issuer under item (e) below); and	0.00	73,011.00
	(ii) any Transfer Costs which the Servicer has failed to pay pursuant to Clause 19.3 of the Servicing Agreement;	0.00	0.00
(d)	fourth, to provide for amounts due on the relevant Swap Payment Date, to pay, in or towards satisfaction of any amounts due to the Swap Provider in respect of the Swap Agreement (including any termination payment due and payable by the Issuer to the extent it is not satisfied by the payment by the Issuer to the Swap Provider of any Replacement Swap Premium or from the Swap Collateral Account Priority of Payments but excluding, if applicable, any related Hedge Subordinated Amounts);	17,458.39	19,373.74
(e)	fifth, to pay the Issuer an amount equal to £100 to be retained by the Issuer as profit in respect of the business of the Issuer (the Issuer Profit Amount);	100.00	100.00
(f)	sixth, to provide for amounts due on the relevant Interest Payment Date, to pay, pro rata and pari passu, interest due and payable on the Class A1 Notes and the Class A2 Notes;		
	Class A1 Notes Interest	188,041.37	252,499.86
	Class A2 Notes Interest	547,337.10	547,320.00
(g)	seventh, (so long as the Class A1 Notes or the Class A2 Notes remain outstanding following such Interest Payment Date), to credit the Class A Principal Deficiency Sub-Ledger in an amount sufficient to eliminate any debit thereon (such amounts to be applied in repayment of principal as Available Redemption Receipts);	0.00	0.00
(h)	eighth, to provide for amounts due on the relevant Interest Payment Date, to pay, pro rata and pari passu, interest due and payable on the Class B Notes;	90,184.39	90,181.67
(i)	ninth, to credit the Class A and Class B Liquidity Reserve Fund Ledger up to the Class A and Class B Liquidity Reserve Fund Required Amount;	0.00	0.00
(j)	tenth, (so long as the Class B Notes remain outstanding following such Interest Payment Date), to credit the Class B Principal Deficiency Sub-Ledger in an amount sufficient to eliminate any debit thereon (such amounts to be applied in repayment of principal as Available Redemption Receipts);	0.00	0.00
(k)	eleventh, to provide for amounts due on the relevant Interest Payment Date, to pay, pro rata and pari passu, interest due and payable on the Class C Notes;	93,575.28	93,572.57
(I)	twelfth, (so long as the Class C Notes remain outstanding following such Interest Payment Date), to credit the Class C Principal Deficiency Sub-Ledger in an amount sufficient to eliminate any debit thereon (such amounts to be applied in repayment of principal as Available Redemption Receipts);	0.00	0.00
(m)	thirteenth, to provide for amounts due on the relevant Interest Payment Date, to pay, pro rata and pari passu, interest due and payable on the Class D Notes;	57,013.92	57,012.32





				March
	Pre-	Enforcement Revenue Priority of Payments		
(n)	fourteenth, (so long as the Class D Notes remain outstanding following s Ledger in an amount sufficient to eliminate any debit thereon (such amo Receipts);	uch Interest Payment Date), to credit the Class D Principal Deficiency Sub- unts to be applied in repayment of principal as Available Redemption	0.00	0.00
(0)	fifteenth, to provide for amounts due on the relevant Interest Payment D Notes;	ate, to pay, pro rata and pari passu, interest due and payable on the Class E	53,004.59	53,003.31
(p)	sixteenth, (so long as the Class E Notes remain outstanding following su Ledger in an amount sufficient to eliminate any debit thereon (such amo Receipts);	ch Interest Payment Date), to credit the Class E Principal Deficiency Sub- unts to be applied in repayment of principal as Available Redemption	0.00	0.00
(q)	seventeenth, to credit the General Reserve Fund Ledger up to the Gene	ral Reserve Fund Required Amount;	0.00	0.00
(r)	eighteenth, to provide for amounts due on the relevant Interest Payment Swap Provider in respect of any Hedge Subordinated Amounts (to the exapplicable Replacement Swap Premium or from the Swap Collateral Acc	tent not satisfied by payment to the Swap Provider by the Issuer of any	0.00	0.00
(s)	nineteenth, on any Interest Payment Date occurring on or after the Optic lesser of:	nal Redemption Date or the Final Redemption Date an amount equal to the	0.00	0.00
		e under items (a) to (g) (inclusive) of the Pre-Enforcement Redemption Priority n (c) of the definition thereof) otherwise available to the Issuer, to be applied		
(t)	twentieth, to provide for amounts due on the relevant Interest Payment I Notes;	Pate, to pay, pro rata and pari passu, interest due and payable on the Class X	0.00	0.00
(u)	twenty-first, to provide for amounts due on the relevant Interest Payment X Notes until the Principal Amount Outstanding on the Class X Notes ha	Date, to pay, pro rata and pari-passu, principal due and payable on the Class s been reduced to zero;	0.00	0.00
(v)	twenty-second, on any Interest Payment Date falling within a Determinat applied on the next Interest Payment Date as Available Revenue Receip	on Period, all remaining amounts to be credited to the Deposit Account to be ts; and	0.00	0.00
(w)		ptional Redemption Date any excess amounts pro rata and pari passu as RC1 any excess amounts pro rata and pari passu as RC2 Payments to the holders		
	RC1 Payments		365,362.82	439,382.78
	RC2 Payments		0.00	0.00
		Total paid	1,451,014.89	1,706,777.82
Ex	cess Spread (%)	0.21%		
	RC Certificates	1,522.10		





Monthly Investor Report

vaila	ble Redemption Receipts	This IPD 8,363,669.38	Last IPD 12,384,423.11
(a)	first, any Principal Addition Amounts to be applied to meet any Senior Expenses Deficit;	0.00	0.00
(b)	second, in or towards repayment, pro rata and pari passu, of principal amounts outstanding on the Class A1 Notes until the Principal Amount Outstanding on the Class A1 Notes has been reduced to zero;	8,363,669.38	12,384,423.11
· /	third, in or towards repayment, pro rata and pari passu, of principal amounts outstanding on the Class A2 Notes until the Principal Amount Outstanding on the Class A2 Notes has been reduced to zero;	0.00	0.00
· /	fourth, in or towards repayment, pro rata and pari passu, of principal amounts outstanding on the Class B Notes until the Principal Amount Outstanding on the Class B Notes has been reduced to zero;	0.00	0.00
• •	fifth, in or towards repayment, pro rata and pari passu, of principal amounts outstanding on the Class C Notes until the Principal Amount Outstanding on the Class C Notes has been reduced to zero;	0.00	0.00
· ·	sixth, in or towards repayment, pro rata and pari passu, of principal amounts outstanding on the Class D Notes until the Principal Amount Outstanding on the Class D Notes has been reduced to zero;	0.00	0.00
(g)	seventh, in or towards repayment, pro rata and pari passu, of principal amounts outstanding on the Class E Notes until the Principal Amount Outstanding on the Class E Notes has been reduced to zero;	0.00	0.00
(h)	eighth, any excess amounts as Available Revenue Receipts.	0.00	0.00





		This IPD	Last IPD
ou	nts and securities standing to the credit of each Swap Collateral Account	0.00	0.00
(a)	to pay an amount equal to any Swap Tax Credits received by the Issuer to the relevant Swap Provider;	0.00	0.00
(b)	prior to the designation of an Early Termination Date (as defined in the Swap Agreement, the "Early Termination Date") in respect of the Swap Agreement, solely in or towards payment or discharge of any Return Amounts (as defined in the Swap Credit Support Annex), Interest Amounts and Distributions (as defined in the Swap Credit Support Annex), on any day, directly to the Swap Provider;	0.00	0.00
(c)	following the designation of an Early Termination Date in respect of the Swap Agreement where (A) such Early Termination Date has been designated following a Swap Provider Default or Swap Provider Downgrade Event and (B) the Issuer enters into a Replacement Swap Agreement in respect of the Swap Agreement on or around the Early Termination Date of the Swap Agreement, on the later of the day on which such Replacement Swap Agreement is entered into, the day on which a termination payment (if any) payable to the Issuer has been received and the day on which a Replacement Swap Premium (if any) payable to the Issuer has been received, in the following order of priority:		
	(i) first, in or towards payment of a Replacement Swap Premium (if any) payable by the Issuer to a replacement swap provider in order to enter into a Replacement Swap Agreement Swap Agreement with the Issuer with respect to the Swap Agreement being terminated;	0.00	0.00
	(ii) second, in or towards payment of any termination payment due to the outgoing Swap Provider; and	0.00	0.00
	(iii) third, the surplus (if any) on such day to be transferred to the Deposit Account to be applied as Available Revenue Receipts;	0.00	0.00
(d)	following the designation of an Early Termination Date in respect of the Swap Agreement where: (A) such Early Termination Date has been designated otherwise than as a result of one of the events specified at item (c)(A) above, and (B) the Issuer enters into a Replacement Swap Agreement in respect of the Swap Agreement on or around the Early Termination Date of the Swap Agreement, on the later of the day on which such Replacement Swap Agreement is entered into, the day on which a termination payment (if any) payable to the Issuer has been received and the day on which a Replacement Swap Premium (if any) payable to the Issuer has been received, in the following order of priority:		
	 (i) first, in or towards payment of any termination payment due to the outgoing Swap Provider; (ii) second, in or towards payment of a Replacement Swap Premium (if any) payable by the Issuer to a replacement swap provider in order to enter into a Replacement Swap Agreement with the Issuer with respect to the Swap Agreement being terminated; and 	0.00 0.00	0.00 0.00
(-)	(iii) third, any surplus on such day to be transferred to the Deposit Account to be applied as Available Revenue Receipts;	0.00	0.00
(e)	following the designation of an Early Termination Date in respect of the Swap Agreement for any reason where the Issuer does not enter into a Replacement Swap Agreement in respect of the Swap Agreement on or around the Early Termination Date of the Swap Agreement and, on the date on which the relevant payment is due, in or towards payment of any termination payment due to the outgoing Swap Provider; and	0.00	0.00



(f)



Precise Mortgage Funding 2020-1B PLC

Monthly Investor Report

			March 2024
	Swap Collateral Account Priority of Payments		
)	following payments of amounts due pursuant to item (e) above, if amounts remain standing to the credit of a Swap Collateral Account, such amounts may be applied only in accordance with the following provisions:		
	(i) first, in or towards payment of a Replacement Swap Premium (if any) payable by the Issuer to a replacement swap provider in order to enter into a Replacement Swap Agreement with the Issuer with respect to the Swap Agreement; and	0.00	0.00
	(ii) second, any surplus remaining after payment of such Replacement Swap Premium to be transferred to the Deposit Account to be applied as Available Revenue Receipts, provided that for so long as the Issuer does not enter into a Replacement Swap Agreement with respect to the Swap Agreement, on each Swap Payment Date, the Issuer (or the Cash Manager on its behalf) will be permitted to withdraw an amount from the Swap Collateral Account (which shall be debited to the Swap Collateral Ledger), equal to the excess of the Swap Provider Swap Amount over the Issuer Swap Amount which would have been paid by the Swap Provider to the Issuer on such Swap Payment Date but for the designation of an Early Termination Date under the Swap Agreement, such surplus to be transferred to the Deposit Account to be applied as Available Revenue Receipts; and provided further that for so long as the Issuer does not enter into a Replacement Swap Agreement with respect to the Swap Agreement on or prior to the earlier of: (A) the Calculation Date immediately before the Interest Payment Date on which the Principal Amount Outstanding of all Collateral Account swap Collateral Account Surplus to be applied as Available Revenue Receipts on such Interest Payment Date); or (B) the day on which an Enforcement Notice is given pursuant to Condition 11 (Events of Default); or (C) the date on which the Current Balance of the Fixed Rate Loans (excluding any Enforced Loans) is reduced to zero, then the amount standing to the credit of such Swap Collateral Account on such day shall be transferred to the Deposit Account to be applied as Available Revenue Receipts as soon as reasonably practicable thereafter.	0.00	0.00

Total paid 0.00 0.00





ailable Funds	This IPD 0.00	Last IPD 0.00
a) first, in or towards satisfaction, pro rata and pari passu, according to the respective amounts thereof of:		
(i) any fees, costs, charges, Liabilities, expenses and all other amounts then due and payable to the Note Trustee, Receiver and any Appointee under the provisions of the Trust Deed and the other Transaction Documents, together with (if payable) VAT thereon as provided therein; and	0.00	0.00
(ii) any fees, costs, charges, Liabilities, expenses and all other amounts then due and payable to the Security Trustee, Receiver and any Appointer under the provisions of the Deed of Charge and the other Transaction Documents, together with (if payable) VAT thereon as provided therein;	e 0.00	0.00
b) second, in or towards satisfaction, pro rata and pari passu, according to the respective amounts thereof of:		
(i) any remuneration then due and payable to the Agent Bank, the Registrar and the Paying Agent and any costs, charges, Liabilities and expense then due and payable to them under the provisions of the Agency Agreement, together with (if payable) VAT thereon as provided therein;	s 0.00	0.00
(ii) any amounts then due and payable to the Cash Manager and any fees, costs, charges, Liabilities and expenses then due under the provisions the Cash Management Agreement, together with VAT (if payable) thereon as provided therein;	of 0.00	0.00
(iii) any amounts then due and payable to the Servicer and any fees (including the Base Fee), costs, charges, Liabilities and expenses then due under the provisions of the Servicing Agreement, inclusive of VAT (if payable) as provided therein;	0.00	0.00
(iv) any amounts then due and payable to the Back-Up Servicer Facilitator and any fees, costs, charges, Liabilities and expenses then due under the provisions of the Servicing Agreement, together with (if payable) VAT thereon as provided therein;	0.00	0.00
(v) any amounts then due and payable to the Corporate Services Provider and any fees, costs, charges, Liabilities and expenses then due and payable to the Corporate Services Provider under the provisions of the Corporate Services Agreement together with (if payable) VAT thereon as provided therein;	0.00	0.00
(vi) any amounts then due and payable to the Issuer Account Bank and any custodian and any fees, costs, charges, Liabilities and expenses then due and payable to the Issuer Account Bank under the provisions of the Bank Account Agreement and any Custody Agreement, together with (if payable) VAT thereon as provided therein;	0.00	0.00
(vii) any amounts then due and payable to the Collection Account Bank and any fees, costs, charges, Liabilities and expenses then due under the provisions of the Collection Account Agreement, together with (if applicable) VAT thereon as provided therein; and	0.00	0.00
(viii) if applicable, the fees, costs, liabilities and expenses of the securitisation repository or any other third-party website provider;	0.00	0.00





	Post-Enforcement Priority of Payments		
<i>,</i>	third, to pay in or towards satisfaction of any amounts due to the Swap Provider in respect of the Swap Agreement (including any termination payment due and payable by the Issuer to the extent it is not satisfied by any payments by the Issuer to the Swap Provider under the Swap Collateral Account Priority of Payments but excluding, if applicable, any related Hedge Subordinated Amounts);	0.00	0.00
	fourth, to pay, pro rata and pari passu, according to the respective outstanding amounts thereof interest and principal due and payable on the Class A1 Notes and the Class A2 Notes until the Principal Amount Outstanding on the Class A1 Notes and the Class A2 Notes has been reduced to zero;		
	Class A1 Notes Interest	0.00	0.00
	Class A2 Notes Interest	0.00	0.00
	Class A1 Notes Principal	0.00	0.00
	Class A2 Notes Principal	0.00	0.00
	fifth, to pay, pro rata and pari passu, according to the respective outstanding amounts thereof, interest and principal due and payable on the Class B Notes until the Principal Amount Outstanding on the Class B Notes has been reduced to zero;		
	Class B Notes Interest	0.00	0.00
	Class B Notes Principal	0.00	0.00
	sixth, to pay, pro rata and pari passu, according to the respective outstanding amounts thereof, interest and principal due and payable on the Class C Notes until the Principal Amount Outstanding on the Class C Notes has been reduced to zero;		
	Class C Notes Interest	0.00	0.00
	Class C Notes Principal	0.00	0.00
	seventh, to pay, pro rata and pari passu, according to the respective outstanding amounts thereof, interest and principal due and payable on the Class D Notes until the Principal Amount Outstanding on the Class D Notes has been reduced to zero;		
	Class D Notes Interest	0.00	0.00
	Class D Notes Principal	0.00	0.00
	eighth, to pay, pro rata and pari passu, according to the respective outstanding amounts thereof, interest and principal due and payable on the Class E Notes until the Principal Amount Outstanding on the Class E Notes has been reduced to zero;		
	Class D Notes Interest	0.00	0.00
	Class D Notes Principal	0.00	0.00
	ninth, to pay in accordance with the terms of the Swap Agreement to the Swap Provider in respect of any Hedge Subordinated Amounts (to the extent not satisfied by payment to the Swap Provider by the Issuer of any applicable amount under the Swap Collateral Account Priority of Payments);	0.00	0.00
	tenth, to pay, pro rata and pari passu, according to the respective outstanding amounts thereof, interest and principal due and payable on the Class X Notes until the Principal Amount Outstanding on the Class X Notes has been reduced to zero;		
	Class X Notes Interest	0.00	0.00
	Class X Notes Principal	0.00	0.00





			March 2024
	Post-Enforcement Priority of Payments		
(k)	eleventh, to pay, pro rata and pari passu, amounts due and payable to third parties (if any);	0.00	0.00
(I)	twelfth, to pay the Issuer Profit Amount and any corporation tax of the Issuer not otherwise able to be paid from amounts standing to the credit of the Issuer Profit Ledger; and	0.00	0.00
(m)	thirteenth, on any Interest Payment Date prior to (but excluding) the Optional Redemption Date to pay any excess amounts, pro rata and pari passu as RC1 Payments to the holders of the RC1 Residual Certificates and thereafter to pay any excess amounts, pro rata and pari passu, on such Interest Payment Date, as RC2 Payments to the holders of the RC2 Residual Certificates.		
	RC1 Payments	0.00	0.00
	RC2 Payments	0.00	0.00
	Total paid	0.00	0.00





Portfolio Analysis					
Current Balance	Current Balance	Current Balance (%)	Number of Accounts	Number of Accounts (%	
0 <=x< 75,000	11,674,967.07	6.56%	233	24.12%	
75,000 <=x< 100,000	10,386,898.05	5.84%	117	12.11%	
100,000 <=x< 125,000	10,613,087.29	5.97%	94	9.73%	
125,000 <=x< 150,000	9,043,054.33	5.08%	66	6.83%	
150,000 <=x< 175,000	10,059,780.00	5.65%	62	6.42%	
175,000 <=x< 200,000	8,396,566.96	4.72%	45	4.66%	
200,000 <=x< 225,000	12,128,749.56	6.82%	57	5.90%	
225,000 <=x< 250,000	11,461,048.20	6.44%	48	4.97%	
250,000 <=x< 275,000	6,535,727.89	3.67%	25	2.59%	
275,000 <=x< 300,000	10,063,422.64	5.66%	35	3.62%	
300,000 <=x< 325,000	11,124,985.89	6.25%	36	3.73%	
325,000 <=x< 350,000	8,388,468.25	4.72%	25	2.59%	
350,000 <=x< 375,000	7,237,833.22	4.07%	20	2.07%	
375,000 <=x	50,793,159.27	28.55%	103	10.66%	
Total	177,907,748.62	100.00%	966	100.00%	
Original Balance	Current Balance	Current Balance (%)	Number of Accounts	Number of Accounts (%	
0 <=x< 75,000	10,449,253.55	5.87%	206	21.33%	
75,000 <=x< 100,000	10,125,703.95	5.69%	120	12.42%	
100,000 <=x< 125,000	10,577,988.41	5.95%	99	10.25%	
125,000 <=x< 150,000	9,181,724.00	5.16%	70	7.25%	
150,000 <=x< 175,000	9,651,174.41	5.42%	62	6.42%	
175,000 <=x< 200,000	8,542,943.04	4.80%	47	4.87%	
200,000 <=x< 225,000	11,431,249.52	6.43%	55	5.69%	
225,000 <=x< 250,000	12,370,640.79	6.95%	54	5.59%	
250,000 <=x< 275,000	6,937,287.11	3.90%	29	3.00%	
275,000 <=x< 300,000	10,332,840.48	5.81%	37	3.83%	
300,000 <=x< 325,000	11,079,484.21	6.23%	36	3.73%	
325,000 <=x< 350,000	8,382,027.62	4.71%	25	2.59%	
350,000 <=x< 375,000	7,434,240.05	4.18%	21	2.17%	
375,000 <=x	51,411,191.48	28.90%	105	10.87%	
Total	177,907,748.62	100.00%	966	100.00%	





Monthly Investor Report

	Portfolio Analysis				
Original LTV	Current Balance	Current Balance (%)	Number of Accounts	Number of Accounts (%)	
0 <=x< 70%	38,105,071.44	21.42%	211	21.84%	
70% <=x< 75%	27,942,933.46	15.71%	134	13.87%	
75% <=x< 80%	89,291,256.79	50.19%	480	49.69%	
80% <=x< 85%	22,568,486.93	12.69%	141	14.60%	
85% <=x< 90%	0.00	0.00%	0	0.00%	
90% <=x< 95%	0.00	0.00%	0	0.00%	
95% <=x< 105%	0.00	0.00%	0	0.00%	
Total	177,907,748.62	100.00%	966	100.00%	
Current LTV	Current Balance	Current Balance (%)	Number of Accounts	Number of Accounts (%)	
0 <=x< 70%	46,510,075.23	26.14%	310	32.09%	
70% <=x< 75%	28,403,905.39	15.97%	126	13.04%	
75% <=x< 80%	81,707,186.25	45.93%	404	41.82%	
80% <=x< 85%	20,835,758.79	11.71%	124	12.84%	
85% <=x< 90%	450,822.96	0.25%	2	0.21%	
90% <=x< 95%	0.00	0.00%	0	0.00%	
95% <=x< 100%	0.00	0.00%	0	0.00%	
100% <=x< 105%	0.00	0.00%	0	0.00%	
105% <=x	0.00	0.00%	0	0.00%	
Total	177,907,748.62	100.00%	966	100.00%	
Origination Year	Current Balance	Current Balance (%)	Number of Accounts	Number of Accounts (%)	
<=2014	0.00	0.00%	0	0.00%	
2015	0.00	0.00%	0	0.00%	
2016	0.00	0.00%	0	0.00%	
2017	0.00	0.00%	0	0.00%	
2018	146,316,762.35	82.24%	719	74.43%	
2019	31,590,986.27	17.76%	247	25.57%	
Total	177,907,748.62	100.00%	966	100.00%	





Monthly Investor Report

	Portfolio Analysis				
Original Term (years)	Current Balance	Current Balance (%)	Number of Accounts	Number of Accounts (%)	
0 <=x< 15	8,139,073.32	4.57%	54	5.59%	
15 <=x< 17	9,986,585.08	5.61%	50	5.18%	
17 <=x< 19	2,860,197.15	1.61%	21	2.17%	
19 <=x< 21	28,011,344.50	15.74%	149	15.42%	
21 <=x< 23	854,019.31	0.48%	10	1.04%	
23 <=x< 25	4,029,816.32	2.27%	22	2.28%	
25 <=x< 27	99,172,035.75	55.74%	513	53.11%	
27 <=x< 29	1,367,369.10	0.77%	9	0.93%	
29 <=x	23,487,308.09	13.20%	138	14.29%	
Total	177,907,748.62	100.00%	966	100.00%	
Remaining Term (years)	Current Balance	Current Balance (%)	Number of Accounts	Number of Accounts (%)	
0 <=x< 5	3,306,416.68	1.86%	23	2.38%	
5 <=x< 8	3,099,656.67	1.74%	23	2.38%	
8 <=x< 11	11,629,779.47	6.54%	57	5.90%	
11 <=x< 14	3,546,882.59	1.99%	25	2.59%	
14 <=x< 17	28,138,586.11	15.82%	152	15.73%	
17 <=x< 20	87,640,165.16	49.26%	431	44.62%	
20 <=x< 23	16,959,088.99	9.53%	116	12.01%	
23 <=x< 26	9,295,926.52	5.23%	57	5.90%	
26 <=x	14,291,246.43	8.03%	82	8.49%	
Total	177,907,748.62	100.00%	966	100.00%	
Repayment Type	Current Balance	Current Balance (%)	Number of Accounts	Number of Accounts (%)	
Repayment	16,475,941.00	9.26%	161	16.67%	
Interest Only	161,431,807.62	90.74%	805	83.33%	
Part & Part	0.00	0.00%	0	0.00%	
Total	177,907,748.62	100.00%	966	100.00%	





	Portfolio Analysis				
Current Interest	Current Balance	Current Balance (%)	Number of Accounts	Number of Accounts (%)	
0.00% <=x< 2.50%	0.00	0.00%	0	0.00%	
2.50% <=x< 3.00%	0.00	0.00%	0	0.00%	
3.00% <=x< 3.25%	0.00	0.00%	0	0.00%	
3.25% <=x< 3.50%	6,553,035.65	3.68%	34	3.52%	
3.50% <=x< 3.75%	13,906,556.76	7.82%	93	9.63%	
3.75% <=x< 4.00%	6,202,576.16	3.49%	68	7.04%	
4.00% <=x< 4.25%	0.00	0.00%	0	0.00%	
4.25% <=x< 4.50%	0.00	0.00%	0	0.00%	
4.50% <=x< 4.75%	3,943,346.80	2.22%	15	1.55%	
4.75% <=x< 5.00%	0.00	0.00%	0	0.00%	
5.00% <=x	147,302,233.25	82.80%	756	78.26%	
Total	177,907,748.62	100.00%	966	100.00%	
Current Margin Over Releva	Current Balance	Current Balance (%)	Number of Accounts	Number of Accounts (%)	
0.00% <=x< 2.50%	0.00	0.00%	0	0.00%	
2.50% <=x< 3.00%	276,637.29	0.16%	3	0.31%	
3.00% <=x< 3.25%	0.00	0.00%	0	0.00%	
3.25% <=x< 3.50%	6,553,035.65	3.68%	34	3.52%	
3.50% <=x< 3.75%	13,906,556.76	7.82%	93	9.63%	
3.75% <=x< 4.00%	6,202,576.16	3.49%	68	7.04%	
4.00% <=x< 4.25%	0.00	0.00%	0	0.00%	
4.25% <=x< 4.50%	0.00	0.00%	0	0.00%	
4.50% <=x< 4.75%	5,528,131.06	3.11%	41	4.24%	
4.75% <=x< 5.00%	39,696,016.43	22.31%	230	23.81%	
5.00% <=x	105,744,795.27	59.44%	497	51.45%	
Total	177,907,748.62	100.00%	966	100.00%	
Interest Rate Index	Current Balance	Current Balance (%)	Number of Accounts	Number of Accounts (%)	
BBR	103,263,771.71	58.04%	467	48.34%	
SONIA	74,643,976.91	41.96%	499	51.66%	
Total	177,907,748.62	100.00%	966	100.00%	





Loan Purpose	Current Balance	Current Balance (%)	Number of Accounts	Number of Accounts (%)
Purchase	0.00	0.00%	0	0.00%
Re-Mortgage	103,054,484.12	57.93%	477	49.38%
Equity Release	0.00	0.00%	0	0.00%
nvestment Mortgage	74,853,264.50	42.07%	489	50.62%
Right to buy	0.00	0.00%	0	0.00%
Total	177,907,748.62	100.00%	966	100.00%
Buy-To-Let	Current Balance	Current Balance (%)	Number of Accounts	Number of Accounts (%)
Yes	177,907,748.62	100.00%	966	100.00%
No	0.00	0.00%	0	0.00%
Total	177,907,748.62	100.00%	966	100.00%
Arrears Multiple	Current Balance	Current Balance (%)	Number of Accounts	Number of Accounts (%)
x <=0	174,690,193.83	98.19%	953	98.65%
0 <x< 1<="" td=""><td>823,747.82</td><td>0.46%</td><td>3</td><td>0.31%</td></x<>	823,747.82	0.46%	3	0.31%
1 <=x< 2	882,742.98	0.50%	4	0.41%
2 <=x<3	888,121.06	0.50%	3	0.31%
3 <=x	622,942.93	0.35%	3	0.31%
Total	177,907,748.62	100.00%	966	100.00%
Self-Certified Product	Current Balance	Current Balance (%)	Number of Accounts	Number of Accounts (%)
Yes	0.00	0.00%	0	0.00%
No	177,907,748.62	100.00%	966	100.00%
No Data	0.00	0.00%	0	0.00%
Total	177,907,748.62	100.00%	966	100.00%
Valuation Type	Current Balance	Current Balance (%)	Number of Accounts	Number of Accounts (%)
Full, Internal and External Insr	177,907,748.62	100.00%	966	100.00%
Other	0.00	0.00%	0	0.00%
Total	177,907,748.62	100.00%	966	100.00%





	Portfolio Analysis				
Region	Current Balance	Current Balance (%)	Number of Accounts	Number of Accounts (%)	
East	13,533,606.69	7.61%	68	7.04%	
East Midlands	9,196,186.10	5.17%	76	7.87%	
London	74,758,177.11	42.02%	202	20.91%	
North East	4,403,260.55	2.48%	66	6.83%	
North West	11,186,629.44	6.29%	130	13.46%	
Scotland	0.00	0.00%	0	0.00%	
South East	22,884,660.80	12.86%	111	11.49%	
South West	13,894,665.47	7.81%	73	7.56%	
Wales	4,625,512.57	2.60%	42	4.35%	
West Midlands	16,710,045.08	9.39%	124	12.84%	
Yorkshire and the Humber	6,715,004.81	3.77%	74	7.66%	
Total	177,907,748.62	100.00%	966	100.00%	
Year Built	Current Balance	Current Balance (%)	Number of Accounts	Number of Accounts (%)	
x< 1900	14,344,643.16	8.06%	79	8.18%	
1900 <=x< 1920	57,771,350.59	32.47%	339	35.09%	
1920 <=x< 1940	31,448,995.82	17.68%	139	14.39%	
1940 <=x< 1960	10,777,740.19	6.06%	75	7.76%	
1960 <=x< 1980	20,651,294.84	11.61%	123	12.73%	
1980 <=x< 2000	13,206,425.57	7.42%	76	7.87%	
2000 <=x< 2002	2,060,706.81	1.16%	8	0.83%	
2002 <=x< 2004	2,213,085.63	1.24%	10	1.04%	
2004 <=x< 2006	2,666,768.74	1.50%	14	1.45%	
2006 <=x<=2013	22,766,737.27	12.80%	103	10.66%	
Total	177,907,748.62	100.00%	966	100.00%	
Seasoning (years)	Current Balance	Current Balance (%)	Number of Accounts	Number of Accounts (%)	
0 <=x< 5	26,858,079.87	15.10%	207	21.43%	
5 <=x< 6	150,996,028.78	84.87%	758	78.47%	
6 <=x< 7	53,639.97	0.03%	1	0.10%	
7 <=x	0.00	0.00%	0	0.00%	
Total	177,907,748.62	100.00%	966	100.00%	





Monthly Investor Report

March 2024

Portfolio Analysis				
Employment Type	Current Balance	Current Balance (%)	Number of Accounts	Number of Accounts (%)
Self Employed	100,339,057.32	56.40%	513	53.11%
Employed	70,847,486.04	39.82%	419	43.37%
Other	6,721,205.26	3.78%	34	3.52%
Total	177,907,748.62	100.00%	966	100.00%
First-time Buyer	Current Balance	Current Balance (%)	Number of Accounts	Number of Accounts (%)
Yes	3,172,085.06	1.78%	23	2.38%
No	174,735,663.56	98.22%	943	97.62%
Total	177,907,748.62	100.00%	966	100.00%
	Date		29/02/2024	
	Current Balance		177,907,748.62	
	Number of Accou	ints	966	
	Average Loan Balance		184,169.51	
	Maximum Loan Balance		963,993.33	
	Weighted Average Interest Rate		7.45%	
	Weighted Average Mortgage Margin		5.99%	
	Weighted Average	je Seasoning (yrs)	5.21	

Weighted Average Remaining Maturity (yrs)

Weighted Average Original LTV

Weighted Average Current LTV

Buy To Let

Interest Only

18.71

177,907,748.62

161,431,807.62

71.19%

71.20%





DISCLAIMER

U.S. Bank Global Corporate Trust Limited is a limited company registered in England and Wales having the registration number 05521133 and a registered address of 125 Old Broad Street, Fifth Floor, London, EC2N 1AR. U.S. Bank Global Corporate Trust Limited, Dublin Branch is registered in Ireland with the Companies Registration Office under Reg. No. 909340 with its registered office at Block F1, Cherrywood Business Park, Cherrywood, Dublin 18, Ireland D18 W2X7. U.S. Bank Global Corporate Trust Limited is a Trust Corporation and not a banking institution and is not authorised to carry on banking business in the United Kingdom, Ireland or any other jurisdiction.