

Report for Distribution dated Dec 16, 2024







Monthly Investor Report

December 2024
---------------

Analyst Eseobong Ekpo U.S. Bank Global Corporate Trust Address eseobong.ekpo@usbank.com +44 207 330 2118

I.S. Bank Global Corporate Trust Address 5th Floor 125 Old Broad Street London, EC2N 1AR

Distribution Date 16-Dec-24 U.S. Bank Global Corporate Trust Website <a href="https://pivot.usbank.com">https://pivot.usbank.com</a>

General Information	
Interest Payment Date:	16-Dec-24
Prior Interest Payment Date:	18-Nov-24
Next Interest Payment Date:	16-Jan-25
Distribution Count:	28
Closing Date:	4-Aug-22
Final Maturity Date:	16-May-59
Interest Determination Date:	9-Dec-24
Next Interest Determination Date:	9-Jan-25
Index:	Compounded Daily SONIA
Currency:	GBP (£)

Content	
Deal Summary	2
Deal Performance Summary - Last 4 IPD	3
Collateral Performance Graphs	4
Delinquencies Graphs	5
Deal Counterparties	6
Note Distribution Detail	7
Note Interest Reconciliation - Accrual	8
Note Interest Reconciliation - Deferred	9
Note Principal Reconciliation	10
Residual Certificates	11
Ratings Information	12
Cash Reconciliation	13
Other Required Information	14
Mortgage Principal Analysis	15
Principal Deficiency Ledger	16
Reserve Fund Ledger	17
Reserve Funds and Principal Allocation	18
Swap Transaction Details	19
Triggers	20-21
Portfolio Performance	22-23
Collateral Report	24-25
Prepayment Rate (CPR)	26
Priority of Payments	27-33
Portfolio Analysis	34-42





Monthly Investor Report

December 2024

	Deal Summary									
Notes	Original Principal Balance	Credit Enhancement on Closing		RS Initial ings	Outstanding Principal Balance	Pool Factor	Current Credit Enhancement		RS Current	: Fitch/DBRS Watch
Class A1 Notes	589,732,000.00	15.50%	AAA	AAA	39,338,697.92	0.066706	26.21%	AAA	AAA	
Class A2 Notes	518,446,000.00	15.50%	AAA	AAA	518,446,000.00	1.000000	26.21%	AAA	AAA	
Class Z Notes	187,936,000.00	1.00%	NR	NR	187,936,000.00	1.000000	1.01%	NR	NR	
Class X Notes	12,961,000.00	0.00%	NR	NR	0.00	0.000000	0.00%	NR	NR	

Total 1,309,075,000.00 745,720,697.92





Monthly Investor Report

	Dea				
	Cut off	IPD 25	IPD 26	IPD 27	IPD 28
Delinquencies					
1-2 Months in Arrears		2.27%	1.72%	1.96%	2.02%
2-3 Months in Arrears		0.48%	0.45%	0.62%	0.72%
3-4 Months in Arrears		0.31%	0.21%	0.40%	0.30%
4+ Months in Arrears		1.20%	1.17%	0.95%	1.03%
Excess Spread					
Amount during Period		830,151.87	907,462.38	823,038.42	957,031.39
Percentage of Pool (Annualised)		1.32%	1.45%	1.32%	1.54%
Constant Prepayment Rate (CPR)					
Period		7.76%	7.34%	5.30%	4.93%
Since Cut off		22.74%	22.22%	21.58%	21.01%
Principal Payment Rate (PPR)					
Total Principal Payments in Period		3,330,001.11	5,198,116.03	1,973,497.40	2,550,586.94
Principal Cut off Balance	1,295,980,865.99	755,309,764.28	750,111,648.25	748,138,150.85	745,587,563.91
Percentage of Cut off Balance (%)		0.44%	0.69%	0.26%	0.34%
Payment Rate					
Percentage of Interest Due (%)		100.00%	100.00%	100.00%	100.00%
Cumulative Losses					
Percentage of Initial Principal Balance (%)		0.00%	0.00%	0.00%	0.00%

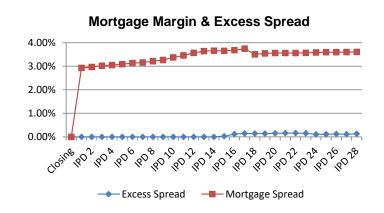


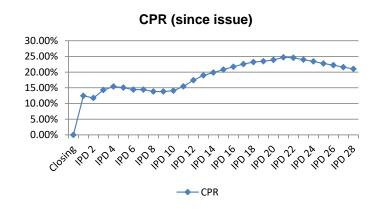


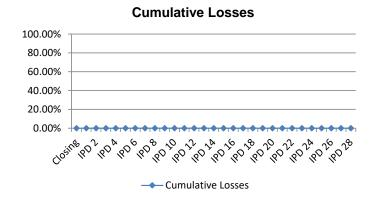
Monthly Investor Report

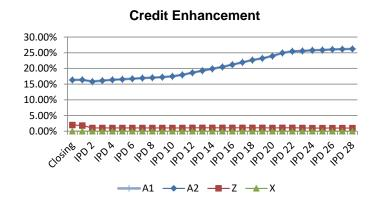
December 2024

#### **Collateral Performance Graphs**











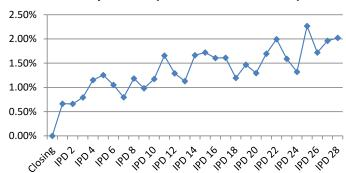


Monthly Investor Report

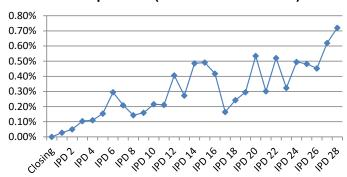
December 2024

#### **Delinquencies Graphs**

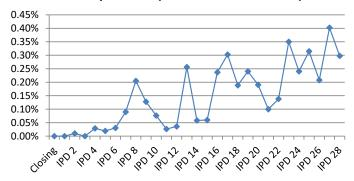
#### **Delinquencies (1-2 Months in Arrears)**



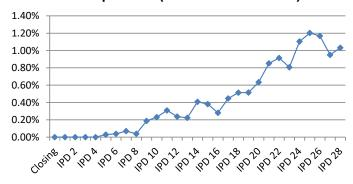
#### **Delinquencies (2-3 Months in Arrears)**



### **Delinquencies (3-4 Months in Arrears)**



### **Delinquencies (4+ Months in Arrears)**







Monthly Investor Report

December 2024

			DBRS			Fitch		
Role	Counterparty	Long- Term	Short- Term	Rating Trigger	Long- Term	Short- Term	Rating Trigger	comments
Issuer	Canterbury Finance No.5 PLC							
Holdings	Canterbury Finance Holdings No.5 Limited							
Servicer	OneSavings Bank PLC							
Seller	OneSavings Bank PLC							
Cash Manager	U.S. Bank Global Corporate Trust Limited							
Swap Provider	Banco Santander, S.A.	A(High)	R-1(Middle)	) A	A-	F2	A/F1	
Issuer Account Bank	U.S. Bank Europe DAC United Kingdom Branch			Α	A+	F1	A/F1	
Security Trustee	U.S. Bank Trustees Limited							
Note Trustee	U.S. Bank Trustees Limited							
Principal Paying Agent	U.S. Bank Europe DAC United Kingdom Branch							
Agent Bank	U.S. Bank Europe DAC United Kingdom Branch							
Registrar	U.S. Bank Europe DAC United Kingdom Branch							
Corporate Services Provider	CSC Capital Markets UK Limited							
Back-up Servicer Facilitator	CSC Capital Markets UK Limited							
Share Trustee	CSC Corporate Services (UK) Limited							
Arranger	Merrill Lynch International							

Pursuant to the Subscription Agreement, OSB, (in its capacity as originator for the purposes of (i) the UK Securitisation Regulation and (ii) under the Transaction Documents in connection with the EU Securitisation Regulation) will undertake to the Lead Manager and the Arranger that it will (i) retain on an ongoing basis the Retained Interest in accordance with (i) the UK Retention Requirement and (ii) the EU Retention Requirement (subject to the Retained Interest), (ii) comply with the disclosure obligations under Article 7(I)(e)(iii) of the UK Securitisation Regulation by confirming the risk retention of the Seller as contemplated by Articles 6(1) and 6.3(a) of the UK Securitisation Regulation, (iii) not sell, hedge or otherwise mitigate (and shall procure that none of its affiliates shall sell, hedge or otherwise mitigate) the credit risk under or associated with the Retained Interest except to the extent permitted under the UK Securitisation Regulation or as would be permitted as determined in accordance with Article 6 of the EU Securitisation Regulation and (iv) not change the manner or form in which it holds the Retained Interest. As at the Closing Date, such retention requirement will be satisfied by OSB retaining no less than 5 per cent. of the nominal value of each Class of Notes sold to investors in accordance with Article 6(3)(a) of the EU Securitisation Regulation and Article 6(3)(a) of the UK Securitisation Regulation. Any change to the manner in which such interest is held will be notified to the Noteholders.





Monthly Investor Report

Note Distribution Detail								
Notes	ISIN / Common Code	Original Principal Balance	No. Of Notes	Beginning Principal Balance	Total Principal Distribution	Ending Principal Balance	Total Interest Distribution	Note Placement
Class A1 Notes	XS2497072285 / 249707228	589,732,000.00	5,897	41,889,284.86	2,550,586.94	39,338,697.92	193,059.33	Public
Class A2 Notes	XS2497073176 / 249707317	518,446,000.00	5,184	518,446,000.00	0.00	518,446,000.00	2,429,185.12	Public
Class Z Notes	XS2497073333 / 249707333	187,936,000.00	1,879	187,936,000.00	0.00	187,936,000.00	0.00	Public
Class X Notes	XS2497073507 / 249707350	12,961,000.00	130	0.00	0.00	0.00	0.00	Public
Total		1,309,075,000.00	13,091	748,271,284.86	2,550,586.94	745,720,697.92	2,622,244.45	





Monthly Investor Report

December 2024

#### **Note Interest Reconciliation - Accrual**

Notes	ISIN / Common Code	Method	Days	Beginning Principal Balance	Rate of Interest	Total Interest Accrued	Other Interest	Total Interest Distribution
Class A1 Notes	XS2497072285 / 249707228	Actual/365 (Fixed)	28	41,889,284.86	6.00790%	193,059.33	0.00	193,059.33
Class A2 Notes	XS2497073176 / 249707317	Actual/365 (Fixed)	28	518,446,000.00	6.10790%	2,429,185.12	0.00	2,429,185.12
Class Z Notes	XS2497073333 / 249707333	Actual/365 (Fixed)	28	187,936,000.00	0.00000%	0.00	0.00	0.00
Class X Notes	XS2497073507 / 249707350	Actual/365 (Fixed)	28	0.00	9.70790%	0.00	0.00	0.00

Total 748,271,284.86 2,622,244.45 0.00 2,622,244.45





Monthly Investor Report

December 2024

### Note Interest Reconciliation - Deferred

Notes	ISIN / Common Code	Beginning Deferred Interest	Interest Accrued on Deferred Interest	Current Period Deferred Interest	Deferred Interest Payments	Ending Deferred Interest
Class A1 Notes	XS2497072285 / 249707228	0.00	0.00	0.00	0.00	0.00
Class A2 Notes	XS2497073176 / 249707317	0.00	0.00	0.00	0.00	0.00
Class Z Notes	XS2497073333 / 249707333	0.00	0.00	0.00	0.00	0.00
Class X Notes	XS2497073507 / 249707350	0.00	0.00	0.00	0.00	0.00
Total		0.00	0.00	0.00	0.00	0.00





Monthly Investor Report

	Note Principal Reconciliation								
Notes	Beginning Principal Balance	Total Principal Distribution	Ending Principal Balance	Credit S Original (1)	Support Current (2)				
Class A1 Notes	41,889,284.86	2,550,586.94	39,338,697.92	15.50%	26.21%				
Class A2 Notes	518,446,000.00	0.00	518,446,000.00	15.50%	26.21%				
Class Z Notes	187,936,000.00	0.00	187,936,000.00	1.00%	1.01%				
Class X Notes	0.00	0.00	0.00	0.00%	0.00%				
Total	748,271,284.86	2,550,586.94	745,720,697.92						

<sup>(1)</sup> Determined as follows: Original Principal Balance of all subordinate classes plus General Reserve Fund/Total Original Principal Balance

<sup>(2)</sup> Determined as follows: Ending Principal Balance of all subordinate classes plus General Reserve Fund/Total Ending Principal Balance





12/12/2024 18:25

# **Canterbury Finance No.5 PLC**

Monthly Investor Report

December 2024

### **Residual Certificates**

Notes	ISIN / Common Code	Total Amount Distribution
RC1 Residual Certificates	XS2497074653 / 249707465	957,031.39
RC2 Residual Certificates	XS2497074901 / 249707490	0.00
ERC Certificates	XS2497074497 / 249707449	20,802.34
Total		977,833.73





Monthly Investor Report

December 2024

	Ratings Information									
Notes	ISIN / Common Code	Original Rati Fitch	ings DBRS	Ratings Change Fitch	/ Change Date <sup>1</sup> DBRS					
Class A1 Notes	XS2497072285 / 249707228	AAA	AAA							
Class A2 Notes	XS2497073176 / 249707317	AAA	AAA							
Class Z Notes	XS2497073333 / 249707333	NR	NR							
Class X Notes	XS2497073507 / 249707350	NR	NR							

Page 12 of 42 12/12/2024 18:25

<sup>&</sup>lt;sup>1</sup> Changed ratings provided on this report are based on information provided by the applicable rating agency via electronic transmission. It shall be understood that this transmission will generally have been provided to U.S. Bank Trustees Limited within 30 days of the payment date listed on this statement. Because ratings may have changed during the 30 day window, or may not be being provided by the rating agency in an electronic format and therefore not being updated on this report, U.S. Bank Trustees Limited recommends that investors obtain current rating information directly from the rating agency.





Monthly Investor Report

December 2024

Available Collections		Distributions	
Available Revenue Receipts		Amounts Distributed by the Issuer	
(a) Revenue Receipts (excluding ERC Income)	2,354,798.60	(see Other Required Information page for further detail)	
ERC Income	0.00	Amounts Distributed by the Issuer	1,490,722.83
(b) Interest accrued on the Issuer Accounts	44,468.39		
(c) Swap Amounts	2,671,899.05		
(d) On the Final Redemption Date only, the General Reserve Fund	0.00	Distributions to Noteholders	
(e) General Reserve Fund Excess Amount	19,734.97	Interest Distribution	2,622,244.45
(f) Reconciliation Amounts	0.00	Principal Distribution	2,550,586.94
(g) Deposit Account	0.00	Distributions to Noteholders	5,172,831.39
(h) Optional Purchase Price	0.00		
(i) Other net income of the Issuer	0.00	Other Distributions	
(j) Item (e) of the Pre-Enforcement Redemption PoP	0.00	Issuer Profit Amount	100.00
less:		Credit to the PDL	0.00
(k) Payment of certain monies which belong to third parties	0.00	Credit to General Reserve Fund Ledger	0.00
(I) Tax payments	0.00	Surplus to credit to the Deposit Account	0.0
(m) Third Party Amounts	0.00	Residual Certificates	957.031.3
(n) Early Repayment Charges	20,802.34	Principal Addition Amounts	0.00
Available Revenue Receipts	5,070,098.67	Surplus applied as Available Revenue Funds	0.00
·		Other Distributions	957,131.3
Available Redemption Receipts			•
(a) Redemption Receipts	2,550,586.94		
(b) Principal Deficiency Ledger	0.00		
(c) Enhanced Amortisation Amounts	0.00		
(d) Reconciliation Amounts	0.00		
(e) The amount paid into the Deposit Account on the Closing Date	0.00		
Available Redemption Receipts	2,550,586.94		
General Reserve Fund Liquidity Release Amount	0.00		
Fotal Available Collections	7,620,685.61	Total Distributions	7,620,685.6

U S Bank Global Corporate Trust http://pivot.usbank.com/

Page 13 of 42





Monthly Investor Report

		50001
	Other Required Information	
	other required information	•
Amounts Distril	outed by the Issuer	
Note Trustee	0.00	
Security Trustee	0.00	
Agent Bank	0.00	
Registrar	0.00	
Paying Agent	0.00	
Cash Manager	0.00	
Servicer	122,962.96	
Back-Up Servicer Facilitator	0.00	
Corporate Services Provider	0.00	
Issuer Account Bank	0.00	
Securitisation Repository	0.00	
Third Parties	0.00	
Transfer Costs	0.00	
Swap Counterparty	1,367,759.87	
Amounts Di	stributed by the Issuer 1,490,722.83	
Revenue Receipts		
Total interest receipts	2,321,176.59	
Total fees	550.00	
Total expenses	12,269.67	
Total ERC	20,802.34	
Total Revenue Recoveries	0.00	
	2,354,798.60	





Monthly Investor Report

December 2024

	Mortgage Principal Analysis	
	Current Period	Since Issue
Opening mortgage principal balance - close		1,295,980,865.99
Opening mortgage principal balance - current	748,138,150.85	
Total opening mortgage principal balance	748,138,150.85	1,295,980,865.99
Unscheduled payments (Redemptions)	2,468,656.06	547,126,717.68
Scheduled payments	81,930.88	3,266,584.40
Principal Losses	0.00	0.00
Principal Recoveries	0.00	0.00
Closing mortgage principal balance	745,587,563.91	745,587,563.91

Page 15 of 42





Monthly Investor Report

December 2024

### Principal Deficiency Ledger

#### **Current Period Principal Deficiency**

	Beginning PDL Balance	Deficiency Allocation	PDL Repayment	Ending PDL Balance
Class Z Notes PDL	0.00	0.00	0.00	0.00
Class A2 Notes PDL	0.00	0.00	0.00	0.00
Class A1 Notes PDL	0.00	0.00	0.00	0.00
Total	0.00	0.00	0.00	0.00





Monthly Investor Report

F	Reserve Fund Ledger		
		Credits	Debits
Issuer Profit Ledger			
Original Issuer Profit Ledger Amount	0.00		
Issuer Profit Ledger Amount as at Close / Previous IPD	2,700.00		
Issuer Profit Ledger Required Amount per Current IPD	100.00		
Top ups on IPD		100.00	
Drawings			0.00
Closing Balance	2,800.00		
General Reserve Fund			
Original General Reserve Fund Amount	12,961,140.00		
General Reserve Fund Amount as at Close / Previous IPD	7,502,447.82		
General Reserve Fund Required Amount per Current IPD	7,482,712.85		
Top ups on IPD		0.00	
Drawings			19,734.97
Closing Balance	7,482,712.85		
Deposit Account			
Original Deposit Account Amount	0.00		
Deposit Account Amount as at Close / Previous IPD	0.00		
Top ups on IPD		0.00	
Drawings			0.00
Closing Balance	0.00		





Monthly Investor Report

December 2024

#### **Reserve Funds and Principal Allocation**

#### **General Reserve Fund**

(a) on any Interest Payment Date up to (but excluding) the Final Redemption Date:

(i) if a General Reserve Fund Amortising Trigger Event has not occurred prior to the Calculation Date immediately preceding such Interest Payment Date, an amount equal to 1.0 per cent. of the then aggregate current Principal Amount Outstanding of the Class A Notes to the Class Z Notes on that Interest Payment Date before the application of the Pre-Enforcement Redemption Priority of Payments; and

7,482,712.85

(ii) if a General Reserve Fund Amortising Trigger Event has occurred prior to the Calculation Date immediately preceding the Interest Payment Date, an amount equal to 1.0 per cent. of the then aggregate current Principal Amount Outstanding of the Class A Notes to the Class Z Notes on the Interest Payment immediately preceding the occurrence of a General Reserve Fund Amortising Trigger Event occurring; and

0.00

(b) on each Interest Payment Date on and following the Final Redemption Date, zero;

0.00

#### **Principal Addition Amount**

Available Revenue Receipts & Liquidity Release Amount 5,050,363.70 Amounts due on the Revenue Waterfall from item [(a)] to [(f)] and [(g)] 4,113,067.28 Senior Expenses Deficit 0.00

**Principal Addition Amount** 

0.00

Page 18 of 42 12/12/2024 18:25





Monthly Investor Report

December 2024

#### **Swap Transaction Details**

**Fixed Rate Issuer to Swap Counterparty** 

Period Start Date (included)18-Nov-24Period End date (excluded)16-Dec-24Day Count Fraction0.077

Fixed Rate 2.41000%

Swap Notional Amount 739,822,693.00

Total Swap Payment by Issuer to Swap Counterparty 1,367,759.87

Floating Rate Swap Counterparty to Issuer

Period Start Date (included)18-Nov-24Period End date (excluded)16-Dec-24Day Count Fraction0.077

Floating Rate 4.70790%

Swap Notional Amount 739,822,693.00

Total Swap Payment by Swap Counterparty to Issuer 2,671,899.05

Net Payment Due (Issuer/Swap Counterparty) -1,304,139.18





Monthly Investor Report

December 2024

#### **Triggers Event of Default** Breach (Y/N) (a) subject to Condition 17 (Subordination by Deferral), if default is made in the payment of any principal or interest due in respect of the Notes and the default continues for: No (i) a period of five Business Days in the case of principal, or (ii) three Business Days in the case of interest; or (b) if the Issuer fails to perform or observe any of its other obligations under these Conditions or any Transaction Document to which it is a party and the failure continues for No a period of 15 days (or such longer period as the Note Trustee may permit) (except that in any case where the Note Trustee considers the failure to be incapable of remedy, then no continuation or notice as is aforementioned will be required) following the service by the Note Trustee on the Issuer of notice requiring the same to be remedied; or (c) if any representation or warranty made by the Issuer under any Transaction Document is incorrect when made and the matters giving rise to such misrepresentation are Nο not remedied within a period of 15 days (or such longer period as the Note Trustee may permit) (except that in any case where the Note Trustee considers the matters giving rise to such misrepresentation to be incapable of remedy, then no continuation or notice as is hereinafter mentioned will be required) following the service by the Note Trustee on the Issuer of notice requiring the same to be remedied; or (d) if any order is made by any competent court or any resolution is passed for the winding up or dissolution of the Issuer, save for the purposes of reorganisation on terms No approved in writing by the Note Trustee or by Extraordinary Resolution of the Noteholders; or (e) if (i) the Issuer ceases or threatens to cease to carry on the whole or a substantial part of its business, save for the purposes of reorganisation on terms approved in No writing by the Note Trustee or by Extraordinary Resolution of the Noteholders, or (ii) the Issuer stops or threatens to stop payment of, or is unable to, or admits inability to, pay its debts (or any class of its debts) as they fall due or the value of its assets falls to less than the amount of its liabilities (taking into account its contingent and prospective liabilities) or (iii) the Issuer is deemed unable to pay its debts pursuant to or for the purposes of any applicable law or is adjudicated or found bankrupt or insolvent; or if proceedings are initiated against the Issuer under any applicable liquidation, insolvency, composition, reorganisation or other similar laws or an application is made (or No documents filed with a court) for the appointment of an administrative or other receiver, manager, administrator or other similar official, or an administrative or other receiver, manager, administrator or other similar official is appointed, in relation to the Issuer or, as the case may be, in relation to the whole or any part of the undertaking or assets of the Issuer, and in any such case (other than the appointment of an administrator or an administrative receiver appointed following presentation of a petition for an administration order), unless initiated by the Issuer, is not discharged within 30 days; or

Page 20 of 42 12/12/2024 18:25





Monthly Investor Report

December 2024

#### **Triggers**

(g) if the Issuer (or its directors or shareholders) initiates or consents to judicial proceedings relating to itself under any applicable liquidation, insolvency, composition, reorganisation or other similar laws or makes a conveyance or assignment for the benefit of, or enters into any composition or other arrangement with, its creditors generally (or any class of its creditors) or takes steps with a view to obtaining a moratorium in respect of any of its indebtedness or any meeting is convened to consider a proposal for an arrangement or composition with its creditors generally (or any class of its creditors).

No

#### Mandatory Redemption of the Notes

8.3 (a) Optional Purchase Price received No 8.3 (b) Ten Per cent clean up call No

**Current Trigger** 745,587,563.91 129,611,400.00

8.4 Taxation or Other Reasons

U S Bank Global Corporate Trust http://pivot.usbank.com/

Page 21 of 42 12/12/2024 18:25





Monthly Investor Report

			Portfolio Perfo	rmance				
As at: 30/11/2024		This P	oriod			Last P	oriod	
	No.	Balance	Arrears	%	No.	Balance	Arrears	%
Total				·				-
No. of Loans Paying => Monthly CMS	2,959	726,786,587.17	129,054.43	97.48%	2,982	732,045,224.88	152,618.02	97.85%
No. of Loans Paying => 75% Monthly CMS	2	237,971.69	2,829.10	0.03%	1	121,791.48	0.61	0.02%
No. of Loans Paying < 75% Monthly CMS	4	1,875,373.62	23,583.13	0.25%	6	1,976,980.98	51,268.48	0.26%
No. of Loans That Made No Payment	62	16,687,631.43	337,372.07	2.24%	55	13,994,153.51	264,292.04	1.87%
Total	3,027	745,587,563.91	492,838.73	100.00%	3,044	748,138,150.85	468,179.15	100.009
% Original Principal Balance				56.08%				56.49%
% Outstanding Principal Balance				97.48%				97.85%
1 to 2 Months								
No. of Loans Paying => Monthly CMS	27	8,856,754.36	30,730.39	1.19%	25	8,853,622.22	36,222.24	1.18%
No. of Loans Paying => 75% Monthly CMS	0	0.00	0.00	0.00%	0	0.00	0.00	0.00%
No. of Loans Paying < 75% Monthly CMS	0	0.00	0.00	0.00%	1	129,855.18	2,019.46	0.02%
No. of Loans That Made No Payment	22	6,231,986.70	23,477.01	0.84%	24	5,702,425.26	21,687.41	0.76%
Total .	49	15,088,741.06	54,207.40	2.02%	50	14,685,902.66	59,929.11	1.96%
% Original Principal Balance				1.16%				1.13%
% Outstanding Principal Balance				2.02%				1.96%
2 to 3 Months								
No. of Loans Paying => Monthly CMS	5	2,182,981.08	15,863.24	0.29%	7	2,589,260.55	20,566.49	0.35%
No. of Loans Paying => 75% Monthly CMS	1	56,423.88	1,793.60	0.01%	0	0.00	0.00	0.00%
No. of Loans Paying < 75% Monthly CMS	1	1,379,703.50	10,115.20	0.19%	1	368,952.36	2,405.60	0.05%
No. of Loans That Made No Payment	9	1,750,877.48	13,877.68	0.23%	6	1,680,056.97	13,580.91	0.22%
- Fotal	16	5,369,985.94	41,649.72	0.72%	14	4,638,269.88	36,553.00	0.62%
% Original Principal Balance				0.41%				0.36%
% Outstanding Principal Balance				0.72%				0.62%





Monthly Investor Report

December 2024

			Portfolio Perfor	mance				
As at: 30/11/2024		This P	Period			Last F	Period	
	No.	Balance	Arrears	%	No.	Balance	Arrears	%
3 to 4 Months								
No. of Loans Paying => Monthly CMS	6	1,470,751.04	22,326.83	0.20%	5	1,380,718.27	23,379.43	0.18%
No. of Loans Paying => 75% Monthly CMS	0	0.00	0.00	0.00%	0	0.00	0.00	0.00%
No. of Loans Paying < 75% Monthly CMS	0	0.00	0.00	0.00%	0	0.00	0.00	0.00%
No. of Loans That Made No Payment	3	750,108.04	7,148.88	0.10%	5	1,628,650.68	19,449.55	0.22%
Total	9	2,220,859.08	29,475.71	0.30%	10	3,009,368.95	42,828.98	0.40%
% Original Principal Balance				0.17%				0.23%
% Outstanding Principal Balance				0.30%				0.40%
4+ Months								
No. of Loans Paying => Monthly CMS	9	1,891,772.28	53,491.18	0.25%	9	1,888,327.60	61,903.40	0.25%
No. of Loans Paying => 75% Monthly CMS	0	0.00	0.00	0.00%	0	0.00	0.00	0.00%
No. of Loans Paying < 75% Monthly CMS	2	249,271.91	12,889.46	0.03%	4	1,478,173.44	46,843.42	0.20%
No. of Loans That Made No Payment	21	5,550,802.01	291,098.84	0.74%	16	3,737,216.39	207,113.33	0.50%
Total	32	7,691,846.20	357,479.48	1.03%	29	7,103,717.43	315,860.15	0.95%
% Original Principal Balance				0.59%				0.55%
% Outstanding Principal Balance				1.03%				0.95%

NB: The Administrator does not report Days in Arrears but Month in Arrears as referred to by the deal documentation





Monthly Investor Report

December 2024

#### **Collateral Report**

As at: 30/11/2024

	At Close	This Period	Last Period
Original Principal Balance as at close	1,295,980,865.99		
Total Original Number of Loans	5,914		
Outstanding Principal Balance as at prior month end		745,587,563.91	748,138,150.85
Total Current Number of Loans		3,027	3,044
Total number of performing loans		2,921	2,941
Total value of performing loans		715,216,131.63	718,700,891.93
Total number of 3+ months		41	39
Total value of 3+ months		9,912,705.28	10,113,086.38
Percentage 3+ months on Original Balance		0.76%	0.78%
Percentage 3+ months on Outstanding Balance		1.33%	1.35%
Total Value of Arrears Cases		30,371,432.28	29,437,258.92
Total Number of Arrears Cases		106	103
% Original Principal Balance		2.34%	2.27%
% Outstanding Principal Balance		4.07%	3.93%





Monthly Investor Report

	Collateral Report			
1/2024				
	This Period	Last Period		
REPOSSESSIONS				
Number of Repossessions this Period	0	0		
Repossessions Cured	0	0		
Total Number of Properties Unsold	0	0		
Principal Balance Unsold	0.00	0.00		
Principal Balance Cured	0.00	0.00		
% Original Principal Balance	0.00%	0.00%		
%Outstanding Principal Balance	0.00%	0.00%		
SALES OF REPOSSESSIONS	Current Balance		Current Balance	
Total Number of Repossessions Sold since close	0		0	
Total Value of Property Sold	0.00		0.00	
Value of Properties Repossessed this period	0.00		0.00	
Cumulative Value of Properties Repossessed since close	0.00		0.00	
Number of Properties sold this period	0		0	
Value of Properties sold this period	0.00		0.00	
Cumulative Loss on Sale	0.00		0.00	
Cumulative Loss on Sale % of Original Principal Balance	0.00%		0.00%	
Cumulative Redemption Shortfalls incurred	0.00		0.00	
Period Losses	0.00		0.00	





Monthly Investor Report

Prepayment Rate (CPR)			
<u>-</u>	This Period	Last Period	
Average Constant Prepayment Rate (CPR) Since Issue with Calculation			
Average CPR speed is the amount expressed as an annualised percentage of principal prepaid in excess of scheduled repayments. The average CPR speed is calculated by first dividing the Current Residential Mortgage Loan Principal Balance (i.e. the actual balance) by the Scheduled Residential Mortgage Loan Principal Balance assuming no prepayments have been made (i.e. only scheduled repayments have been made). The quotient is then raised to a power whereby the exponent is the quantity twelve divided by the number of months since issue. Subtract this result from one then multiply it by one hundred (100) to determine the Average CPR speed.	21.01%	21.58%	
The calculation is expressed as follows: $ CPR_{Avg} = 100 \times \left[ 1 - \left( \frac{Current\ Residential\ Mortgage\ Loan\ Principal\ Balance}{Scheduled\ Residential\ Mortgage\ Loan\ Principal\ Balance}} \right)^{\frac{12}{months\ since}} \right) \right] $			
3 Month Periodical Constant Prepayment Rate (CPR) with Calculation (Annualised)			
Annualised Periodical CPR speed is the amount expressed as a periodical percentage of principal prepaid in excess of scheduled repayments. The Periodical CPR speed is calculated by first dividing the Current Residential Mortgage Loan Principal Balance (i.e. the actual balance) by the Scheduled Residential Mortgage Loan Principal Balance in the period assuming no prepayments have been made (i.e. only scheduled repayments have been made). This quotient is then raised to a power whereby the exponent is the quantity twelve divided by the number of months in the period. Subtract this result from the one then multiply it by one hundred (100) to determined the Periodical CPR speed.	4.93%	5.30%	
The calculation is expressed as follows: Periodical CPR = $100 \times \left[1 - \left(\frac{Current\ Residential\ Mortgage\ Loan\ Principal\ Balance}{Scheduled\ Residential\ Mortgage\ Loan\ Principal\ Balance}\right)^{\frac{12}{months\ in\ per}}\right]$	$\overline{lod}$		
12 Month Periodical Constant Prepayment Rate (CPR) with Calculation (Annualised)			
Annualised Periodical CPR speed is the amount expressed as a periodical percentage of principal prepaid in excess of scheduled repayments. The Periodical CPR speed is calculated by first dividing the Current Residential Mortgage Loan Principal Balance (i.e. the actual balance) by the Scheduled Residential Mortgage Loan Principal Balance in the period assuming no prepayments have been made (i.e. only scheduled repayments have been made). This quotient is then raised to a power whereby the exponent is the quantity twelve divided by the number of months in the period. Subtract this result from the one then multiply it by one hundred (100) to determined the Periodical CPR speed.	20.05%	22.52%	
The calculation is expressed as follows: Periodical CPR = $100 \times \left[1 - \left(\frac{Current\ Residential\ Mortgage\ Loan\ Principal\ Balance}{Scheduled\ Residential\ Mortgage\ Loan\ Principal\ Balance}\right)^{\frac{12}{months\ in\ periodical}}\right]$	$\overline{a}$		





Monthly Investor Report

December 2024

ilable Revenue Receipts		This IPD 5,070,098.67	Last IPD 5,781,776.48
a) first, in or towards satisfaction pro rata ar	d pari passu according to the respective amounts thereof of:		
	expenses and all other amounts then due to the Note Trustee and any Appointee under the provisions of ion Documents together with (if payable) VAT thereon as provided therein; and	0.00	0.00
	expenses and all other amounts then due to the Security Trustee and any Appointee under the the other Transaction Documents together with (if payable) VAT thereon as provided therein;	0.00	0.00
(b) second, in or towards satisfaction pro rate	a and pari passu according to the respective amounts thereof (in each case without double counting) of:		
	able to the Agent Bank, the Registrar and the Paying Agent and any fees, costs, charges, Liabilities and provisions of the Agency Agreement, together with (if payable) VAT thereon as provided therein;		
Agent Bank		0.00	0.00
Registrar		0.00	0.00
Paying Agent		0.00	0.00
	to the Cash Manager and any fees, costs, charges, Liabilities and expenses then due under the greement, together with VAT (if payable) thereon as provided therein;	0.00	0.00
	e to the Servicer and any fees (including the Servicer Fee), costs, charges, Liabilities and expenses then ing Agreement, together with VAT (if payable) thereon as provided therein;	122,962.96	127,514.12
	e to the Back-Up Servicer Facilitator and any fees, costs, charges, Liabilities and expenses then due agreement, together with (if payable) VAT thereon as provided therein;	0.00	0.00
	to the Corporate Services Provider and any fees, costs, charges, Liabilities and expenses then due Services Agreement, together with (if payable) VAT thereon as provided therein;	0.00	0.00
	e to the Issuer Account Bank and any fees, costs, charges, Liabilities and expenses then due under the ment, together with (if applicable) VAT thereon as provided therein; and	0.00	0.00
(vii) if applicable, the fees, costs, liabili	ties and expenses of the securitisation repository or any other third-party website provider;	0.00	0.00

Page 27 of 42 12/12/2024 18:25





Monthly Investor Report

December 2024

(i) any amounts due and payable by the Issuer to third parties and incurred without breach by the Issuer of the Transaction Documents to which it is a party (and for which payment has not been provided for elsewhere) and any amounts required to pay or discharge any liability of the Issuer for corporation tax of the Issuer (but only to the extent not capable of being satisfied out of amounts retained by the Issuer under item (e)	0.00	0.00
below); and		0.00
(ii) any Transfer Costs which the Servicer has failed to pay pursuant to Clause 18.3 of the Servicing Agreement;	0.00	0.00
ourth, to provide for amounts due on the relevant Swap Payment Date, to pay, in or towards satisfaction of any amounts due to the Swap Provider in respect of the Swap Agreement (including any termination payment due and payable by the Issuer to the extent it is not satisfied by the payment by the Issuer to the Swap Provider of any Replacement Swap Premium or from the Swap Collateral Account Priority of Payments but excluding, if pplicable, any related Hedge Subordinated Amounts);	1,367,759.87	1,616,988.76
fth, to pay the Issuer an amount equal to £100 to be retained by the Issuer as profit in respect of the business of the Issuer (the "Issuer Profit amount");	100.00	100.00
ixth, to provide for amounts due on the relevant Interest Payment Date, to pay, pro rata and pari passu, interest due and payable on the Class A1 lotes and the Class A2 Notes;		
Class A1 Notes Interest	193,059.33	247,061.62
Class A2 Notes Interest	2,429,185.12	2,967,073.56
eventh, to credit the General Reserve Fund Ledger up to the General Reserve Fund Required Amount;	0.00	0.00
righth, (so long as the Class A1 Notes or the Class A2 Notes remain outstanding following such Interest Payment Date), to credit the Class A principal Deficiency Sub-Ledger in an amount sufficient to eliminate any debit thereon (such amounts to be applied in repayment of principal as a vailable Redemption Receipts);		
Class A1 Notes PDL	0.00	0.00
Class A2 Notes PDL	0.00	0.00
inth, (so long as the Class Z Notes remain outstanding following such Interest Payment Date), to credit the Class Z Principal Deficiency Sub- edger in an amount sufficient to eliminate any debit thereon (such amounts to be applied in repayment of principal as Available Redemption Receipts);	0.00	0.00
enth, to provide for amounts due on the relevant Interest Payment Date, to pay, pro rata and pari passu, interest due and payable on the Class CZ lotes;	0.00	0.00
eleventh, to provide for amounts due on the relevant Interest Payment Date, to pay in accordance with the terms of the Swap Agreement to the Swap Provider in respect of any Hedge Subordinated Amounts (to the extent not satisfied by payment to the Swap Provider by the Issuer of any pplicable Replacement Swap Premium or from the Swap Collateral Account Priority of Payments);	0.00	0.00
welfth, on any Interest Payment Date occurring on or after the Optional Redemption Date or the Final Redemption Date an amount equal to the esser of:	0.00	0.00
The second of th	respect of the Swap Agreement (including any termination payment due and payable by the Issuer to the extent it is not satisfied by the payment the Issuer to the Swap Provider of any Replacement Swap Premium or from the Swap Collateral Account Priority of Payments but excluding, if pplicable, any related Hedge Subordinated Amounts);  th, to pay the Issuer an amount equal to £100 to be retained by the Issuer as profit in respect of the business of the Issuer (the "Issuer Profit mount");  kth, to provide for amounts due on the relevant Interest Payment Date, to pay, pro rata and pari passu, interest due and payable on the Class A1 totes and the Class A2 Notes;  Class A1 Notes Interest  Class A2 Notes Interest  Class A2 Notes Interest  Class A3 Notes Interest  Class A1 Notes or the Class A2 Notes remain outstanding following such Interest Payment Date), to credit the Class A incipal Deficiency Sub-Ledger in an amount sufficient to eliminate any debit thereon (such amounts to be applied in repayment of principal as valiable Redemption Receipts);  Class A1 Notes PDL  Class A2 Notes PDL  Older PDL  Class A3 Notes PDL  Older PDL  Older PDD PD PORTION OF The Payment Date, to pay, pro rata and pari passu, interest due and payable on the Class C2 Detection of the Class C2 Principal Deficiency Sub-deger in an amount sufficient to eliminate any debit thereon (such amounts to be applied in repayment of principal as Available Redemption acceipts);  Older PDL  Olde	respect of the Swap Agreement (including any termination payment due and payable by the Issuer to the extent it is not satisfied by the payment rich lessuer to the Swap Provider of any Replacement Swap Premium or from the Swap Collateral Account Priority of Payments but excluding, if splicable, any related Hedge Subordinated Amounts):  th, to pay the Issuer an amount equal to £100 to be retained by the Issuer as profit in respect of the business of the Issuer (the "Issuer Profit nount");  kth, to provide for amounts due on the relevant Interest Payment Date, to pay, pro rata and pari passu, interest due and payable on the Class A1 toses and the Class A2 Notes;  Class A1 Notes Interest  Class A2 Notes Interest  (lass A2 Notes Interest)  (lass A2 Notes Interest)  (long as the Class A1 Notes or the Class A2 Notes remain outstanding following such Interest Payment Date), to credit the Class A incipal Deficiency Sub-Ledger in an amount sufficient to eliminate any debit thereon (such amounts to be applied in repayment of principal as valiable Redemption Receipts);  Class A1 Notes PDL  Class A2 Notes PDL  Class A3 Notes PDL  Class A4 Notes PDL  Class A5 Notes remain outstanding following such Interest Payment Date), to credit the Class Z Principal Deficiency Sub-diger in an amount sufficient to eliminate any debit thereon (such amounts to be applied in repayment of principal as Available Redemption exceipts);  nth, to provide for amounts due on the relevant Interest Payment Date, to pay, pro rata and pari passu, interest due and payable on the Class C2 toes;  very provider in respect of any Hedge Subordinated Amounts (to the extent not satisfied by payment to the Swap Provider by the Issuer of any plicable Replacement Swap Premium or from the Swap Collateral Account Priority of Payments);

U S Bank Global Corporate Trust http://pivot.usbank.com/

Page 28 of 42





Monthly Investor Report

December 2024

	Pre-Enforcement Revenue Priority of Payments		
	(ii) the amount required by the Issuer to pay in full all amounts payable under items (a) to (d) (inclusive) of the Pre-Enforcement Redemption Priority of Payments, less any Available Redemption Receipts (other than item (c) of the definition thereof) otherwise available to the Issuer, to be applied as Available Redemption Receipts;		
(m)	thirteenth, to provide for amounts due on the relevant Interest Payment Date, to pay, pro rata and pari passu, interest due and payable on the Class X Notes;	0.00	0.00
(n)	fourteenth, to provide for amounts due on the relevant Interest Payment Date, to pay, pro rata and pari-passu, principal due and payable on the Class X Notes until the Principal Amount Outstanding on the Class X Notes has been reduced to zero;	0.00	0.00
(0)	fifteenth, on any Interest Payment Date falling within a Determination Period, all remaining amounts to be credited to the Deposit Account to be applied on the next Interest Payment Date as Available Revenue Receipts; and	0.00	0.00
(p)	sixteenth, on any Interest Payment Date prior to (but excluding) the Optional Redemption Date any excess amounts pro rata and pari passu as RC1 Payments to the holders of the RC1 Residual Certificates and thereafter, any excess amounts pro rata and pari passu as RC2 Payments to the holders of the RC2 Residual Certificates.		
	RC1 Payments RC2 Payments	957,031.39 0.00	823,038.42 0.00
	Total paid	5,070,098.67	5,781,776.48

Excess Spread (%) 0.00
ERC Certificates 20,802.34

Page 29 of 42 12/12/2024 18:25





Monthly Investor Report

	Pre-Enforcement Redemption Priority of Payments		
vailab	ole Redemption Receipts	This IPD 2,550,586.94	Last IPD 1,973,497.40
(a)	first, any Principal Addition Amounts to be applied to meet any Senior Expenses Deficit;	0.00	0.00
	second, in or towards repayment, pro rata and pari passu, of principal amounts outstanding on the Class A1 Notes until the Principal Amount Outstanding on the Class A1 Notes has been reduced to zero;	2,550,586.94	1,973,497.40
	third, in or towards repayment, pro rata and pari passu, of principal amounts outstanding on the Class A2 Notes until the Principal Amount Outstanding on the Class A2 Notes has been reduced to zero;	0.00	0.00
	fourth, in or towards repayment, pro rata and pari passu, of principal amounts outstanding on the Class Z Notes until the Principal Amount Outstanding on the Class Z Notes has been reduced to zero;	0.00	0.00
(e)	fifth, any excess amounts as Available Revenue Receipts.	0.00	0.00
	Total paid	2.550.586.94	1,973,497.40





Monthly Investor Report

December 2024

	Swap Collateral Account Priority of Payments		
		This IPD	Last IPD
Amou	ints and securities standing to the credit of each Swap Collateral Account	0.00	0.00
(a)	to pay an amount equal to any Swap Tax Credits received by the Issuer to the relevant Swap Provider;	0.00	0.00
(b)	prior to the designation of an Early Termination Date (as defined in the Swap Agreement, the Early Termination Date) in respect of the Swap Agreement, solely in or towards payment or discharge of any Return Amounts (as defined in the Swap Credit Support Annex), Interest Amounts and Distributions (as defined in the Swap Credit Support Annex), on any day, directly to the Swap Provider;	0.00	0.00
(c)	following the designation of an Early Termination Date in respect of the Swap Agreement where (A) such Early Termination Date has been designated following a Swap Provider Default or Swap Provider Downgrade Event and (B) the Issuer enters into a Replacement Swap Agreement in respect of the Swap Agreement on or around the Early Termination Date of the Swap Agreement, on the later of the day on which such Replacement Swap Agreement is entered into, the day on which a termination payment (if any) payable to the Issuer has been received and the day on which a Replacement Swap Premium (if any) payable to the Issuer has been received, in the following order of priority:		
	(i) first, in or towards payment of a Replacement Swap Premium (if any) payable by the Issuer to a replacement swap provider in order to enter into a Replacement Swap Agreement with the Issuer with respect to the Swap Agreement being terminated;	0.00	0.00
	(ii) second, in or towards payment of any termination payment due to the outgoing Swap Provider; and	0.00	0.00
	(iii) third, the surplus (if any) on such day to be transferred to the Deposit Account to be applied as Available Revenue Receipts;	0.00	0.00
(d)	following the designation of an Early Termination Date in respect of the Swap Agreement where: (A) such Early Termination Date has been designated otherwise than as a result of one of the events specified at item (c)(A) above, and (B) the Issuer enters into a Replacement Swap Agreement in respect of the Swap Agreement on or around the Early Termination Date of the Swap Agreement, on the later of the day on which such Replacement Swap Agreement is entered into, the day on which a termination payment (if any) payable to the Issuer has been received and the day on which a Replacement Swap Premium (if any) payable to the Issuer has been received, in the following order of priority:		
	(i) first, in or towards payment of any termination payment due to the outgoing Swap Provider;	0.00	0.00
	(ii) second, in or towards payment of a Replacement Swap Premium (if any) payable by the Issuer to a replacement swap provider in order to enter into a Replacement Swap Agreement with the Issuer with respect to the Swap Agreement being terminated; and	0.00	0.00
	(iii) third, any surplus on such day to be transferred to the Deposit Account to be applied as Available Revenue Receipts;	0.00	0.00
(e)	following the designation of an Early Termination Date in respect of the Swap Agreement for any reason where the Issuer does not enter into a Replacement Swap Agreement in respect of the Swap Agreement on or around the Early Termination Date of the Swap Agreement and, on the date on which the relevant payment is due, in or towards payment of any termination payment due to the outgoing Swap Provider; and	0.00	0.00
(f)	following payments of amounts due pursuant to item (e) above, if amounts remain standing to the credit of a Swap Collateral Account, such amounts may be applied only in accordance with the following provisions:		

U S Bank Global Corporate Trust http://pivot.usbank.com/

Page 31 of 42 12/12/2024 18:25





Monthly Investor Report

		2000111201 2021
Swap Collateral Account Priority of Payments		
(i) first, in or towards payment of a Replacement Swap Premium (if any) payable by the Issuer to a replacement swap provider in order to enter into a Replacement Swap Agreement with the Issuer with respect to the Swap Agreement; and	0.00	0.00
(ii) second, any surplus remaining after payment of such Replacement Swap Premium to be transferred to the Deposit Account to be applied as Available Revenue Receipts, provided that for so long as the Issuer does not enter into a Replacement Swap Agreement with respect to the Swap Agreement, on each Swap Payment Date, the Issuer (or the Cash Manager on its behalf) will be permitted to withdraw an amount from the Swap Collateral Account (which shall be debited to the Swap Collateral Ledger), equal to the excess of the Swap Provider Swap Amount over the Issuer Swap Amount which would have been paid by the Swap Provider to the Issuer on such Swap Payment Date but for the designation of an Early Termination Date under the Swap Agreement, such surplus to be transferred to the Deposit Account to be applied as Available Revenue Receipts; and provided further that for so long as the Issuer does not enter into a Replacement Swap Agreement with respect to the Swap Agreement on or prior to the earlier of: (A) the Calculation Date immediately before the Interest Payment Date on which the Principal Amount Outstanding of all Collateralised Notes would be reduced to zero (taking into account any Swap Collateral Account Surplus to be applied as Available Revenue Receipts on such Interest Payment Date): or (B) the day on which an Enforcement Notice is given pursuant to Total paid	0.00	0.00





Monthly Investor Report

December 2024

ailable Funds	This IPD 0.00	Last IPD 0.00
a) first, in or towards satisfaction, pro rata and pari passu, according to the respective amounts thereof of:		
(i) any fees, costs, charges, Liabilities, expenses and all other amounts then due and payable to the Note Trustee, Receiver and any Appointee under the provisions of the Trust Deed and the other Transaction Documents, together with (if payable) VAT thereon as provided therein; and	0.00	0.00
(ii) any fees, costs, charges, Liabilities, expenses and all other amounts then due and payable to the Security Trustee, Receiver and any Appointee under the provisions of the Deed of Charge and the other Transaction Documents, together with (if payable) VAT thereon as provided therein;	0.00	0.00
o) second, in or towards satisfaction, pro rata and pari passu, according to the respective amounts thereof of:		
(i) any remuneration then due and payable to the Agent Bank, the Registrar and the Paying Agents and any costs, charges, Liabilities and expenses then due and payable to them under the provisions of the Agency Agreement, together with (if payable) VAT thereon as provided therein;		
Agent Bank	0.00	0.00
Registrar	0.00	0.00
Paying Agent	0.00	0.00
(ii) any amounts then due and payable to the Cash Manager and any fees, costs, charges, Liabilities and expenses then due under the provisions of the Cash Management Agreement, together with VAT (if payable) thereon as provided therein;	0.00	0.00
(iii) any amounts then due and payable to the Servicer and any fees (including the Servicer Fee), costs, charges, Liabilities and expenses then due under the provisions of the Servicing Agreement, together with VAT (if payable) as provided therein;	0.00	0.00
(iv) any amounts then due and payable to the Back-Up Servicer Facilitator and any fees, costs, charges, Liabilities and expenses then due under the provisions of the Servicing Agreement, together with (if payable) VAT thereon as provided therein;	0.00	0.00
<ul><li>(v) any amounts then due and payable to the Corporate Services Provider and any fees, costs, charges, Liabilities and expenses then due and payable to the Corporate Services Provider under the provisions of the Corporate Services Agreement together with (if payable) VAT thereon as provided therein;</li></ul>	0.00	0.00
(vi) any amounts then due and payable to the Issuer Account Bank and any fees, costs, charges, Liabilities and expenses then due and payable to the Issuer Account Bank under the provisions of the Bank Account Agreement, together with (if payable) VAT thereon as provided therein; and	0.00	0.00
(vii) if applicable, the fees, costs, liabilities and expenses of the securitisation repository or any other third-party website provider;	0.00	0.00

Page 33 of 42 12/12/2024 18:25





Monthly Investor Report

	Post-Enforcement Priority of Payments		
(c)	third, to pay in or towards satisfaction of any amounts due to the Swap Provider in respect of the Swap Agreement (including any termination payment due and payable by the Issuer to the extent it is not satisfied by any payments by the Issuer to the Swap Provider under the Swap Collateral Account Priority of Payments but excluding, if applicable, any related Hedge Subordinated Amounts);	0.00	0.00
(d)	fourth, to pay, pro rata and pari passu, according to the respective outstanding amounts thereof interest and principal due and payable on the Class A1 Notes and the Class A2 Notes until the Principal Amount Outstanding on the Class A1 Notes and the Class A2 Notes has been reduced to zero;		
	Class A1 Notes Interest	0.00	0.00
	Class A2 Notes Interest	0.00	0.00
	Class A1 Notes Principal	0.00	0.00
	Class A2 Notes Principal	0.00	0.00
(e)	fifth, to pay, pro rata and pari passu, according to the respective outstanding amounts thereof, interest and principal due and payable on the Class Z Notes until the Principal Amount Outstanding on the Class Z Notes has been reduced to zero;		
	Class Z Notes Interest	0.00	0.00
	Class Z Notes Principal	0.00	0.00
(f)	sixth, to pay in accordance with the terms of the Swap Agreement to the Swap Provider in respect of any Hedge Subordinated Amounts (to the extent not satisfied by payment to the Swap Provider by the Issuer of any applicable amount under the Swap Collateral Account Priority of Payments);	0.00	0.00
(g)	seventh, to pay, pro rata and pari passu, according to the respective outstanding amounts thereof, interest and principal due and payable on the Class X Notes until the Principal Amount Outstanding on the Class X Notes has been reduced to zero;		
	Class X Notes Interest	0.00	0.00
	Class X Notes Principal	0.00	0.00
(h)	eighth, to pay the Issuer Profit Amount; and	0.00	0.00
(i)	nineth, on any Interest Payment Date prior to (but excluding) the Optional Redemption Date to pay any excess amounts, pro rata and pari passu as RC1 Payments to the holders of the RC1 Residual Certificates and thereafter to pay any excess amounts, pro rata and pari passu, on such Interest Payment Date, as RC2 Payments to the holders of the RC2 Residual Certificates.		
	RC1 Payments	0.00	0.00
	RC2 Payments	0.00	0.00
	Total paid	0.00	0.00





Monthly Investor Report

December 2024

### Portfolio Analysis

Current Balance	Current Balance	Current Balance (%)	Number of Accounts	Number of Accounts (%)
0 <=x< 50,000	231,721.77	0.03%	8	0.26%
50,000 <=x< 100,000	40,278,684.89	5.40%	514	16.98%
100,000 <=x< 150,000	69,514,655.41	9.32%	558	18.43%
150,000 <=x< 200,000	76,953,465.42	10.31%	440	14.54%
200,000 <=x< 250,000	85,756,967.87	11.49%	382	12.62%
250,000 <=x< 300,000	81,235,191.50	10.89%	296	9.78%
300,000 <=x< 350,000	84,315,711.26	11.30%	261	8.62%
350,000 <=x< 400,000	63,947,683.98	8.57%	172	5.68%
400,000 <=x< 450,000	40,833,523.11	5.47%	96	3.17%
450,000 <=x< 500,000	37,922,652.66	5.08%	80	2.64%
500,000 <=x< 550,000	16,681,658.40	2.24%	32	1.06%
550,000 <=x< 600,000	23,715,990.56	3.18%	41	1.35%
600,000 <=x< 650,000	16,277,396.18	2.18%	26	0.86%
650,000 <=x	108,501,351.79	14.54%	121	4.00%
Total	746,166,654.80	100.00%	3,027	100.00%

Original Balance	Current Balance	Current Balance (%)	Number of Accounts	Number of Accounts (%)
0 <=x< 50,000	0.00	0.00%	0	0.00%
50,000 <=x< 100,000	38,954,881.52	5.22%	505	16.68%
100,000 <=x< 150,000	68,397,342.00	9.17%	554	18.30%
150,000 <=x< 200,000	78,751,614.77	10.55%	456	15.06%
200,000 <=x< 250,000	85,555,469.02	11.47%	382	12.62%
250,000 <=x< 300,000	78,761,875.42	10.56%	288	9.51%
300,000 <=x< 350,000	86,036,583.23	11.53%	268	8.85%
350,000 <=x< 400,000	64,422,138.94	8.63%	174	5.75%
400,000 <=x< 450,000	41,331,924.79	5.54%	98	3.24%
450,000 <=x< 500,000	37,316,383.55	5.00%	79	2.61%
500,000 <=x< 550,000	18,143,703.03	2.43%	35	1.16%
550,000 <=x< 600,000	21,971,674.89	2.94%	38	1.26%
600,000 <=x< 650,000	16,748,893.52	2.24%	27	0.89%
650,000 <=x	109,774,170.12	14.71%	123	4.06%
Total	746,166,654.80	100.00%	3,027	100.00%

Page 35 of 42





Monthly Investor Report

December 2024

Original LTV	Current Balance	Current Balance (%)	Number of Accounts	Number of Accounts (%)
0% <=x< 70%	96,430,016.77	12.92%	338	11.17%
70% <=x< 75%	86,532,789.02	11.60%	253	8.36%
75% <=x< 80%	511,301,674.23	68.52%	2,227	73.57%
80% <=x< 85%	46,293,976.81	6.20%	181	5.98%
85% <=x< 90%	5,608,197.97	0.75%	28	0.93%
90% <=x< 95%	0.00	0.00%	0	0.00%
95% <=x	0.00	0.00%	0	0.00%
No Data	0.00	0.00%	0	0.00%
Total	746,166,654.80	100.00%	3,027	100.00%

Current LTV	Current Balance	Current Balance (%)	Number of Accounts	Number of Accounts (%)
0% <=x< 70%	250,021,911.18	33.51%	1,069	35.32%
70% <=x< 75%	296,562,698.61	39.74%	1,217	40.20%
75% <=x< 80%	180,093,040.76	24.14%	663	21.90%
80% <=x< 85%	16,957,960.98	2.27%	68	2.25%
85% <=x< 90%	2,531,043.27	0.34%	10	0.33%
90% <=x< 95%	0.00	0.00%	0	0.00%
95% <=x	0.00	0.00%	0	0.00%
No Data	0.00	0.00%	0	0.00%
Total	746,166,654.80	100.00%	3,027	100.00%

Origination Year	Current Balance	Current Balance (%)	Number of Accounts	Number of Accounts (%)
2017	8,898,057.30	1.19%	36	1.19%
2018	17,532,921.11	2.35%	86	2.84%
2019	26,547,006.34	3.56%	146	4.82%
2020	15,354,100.48	2.06%	68	2.25%
2021	452,038,642.58	60.58%	1,828	60.39%
2022	225,795,926.99	30.26%	863	28.51%
Total	746,166,654.80	100.00%	3,027	100.00%





Monthly Investor Report

December 2024

Original Term (years)	Current Balance	Current Balance (%)	Number of Accounts	Number of Accounts (%)
0 <=x< 15	54,388,850.78	7.29%	220	7.27%
15 <=x< 17	31,400,624.39	4.21%	132	4.36%
17 <=x< 19	22,795,950.14	3.06%	77	2.54%
19 <=x< 21	104,453,989.54	14.00%	422	13.94%
21 <=x< 23	16,730,009.18	2.24%	60	1.98%
23 <=x< 25	28,274,638.78	3.79%	96	3.17%
25 <=x< 27	374,164,503.47	50.14%	1,531	50.58%
27 <=x< 29	5,906,262.65	0.79%	22	0.73%
29 <=x	108,051,825.87	14.48%	467	15.43%
Total	746,166,654.80	100.00%	3,027	100.00%

Remaining Term (years)	Current Balance	Current Balance (%)	Number of Accounts	Number of Accounts (%)
0 <=x< 5	7,788,095.07	1.04%	38	1.26%
5 <=x< 8	26,347,910.19	3.53%	95	3.14%
8 <=x< 11	21,105,629.91	2.83%	98	3.24%
11 <=x< 14	41,709,540.32	5.59%	168	5.55%
14 <=x< 17	81,777,037.48	10.96%	320	10.57%
17 <=x< 20	80,091,666.85	10.73%	325	10.74%
20 <=x< 23	372,419,130.26	49.91%	1,491	49.26%
23 <=x< 26	10,190,805.41	1.37%	44	1.45%
26 <=x	104,736,839.31	14.04%	448	14.80%
Total	746,166,654.80	100.00%	3,027	100.00%

Repayment Type	Current Balance	Current Balance (%)	Number of Accounts	Number of Accounts (%)
Repayment	31,542,409.48	4.23%	209	6.90%
Interest Only	714,624,245.32	95.77%	2,818	93.10%
Part & Part	0.00	0.00%	0	0.00%
Total	746,166,654.80	100.00%	3,027	100.00%





Monthly Investor Report

December 2024

Current Interest	Current Balance	Current Balance (%)	Number of Accounts	Number of Accounts (%)
0.00% <=x< 2.50%	227,650.61	0.03%	2	0.07%
2.50% <=x< 3.00%	0.00	0.00%	0	0.00%
3.00% <=x< 3.25%	51,464,866.22	6.90%	167	5.52%
3.25% <=x< 3.50%	135,790,588.48	18.20%	444	14.67%
3.50% <=x< 3.75%	334,919,357.64	44.89%	1,438	47.51%
3.75% <=x< 4.00%	177,215,600.30	23.75%	766	25.31%
4.00% <=x< 4.25%	10,469,468.47	1.40%	37	1.22%
4.25% <=x< 4.50%	20,824,780.01	2.79%	79	2.61%
4.50% <=x< 4.75%	1,315,515.22	0.18%	3	0.10%
4.75% <=x< 5.00%	1,654,876.75	0.22%	10	0.33%
5.00% <=x	12,283,951.10	1.65%	81	2.68%
Total	746,166,654.80	100.00%	3,027	100.00%

Current Margin	Current Balance	Current Balance (%)	Number of Accounts	Number of Accounts (%)
0.00% <=x< 2.50%	10,276,905.90	1.38%	68	2.25%
2.50% <=x< 3.00%	0.00	0.00%	0	0.00%
3.00% <=x< 3.25%	51,464,866.22	6.90%	167	5.52%
3.25% <=x< 3.50%	135,790,588.48	18.20%	444	14.67%
3.50% <=x< 3.75%	334,919,357.64	44.89%	1,438	47.51%
3.75% <=x< 4.00%	177,215,600.30	23.75%	766	25.31%
4.00% <=x< 4.25%	10,469,468.47	1.40%	37	1.22%
4.25% <=x< 4.50%	20,824,780.01	2.79%	79	2.61%
4.50% <=x< 4.75%	1,315,515.22	0.18%	3	0.10%
4.75% <=x< 5.00%	1,654,876.75	0.22%	10	0.33%
5.00% <=x	2,234,695.81	0.30%	15	0.50%
Total	746,166,654.80	100.00%	3,027	100.00%





Monthly Investor Report

Portfo	lio A	nal	veis

Interest Rate Type	Current Balance	Current Balance (%)	Number of Accounts	Number of Accounts (%)
SVR	10,049,255.29	1.35%	66	2.18%
Fixed	736,117,399.51	98.65%	2,961	97.82%
Total	746,166,654.80	100.00%	3,027	100.00%

Arrears Multiple	Current Balance	Current Balance (%)	Number of Accounts	Number of Accounts (%)
x <=0	711,977,008.89	95.42%	2,909	96.10%
0 <x< 1<="" td=""><td>3,292,949.55</td><td>0.44%</td><td>12</td><td>0.40%</td></x<>	3,292,949.55	0.44%	12	0.40%
1 <=x< 2	15,138,538.52	2.03%	49	1.62%
2 <=x<3	5,414,290.85	0.73%	16	0.53%
3 <=x	10,343,866.99	1.39%	41	1.35%
Total	746,166,654.80	100.00%	3,027	100.00%

Self-Certified Product	Current Balance	Current Balance (%)	Number of Accounts	Number of Accounts (%)
Yes	0.00	0.00%	0	0.00%
No	746,166,654.80	100.00%	3,027	100.00%
No Data	0.00	0.00%	0	0.00%
Total	746,166,654.80	100.00%	3,027	100.00%

Valuation Type	Current Balance	Current Balance (%)	Number of Accounts	Number of Accounts (%)
Full, Internal and External	746,166,654.80	100.00%	3,027	100.00%
Desktop	0.00	0.00%	0	0.00%
Total	746,166,654.80	100.00%	3,027	100.00%





Monthly Investor Report

December 2024

Region	Current Balance	Current Balance (%)	Number of Accounts	Number of Accounts (%)
East	63,406,788.55	8.50%	283	9.35%
East Midlands	33,968,629.25	4.55%	195	6.44%
London	317,917,130.94	42.61%	805	26.59%
North East	12,201,191.45	1.64%	105	3.47%
North West	63,769,127.85	8.55%	454	15.00%
Scotland	0.00	0.00%	0	0.00%
South East	113,197,793.70	15.17%	412	13.61%
South West	48,559,920.69	6.51%	195	6.44%
Wales	19,326,585.19	2.59%	120	3.96%
West Midlands	49,935,052.42	6.69%	286	9.45%
Yorkshire and the Humber	23,884,434.76	3.20%	172	5.68%
Total	746,166,654.80	100.00%	3,027	100.00%

Seasoning (years)	Current Balance	Current Balance (%)	Number of Accounts	Number of Accounts (%)
0 <=x< 1	0.00	0.00%	0	0.00%
1 <=x< 2	0.00	0.00%	0	0.00%
2 <=x< 3	284,996,232.23	38.19%	1,093	36.11%
4 <=x	461,170,422.57	61.81%	1,934	63.89%
Total	746,166,654.80	100.00%	3,027	100.00%

Employment Type	Current Balance	Current Balance (%)	Number of Accounts	Number of Accounts (%)
Self Employed	194,229,168.14	26.03%	700	23.13%
Employed	101,737,022.72	13.63%	404	13.35%
Other	450,200,463.94	60.34%	1,923	63.53%
Total	746,166,654.80	100.00%	3,027	100.00%





Monthly Investor Report

December 2024

First-time Buyer	Current Balance	Current Balance (%)	Number of Accounts	Number of Accounts (%)
Yes	0.00	0.00%	0	0.00%
No	0.00	0.00%	0	0.00%
No Data	746,166,654.80	100.00%	3,027	100.00%
Total	746,166,654.80	100.00%	3,027	100.00%

Date	30/11/2024	Weighted Average Seasoning (yrs)	3.32
Current Balance	746,166,654.80	Weighted Average Remaining Maturity (yrs)	20.27
Number of Accounts	3,027	Buy To Let	746,166,654.80
Average Loan Balance	246,503.69	Interest Only	714,624,245.32
Maximum Loan Balance	1,485,983.57	Weighted Average Original LTV	74.08%
Weighted Average Interest Rate	3.75%	Weighted Average Current LTV	70.68%
Weighted Average Mortgage Margin	3.61%		





#### DISCLAIMER

U.S. Bank Global Corporate Trust Limited is a limited company registered in England and Wales having the registration number 05521133 and a registered address of 125 Old Broad Street, Fifth Floor, London, EC2N 1AR. U.S. Bank Global Corporate Trust Limited, Dublin Branch is registered in Ireland with the Companies Registration Office under Reg. No. 909340 with its registered office at Block F1, Cherrywood Business Park, Cherrywood, Dublin 18, Ireland D18 W2X7. U.S. Bank Global Corporate Trust Limited is a Trust Corporation and not a banking institution and is not authorised to carry on banking business in the United Kingdom, Ireland or any other jurisdiction.

Page 42 of 42 12/12/2024 18:25